

FCC Auction Bidding System User Guide

AUCTION 101 — 28 GHz

Last updated: November 2, 2018

DISCLAIMER

The Federal Communications Commission (the "Commission") will make available a web-based auction bidding system for bidding purposes.

The Commission makes no warranty whatsoever with respect to the auction bidding system. In no event shall the Commission, or any of its officers, employees or agents, be liable for any damages whatsoever (including, but not limited to, loss of business profits, business interruption, loss of business information, or any other loss) arising out of, or relating to the existence, furnishing, functioning or use of the auction bidding system that is accessible to bidders in connection with this auction. Moreover, no obligation or liability will arise out of the Commission's technical, programming or other advice or service provided in connection with the auction bidding system.

The examples that appear in this document are based on fictitious data and do not represent the actual data for this auction. Additionally, they do not reflect any predictions or assumptions about the actual bidding in the auction, the number of rounds, or the outcome of the auction. Any similarity to actual company names, PINs, FCC Registration Numbers (FRNs), or other personal information is coincidental.

COPYRIGHT NOTICE



Copyright © 2005–2018 by Power Auctions LLC. The software service makes use of proprietary technology protected by US Patent Numbers 7,062,461; 7,165,046; 7,343,342; 7,467,111; 7,870,050; 7,899,734; 7,966,247; 8,447,662; and 8,762,222. Permission is granted to duplicate and use this User Guide solely for purposes of participation in the Commission's Auction. All other rights are reserved.

Contents

1. I	ntroc	duction	1
1.	1. (Conventions	1
1.	2. (Guide Structure	1
2. 9	Syste	m Requirements and Access	3
2.	1. M	Vinimum System Requirements	3
2.	2. L	_ogging In	1
	2.2.1	L. First Time Login Procedures	5
	2.2.2	2. Standard Login Procedure	7
2.	3. <i>A</i>	Additional Information	3
	2.3.1	L. RSA SecurID [®] Token Information	3
	2.3	3.1.1. Number of RSA Tokens Issued and Extra RSA Tokens	3
	2.3	3.1.2. Replacing Lost or Damaged RSA Tokens	9
	2.3	3.1.3. Change of User (Authorized Bidder)	Э
	2.3	3.1.4. Forgotten PIN	9
	2.3.2	2. Multiple Users for the Same Bidder	9
	2.3.3	3. Automatic Logout	9
	2.3.4	 Lock Screen and Log Out)
	2.3.5	5. Login Errors10)
	2.3.6	5. Browser Navigation10)
	2.3.7	7. Bidding via the Auction Bidder Line10)
3. 9	Syste	m Navigation and Overview1	L
3.	1. M	Navigation Bar and Features Common to All Screens1	1
3.	2. 5	Summary of ABS Screens12	2
4. /	Auctio	on Info1	3
5. /	Auctio	on Schedule14	4
6. /	Anno	uncements and Conversations1	5
6.	1. <i>A</i>	Announcements from the FCC	7
6.	2. (Conversations with the FCC18	3
7. I	Biddir	ng Functions22	L
7.	1. E	Basic Layout and Functionality of the Place Bids Screen2	1
7.	2. 5	Selecting Bids	5

7	.3.	Submitting Bids	27
7	.4.	Watchlist	29
	7.4	.1. Create Watchlist	30
	7.4	.2. Add Licenses to an Existing Watchlist	31
	7.4	.3. Create Watchlist by File Upload	32
	7	7.4.3.1. File Structure — Sample Watchlist Upload File	33
	7.4	.4. Viewing and Editing Watchlists	33
	7.4	.5. Filtering by Watchlist	34
7	.5.	Upload Bids	34
	7.5	.1. File Structure — Upload File	36
	7.5	.3. File Structure — My Bids Template File	38
7	.6.	Revising Bids and Removing Bids	39
7	.7.	Withdraw Bids	40
7	.8.	Waivers	41
	7.8	.1. Proactive Waiver	42
7	.9.	Reduce Eligibility	44
•	Acti	vity and Eligibility	47
8.	Acti	אונץ מוום בוופוסווונץ	47
		nd Summary	
9.			48
9. 9	Rou	nd Summary	48 48
9. 9	Rou .1. .2.	nd Summary	48 48 48
9. 9 9	Rou .1. .2. 9.2	nd Summary My Actions Confirmation	48 48 48 49
9 . 9 9 10 .	Rou .1. .2. 9.2 Post	nd Summary My Actions Confirmation .1. Capped Discounts on Round Summary	48 48 48 49 51
9. 9 9 10. 1	Rou .1. .2. 9.2 Post 0.1.	nd Summary My Actions Confirmation .1. Capped Discounts on Round Summary ted Results	48 48 48 49 51
9. 9 10. 1	Rou .1. .2. 9.2 Post 0.1. 0.2.	nd Summary	48 48 49 51 51
9. 9 9 10. 1 1	Rou .1. .2. 9.2 Post 0.1. 0.2. 0.3.	nd Summary	48 48 49 51 52 52
 9 9 10. 1 11. 	Rou .1. .2. 9.2 Post 0.1. 0.2. 0.3. Dow	nd Summary	48 48 49 51 52 52 52 54
 9 9 10. 1 11. 	Rou .1. .2. 9.2 Post 0.1. 0.2. 0.3. Dow 1.1.	nd Summary My Actions Confirmation .1. Capped Discounts on Round Summary ted Results My Bid Result Capped Discounts on Posted Results Last Posted Round	48 48 49 51 52 52 56
 9 9 10. 1 11. 	Rou .1. .2. 9.2 Post 0.1. 0.2. 0.3. Dow 1.1. 11.	nd Summary	48 48 49 51 52 52 56 56
 9 9 10. 1 11. 	Rou .1. .2. 9.2 Post 0.1. 0.2. 0.3. Dow 1.1. 11.	nd Summary My Actions Confirmation .1. Capped Discounts on Round Summary ted Results My Bid Result Capped Discounts on Posted Results Last Posted Round mloads My Bids/Status Tab 1.1.My Bids	48 48 49 51 52 52 56 58
 9 9 10. 1 11. 	Rou .1. .2. 9.2 Post 0.1. 0.2. 0.3. Dow 1.1. 11. 11.	nd Summary My Actions Confirmation My Bid Result Capped Discounts on Round Summary ted Results My Bid Result Last Posted Round vnloads My Bids/Status Tab 1.1.My Bids 	48 48 49 51 52 52 56 56 58 59
 9 9 10. 1 11. 	Rou .1. .2. 9.2 Post 0.1. 0.2. 0.3. Dow 1.1. 11. 11. 11.	nd Summary	48 48 49 51 52 52 56 56 58 59 59

11.1.7.My Bidder Status	69
11.1.8.My Actions	74
11.2. Current Prices Tab	75
11.2.1.Current Minimum Acceptable Bids	75
11.2.2.My Bids Upload (with current prices)	77
11.3. All Posted Bids/Status Tab	77
11.3.1.All New Bids	77
11.3.2.All Withdrawn Bids	78
11.3.3.All Provisionally Winning Bids	78
11.3.4.All Item Status	78
11.4. Other Tab	79
11.4.1.Auction Summary	79
11.4.2.Round Summary	80
11.4.3.Items Info	83
11.4.4.Pricing Formulas	84
11.4.5.My Bidder Items	85
12. Final Results	86
12.1. Posted Results	86
Appendix 1: System Troubleshooting	89
Situation 1: Page cannot be displayed error message on first access	
Situation 2: Cookies must be enabled error message	91
Situation 3: JavaScript must be enabled error message	94
Situation 4: Page cannot be displayed error message when navigating to new screen	95
Situation 5: Page has expired error message when back button is clicked	96
Situation 6: Security settings do not allow you to download error message	96
Situation 7: Computer or web browser crashes	97
Situation 8: Certificate error message	97
Appendix 2: Data Type Definitions	100
Valid Data Types Used in This Document	
Restricting Values for a Data Type	101
Examples for Valid Data Types:	

Revision History

Date	Section	Comments
Nov. 2, 2018	7.5	Clarified the treatment of multiple bid upload files during a round
	7.5.1 7.5.2	Updated description and notes for the field bid_type, including to clarify that bid_type = stay is not required in a bid upload file
	9	Clarified the difference between the My Actions screen and the Confirmation screen
	11	Noted that the first row of each download file is a header containing the field names
	11	Clarified that multiple examples are provided for some fields
	11.1.6	Added the field item_closed to the My Item Status file
	11.1.7	Added the field total_pwb_amount_discount_uncapped to the My Bidder Status file
	11.4.5	Added the specification of the My Bidder Items file
	various	Updated the usage of "item" and "license" throughout the document
	various	Updated the usage of "eligible" and "qualified" to clarify references to the licenses a bidder selected on its 175 (as opposed to licenses for which the bidder still has enough bidding eligibility)
	various	Updated the string data type notations for the item, market, and block fields to reflect the actual length of those strings in Auction 101
	various	Updated various notations for the string data type for consistency
	various	Minor formatting changes

1. Introduction

This guide describes the features of the web-based FCC auction bidding system (ABS) that will be used to bid in Auction 101.

A simultaneous multiple-round ascending (SMRA) auction is conducted in a series of timed bidding rounds. During a bidding round, users are able to place bids for items (licenses). Each bid will specify either the minimum acceptable bid (MAB) or one of eight additional bid amounts. Bids can be submitted on the Place Bids screen or by uploading a bid file.

After a round closes, ABS processes the bids and posts the results. Users will get information about the status of the auction, including the total provisionally winning bid amount for the auction and number of new bids for the round. For each license, bidders can see the provisionally winning bid amount and whether they are the provisionally winning bidder. The MAB amount for each license for the next round is available on the Place Bids screen and in downloads.

1.1. Conventions

In this guide screen names are Capitalized, links in the system are <u>underlined</u>, and the following text represents a **Button**.

Text boxes are used to indicate points where particular care is needed:

Scare needed with this feature!

In this guide, the term "bidder" refers to an applicant that has been identified by the FCC as qualified to bid in the auction based on review of its FCC Form 175 application. The terms "user," "you," and "authorized bidder" refer interchangeably to an individual authorized bidder identified on a qualified bidder's Form 175 as an individual authorized to access ABS and to submit bids on behalf of the qualified bidder.

"Item" is a generic term for what is being auctioned. In Auction 101, the items are licenses. The screen shot examples in this user guide use the word "item," but in most instances in Auction 101 the screens will display the word "license" instead.

"Null" means a field is blank and has no value.

1.2. Guide Structure

After this introduction, the guide is set out as follows:

• Section 2, System Requirements and Access, describes the system requirements for accessing the system and how to log in

- Section 3, System Navigation and Overview, explains how to navigate the system and provides a summary of the screens available to bidders.
- Section 4, Auction Info, describes basic information about the licenses available during the auction.
- Section 5, Auction Schedule, describes how to view the auction schedule.
- Section 6, Announcements and Conversations, describes how to view the announcements that have been released for this auction and how a bidder can send messages to the FCC.
- Section 7, Bidding Functions, describes how to place and remove bids, create watchlists, upload bids, withdraw bids and place a proactive waiver.
- Section 8, Activity and Eligibility, describes how to verify bids submitted, activity, eligibility and commitment in a round.
- Section 9, Round Summary, describes how to access summaries of bidding actions taken during a round.
- Section 10, Posted Results, describes how to access the results at the conclusion of each bidding round.
- Section 11, Downloads, describes the structure and format of the upload and download files.
- Section 12, Final Results, describes how to view auction results after the auction has concluded.

There are two appendices:

- Appendix 1, System Troubleshooting, provides troubleshooting tips for a number of different scenarios.
- Appendix 2, Data Type Definitions, provides an interpretation of data types defined in this document.

2. System Requirements and Access

This section explains the system requirements for accessing ABS, how to log in, and other matters related to access.

2.1. Minimum System Requirements

At the minimum, the following is required to access ABS:

- Microsoft[®] Windows[®] 7, Windows[®] 8.1, or Windows[®] 10, or Apple[®] Mac[®] OS X[®] 10.13
- A recent version of Google Chrome[™] (preferred), Microsoft Edge, or Microsoft[®] Internet Explorer[®] 11 (the browser must be configured to accept cookies and JavaScript) with a minimum of TLS 1.2¹ security²
- Access to the internet
- 1366 x 768 screen resolution³

Smartphones and tablets are not supported. ABS may run on different computer configurations, including browsers not listed above. It is the responsibility of the user to test any alternative configurations with ABS in advance of the auction—for example during the mock auction—and to ensure that they have access to one of the supported browsers should they experience problems. Any user attempting to access ABS with a computer configuration or device that does not meet the requirements listed above is solely responsible for any resulting failure to access ABS, failure to do so in a timely manner, or failure of the bidding system to process the user's attempted bidding or other accions (even if it appears that such actions were completed properly).

Users are discouraged from using web browsers containing third-party toolbars or other extensions. Third-party browser extensions potentially may cause problems for users of interactive websites, including ABS, and may make users' computers more vulnerable to hacker attacks. If in doubt, you should consult your internal information technology departments in order to disable third-party browser extensions or, if necessary, obtain a clean installation of a supported web browser.

¹ These are the default settings for most modern browsers. Appendix 1 explains how to check the settings and/or reset them, in case this is necessary.

² Google Chrome is referred to elsewhere in this document as "Chrome." Google and the Google logo are registered trademarks of Google Inc. Microsoft Edge is referred to elsewhere in this document as "Edge." It is available with Windows 10. Microsoft Internet Explorer 11 is referred to elsewhere in this document as "Internet Explorer."

³ Other screen sizes will work, but a minimum of 1366x768 is required to fit all of the information on a single screen without horizontal scrolling. If all of the information from ABS cannot fit on your display, you can either zoom out using your internet browser or scroll right and left using the scroll bars. To adjust the zoom, hold down the control ("ctrl") key and use the "+" and "-" keys to zoom in and out.

To maximize protection against potential security vulnerabilities, users are advised to ensure the latest service pack (if applicable), security patches for their operating system (including Edge or Internet Explorer), and the most recent version of Google Chrome (where relevant), have been installed.

2.2. Logging In

Once ABS becomes available you can log in using the URL provided only to qualified bidders in the registration materials. When available, the link to the Login screen, as shown in Figure 1, will be visible. When the Login screen is not available, there will be a message on the screen and the link to access the Login screen will not be visible.

Figure 1: ABS homepage



Click on the <u>Click here for the login screen</u> link in order to get to the Login screen shown in Figure 6 on page 8.

This guide provides two sets of login instructions: Section 2.2.1, initial login, where an authorized bidder creates a personal identification number ("PIN") and logs in for the first time; and Section 2.2.2, the standard login used after the PIN is created.

Each authorized bidder listed on the bidder's FCC Form 175 will have a unique username (user ID) provided by the Commission, which will be associated with a specific RSA SecurID[®] token (RSA token) assigned to the authorized bidder for the auction. All authorized bidders for a qualified bidder will use the same password, which is the password associated with the FRN (FCC Registration Number) used on

the bidder's FCC Form 175⁴. The RSA tokens are specific to an authorized bidder, and each authorized bidder will need to set a private PIN for his or her token.

The RSA token generates a time-sensitive 6-digit tokencode that changes every 60 seconds. This tokencode is required as part of the login process along with the authorized bidder's username and password. RSA tokens will be sent by overnight delivery to the contact person identified in the FCC Form 175 for each qualified bidder listed on the Qualified Bidder PN, and must be distributed by the contact person to each of the specified authorized bidders.

The username and RSA token should be used only by the authorized bidder to which it was assigned. ABS logs all actions taken by a user based on the username entered when logging in.





Please note that each RSA token is tailored to a specific auction. Therefore, RSA tokens issued for other auctions or obtained from a source other than the FCC will not work for this auction.

At the conclusion of the auction, the Commission will send each bidder a pre-addressed, stamped envelope to return its RSA tokens.

2.2.1. First Time Login Procedures

The first time you log in to the system each authorized bidder for a particular qualified bidder will create a personal identification number (PIN). After the first-time login procedure has been completed and a PIN created, you will follow the standard login procedures (detailed in section 2.2.2 below).

You will need the following login credentials to access the system for the first time:

- Username (user ID): FCC assigned
- Password: FRN password associated with the qualified bidder's FRN
- RSA tokencode: a six-digit code generated by the RSA SecurID[®] token

In the ABS login area, type the username, password and current tokencode displayed on your RSA token as shown in Figure 3. Leave the PIN field blank and click Login ».

⁴ Passwords associated with user names that are linked to the FRN within CORES can also be used.

If you forget your FRN password, you can contact the FRN Help Line at (877) 480-3201, option 1 (Mon – Fri 8:00 a.m. – 6:00 p.m. Eastern Time (ET)).

Figure 3: First time login procedure

Please log in.	
Username:	A00000000A
Password:	•••••
PIN:	
ं 🥶 📰	456456
TIP: if you have not se PIN field blank.	t an RSA PIN, please leave the

An RSA tokencode will be generated by your RSA SecurID[®] token and will not be the same as the code shown in Figure 3.

This opens a screen to create a PIN as shown in Figure 4.

Figure 4: Set PIN screen

You must set a new PIN to continue.									
Please enter a new F token. This PIN may be from 4 must be numeric. PIN:	PIN for your RSA SecurID® 4 to 8 digits long and								
PIN Again:									
Expires in: 111	Change PIN S								

Type a 4-8 digit numeric PIN of your choice in the PIN field. Enter it twice as requested to ensure accuracy. Then click Change PIN. Be sure to memorize this PIN. There is a limited amount of time to set a new PIN and confirm your credentials, as shown by the expiration time on the screen.

A message will display in a yellow box above the PIN and tokencode fields to indicate that the new PIN was accepted, as shown in Figure 5.

Type in the PIN you just created and a new tokencode. Make sure that the number on the RSA token's display has changed, type this new number into the tokencode field, and click Continue.

Figure 5: Confirm RSA credentials screen

The new PIN was accept	pted. Please finalize the login with new RSA credentials.
	t until the tokencode changes on your . Then, enter the new tokencode.
PIN:	
ං 😁 🗃	
	Continue
Expires in:	98 s

After completing the set-up procedure, you will be able to access ABS and see the navigation bar on the left-hand side. Thereafter, the standard login procedure applies.

2.2.2. Standard Login Procedure

To log in to ABS, you will need the following login credentials:

- Username (user ID): FCC assigned
- Password: FRN password associated with the qualified bidder's FRN
- PIN: numeric PIN created during the initial login
- RSA tokencode: a six-digit code generated by the RSA SecurID[®] token

Enter the information on the Login screen (see Figure 6) and click Login ».

If you forget your FRN password, you can contact the FRN Help Line at (877) 480-3201, option 1 (Mon – Fri 8:00 a.m. – 6:00 p.m. ET).

Figure 6: Login screen

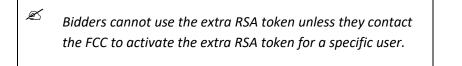
Auction 1 Sample Auction		09:59 AM ET 10/22/2018
Sample Auc	tion Spectrum Auction	
	WARNING	
	This system may contain Government information, which is restricted to authorized users ONLY. Unauthorized access, use, misuse, or modification of this computer system or of the data contained herein or in transit to/from this system constitutes a violation of Title 18, United States Code, Section 1030, and may subject the individual to Criminal and Chil penalties pursuant to Title 26. United States Code, Section 7213, 7213A (the Taxpayer Browsing Protection Act), and 7431. This system is subject to monitoring to ensure proper performance of applicable security features or procedures. Such monitoring may result in the acquisition, recording and analysis of all data being communicated, transmitted, processed or stored in this system by a user. If monitoring reveals possible evidence of criminal activity, such evidence may be provided to Law Enforcement Personnel. ANYONE USING THIS SYSTEM EXPRESSLY CONSENTS TO SUCH MONITORING Please log in.	
	Username:	
	Password:	
	이 (응왕 1973)) TIP: if you have not set an RSA PIN, please leave the PIN field blank.	
© 2000-2018 by <u>Power Austions LLC.</u>		

2.3. Additional Information

2.3.1. RSA SecurID[®] Token Information

2.3.1.1. Number of RSA Tokens Issued and Extra RSA Tokens

Each qualified bidder is issued either two or three RSA tokens depending upon the number of authorized bidders it identified on its FCC Form 175. A bidder with three authorized bidders is issued three RSA tokens. A bidder with two authorized bidders is issued two RSA tokens for its authorized bidders plus one extra RSA token. A bidder with one authorized bidder is issued one RSA token for its authorized bidders on its FCC Form 175.



Each RSA token is associated with a specific authorized bidder. RSA tokens are not interchangeable among authorized bidders. The FCC must reassign the token in the RSA server for the token to become functional.

2.3.1.2. Replacing Lost or Damaged RSA Tokens

In the event that an RSA token is lost or damaged, the person who has been designated as the authorized bidder, contact person, or certifying official listed on the bidder's FCC Form 175, should call the Auction Bidder Line telephone number provided with their registration materials to request activation of a replacement token.

2.3.1.3. Change of User (Authorized Bidder)

A qualified bidder may change or replace its authorized bidders. For more information on changing the authorized bidder assigned to an RSA token, the person who has been designated as the contact person or certifying official on the bidder's FCC Form 175 application should call the Auction Bidder Line telephone number provided with the registration materials.

2.3.1.4. Forgotten PIN

If an authorized bidder forgets his PIN, he should contact FCC Technical Support hotline ((877) 480-3201, option 9; (202) 414-1250; or (202) 414-1255 (TTY)) to have the PIN reset. Please note, however, that this process might not occur before the next round begins. In this event, a bidder with insufficient activity will either use an activity rule waiver or lose bidding eligibility. The FCC Technical Support Hotline is generally available Monday through Friday from 8:00 a.m. to 6:00 p.m. ET.

2.3.2. Multiple Users for the Same Bidder

It is possible for more than one authorized bidder for the same qualified bidder to log in and access the system at the same time, each using their assigned username and credentials. Any updates made by one such authorized bidder will be displayed on the screen of the other users for the same bidder after the screen is refreshed.

However, **only one such authorized bidder should bid at any given time** to avoid a potential conflict in data that may produce a bid, or set of bids, that was not intended.

To avoid a potential conflict in data that may produce a bid, or set of bids, only one authorized bidder should bid at any given time.

2.3.3. Automatic Logout

A single user cannot be logged into ABS using two computers at the same time.

Trying to use the same username to access ABS from a second computer will automatically log the user out from the first computer and the first computer will display a log out notification. This is a protective

feature for users, because it allows a user to log in to ABS using a second computer if the first computer crashes before the user was able to log out of the system.

2.3.4. Lock Screen and Log Out

You may manually lock your screen by clicking on the Lock Screen button, located at the bottom of the navigation bar on every screen as shown in Figure 7 in the next section. If you are inactive for more than 15 minutes, ABS will automatically lock your screen. Unlocking the screen requires the password followed by clicking Unlock.

If you are inactive for more than 30 minutes, ABS will log you out completely. You will need to log in again to access the site. You may manually log out of ABS at any time using the Logout button, located at the bottom of the navigation bar on every screen, as shown in Figure 7.

2.3.5. Login Errors

During an auction, the system keeps track of the success or failure of each login attempt. In case of incorrect entry of data into any of the four required fields during login, you will receive an error message with an error code. For assistance call the Auction Bidder Line at the number provided with your registration materials.

2.3.6. Browser Navigation

Logged-in bidders are advised to use the navigation features of ABS. Using the browser's forward and back navigation functions may produce unpredictable results.

2.3.7. Bidding via the Auction Bidder Line

The Auction Bidder Line is available to assist bidders in first time login procedures, bidding actions, reviewing round results, announcements, and auction-related questions. The telephone number for the Auction Bidder Line is provided with your registration materials.

Bidders need to provide the telephonic bid assistant with the appropriate login information to access ABS. Telephonic bid assistants are required to follow a script, and the length of calls to place bids will vary depending upon the complexity and the number of bids. Bidders are therefore reminded to allow sufficient time to bid by placing their calls well in advance of the close of a round.

3. System Navigation and Overview

3.1. Navigation Bar and Features Common to All Screens

Once you have logged in successfully, you will see a blue bar at the top of the page and a black navigation bar on the left.

All screens have a black navigation bar with links to the available screens. Beneath the navigation bar are the name of the authorized bidder who has logged in, the Lock Screen button, and the Logout button as described in Section 2.3.4.

The blue bar at the top of each screen displays status and timing information that is common to all screens. It shows the name of the qualified bidder, the stage and stage percentage, number of activity rule waivers remaining and withdrawals remaining, the current round, a countdown timer showing the time to the beginning or the end of a round, and the current date and time in Eastern Time.

An illustration of the navigation bar and common screen features is shown in Figure 7.

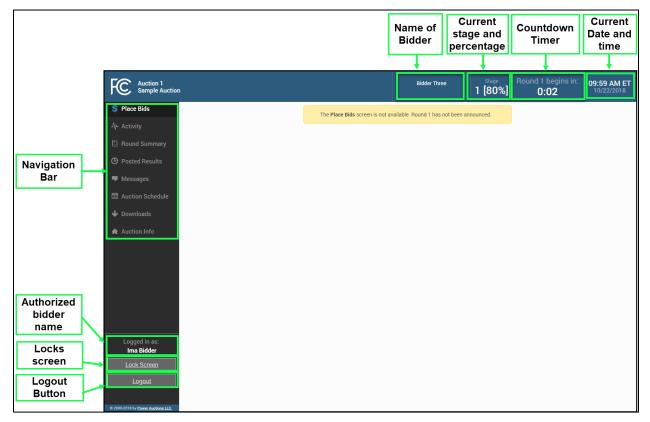


Figure 7: General ABS screen layout

3.2. Summary of ABS Screens

The navigation bar gives access to eight screens and the means to do the following:

Table 1:	Summary	of	screens	reached	from	the	navigation bar
Table 1.	Summary		Sciecus	reactica		unc	navigation bai

Allows you to submit bids and view bids for the round. After the auction
has concluded this screen will show final results.
Allows you to create custom watchlists of licenses.
Allows you to upload bids by using an upload bids file.
Allows you to place a proactive waiver.
Allows you to see a summary of commitment, activity, and eligibility for submitted bids and, in a separate table, the same information including selected but unsubmitted bids.
Allows you to view a summary of all bids submitted on behalf of the bidder during a particular round.
Allows you to view all actions made during the round and provides information on commitment, activity, eligibility, and waiver and withdrawal status.
Allows you to view confirmations of bids placed in the current and past rounds.
Allows you to view results of past rounds.
Allows you to see the results of your bidding, including personal statistics, filtered by round and licenses.
Allows you to see the status of the auction for the last posted round, including dollar and percentage changes and stage transition percentage. It also displays additional status information about the bidder's licenses, including withdrawn bids and license status.
Allows you to view announcements and messages from the FCC. You may also use this screen to send messages to the FCC.
Allows you to view the schedule for upcoming bidding rounds.
Allows you to download information, including submitted bids, license and bidder statuses, and prices.
Allows you to view a list of licenses in the auction and information about each license.

Screens may be printed by using the browser print function or by clicking the Print button.

4. Auction Info

The Auction Info screen displays information about all the licenses available during the auction. You may access the Auction Info screen once ABS becomes available.

As shown in Figure 8, the Auction Info screen lists all the licenses in the auction and details about each license. The information displayed in all but the last two columns is identical for all bidders. The last two columns have specific information about the licenses selected on your FCC Form 175 and possible bidding credits.

The screen also contains various links to related FCC websites.

Auction 1 Sample Auction				Bidd	er Three	Stage 1 [80%]	^{Waivers} 3↓	Withdrawals 2		1 begins in: D:02	09:59 AM E 10/22/2018
\$ Place Bids	Auction Inf	fo		1							Print
∲- Activity	This is a default au	ction summary.									
Round Summary	Add summary infor	mation here about	any aggregate rese	rve prices or spec	ctrum caps the	at may exist in this au	ction.				
Posted Results	auct	ion link 1	au	iction link 2		auction link 3					
Messages Auction Schedule	ltem	Description	Bidding Units	Minimum Opening Bid	Service	Market	Block	E	Bandwidth	Selected	My Bidding Credit
Downloads	filter	filter	filter	filter	filter	filter	filter	filte	er	filter	filter
Auction Info	WW-GEN001	Alabama 1	50,000	\$50,000	WW	1	А		100	Y	15%
	WW-GEN002	Alaska 1	25,000	\$25,000	WW	2	В		100	Υ	15%
	WW-GEN003	Arizona 1	15,000	\$15,000	ww	3	А		100	γ	15%
	WW-GEN004	Arkansas 1	5,000	\$5,000	ww	4	В		100	Υ	159
	WW-GEN005	California 1	10,000	\$10,000	WW	5	А		100	γ	15
	WW-GEN006	Colorado 1	20,000	\$20,000	WW	6	В		100	Υ	15
	WW-GEN007	Florida 1	25,000	\$25,000	WW	7	А		100	Υ	15
	WW-GEN008	Georgia 1	50,000	\$50,000	WW	8	В		100	Υ	159
Logged in as: Ima Bidder	WW-GEN009	Hawaii 1	25,000	\$25,000	WW	9	А		100	Y	15%
Lock Screen											
Logout											
2000-2018 by <u>Power Auctions LLC.</u>											

Figure 8: Auction Info

5. Auction Schedule

The Auction Schedule screen shows the current schedule for upcoming rounds in Eastern Time (ET), as illustrated in Figure 9. The schedule includes the date, duration, start time and end time for each round. The time of the next event is displayed in bold red text—in this example, the start of Round 1. The FCC may adjust the number of rounds per day as the auction proceeds. Additional rounds will be displayed as the auction progresses.

The schedule displayed in the example does not indicate the expected number of rounds in the auction. Similarly, the number

of rounds displayed during the auction does not imply an expected number of rounds left in the auction; the schedule will show the next several rounds assuming the auction continues for that duration or longer.

Figure 9: Auction Schedule screen

FC Auction 1 Sample Auction		Bidder Three	Stage 1 [80%]	^{Waivers} 3↓	Withdrawals 2	Round 1 begins in: 0:02	09:59 AM ET 10/22/2018
\$ Place Bids	Auction Schedule						
-∕γ- Activity	Monday - Oct 22, 2018		Duration			Start	End
🖾 Round Summary	Round 1		1 hour		10	00 AM ET	11:00 AM ET
Posted Results	Round 2		1 hour		12	00 PM ET	1:00 PM ET
	Round 3		1 hour		2	00 PM ET	3:00 PM ET
P Messages	Round 4		1 hour		4	00 PM ET	5:00 PM ET
🛗 Auction Schedule	Note:						
Downloads Auction Info	 All start and end times are in Eastern Time. Red figures All future rounds are tentative and subject to change. indicates the round is active. indicates a past round. 	indicate the time of the next eve	nt.				
Logged in as: Ima Bidder Lock Screen Logout							

6. Announcements and Conversations

On the Messages screen you can read announcements posted by the FCC, and a bidder can communicate with the FCC by sending messages to and receiving responses from the FCC that are visible only to the bidder. If you have any unread announcements or conversations, the number of unread messages is indicated in parentheses next to the <u>Messages</u> link on the navigation bar or in a pop-up notification in the blue bar as shown in Figure 10.

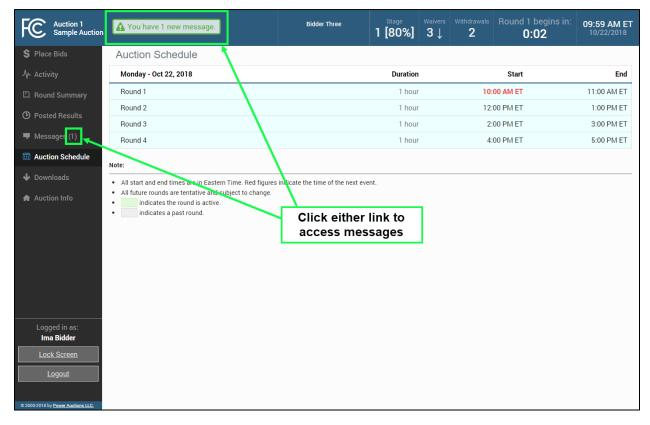


Figure 10: Notification of new message

To read an announcement, send a message, or read a response from the FCC, click on the <u>Messages</u> link on the navigation bar. The Messages screen, as shown in Figure 11, will open, displaying all announcements and conversations, abbreviated where necessary, in reverse chronological order.

If any of the announcements or messages shown on the screen are being displayed for the first time, a summary box will display at the top of the screen indicating the number of new announcements or messages.

Figure 11: Messages screen

Auction 1 Sample Auction	You have 1 new message.	Notification of unread message	Stage Waivers Withdrawal	0:02 09.39 AW E1
\$ Place Bids	Messages	+		Print all
-∕γ- Activity	Announcements from the FCC	You have 1 new	announcement below.	All Messages (Printer-friendly View)
Round Summary				Filter
O Posted Results	Announcements			
루 Messages (1)	To: All Participants	Announcement		Filter
🛗 Auction Schedule	From: Abigail Anderson, FCC Sent: October 22 2018, 9:59:58 AM ET		ble Auction Announcements. We strong	wessages here
🕁 Downloads		auction announceme		
🖨 Auction Info				View entire announcement »
	My Conversations			Compose New Message »
	You have no conversations at this time. Yo	ou may use the "Compose New Mes	sage" button to send a message to the	Auction Administrator.
	Note:		1	
	 "My Conversations" shows the most recent me If you require a time-sensitive response, call the 		Private conversations with the FCC	
Logged in as: Ima Bidder				
Lock Screen				
Logout				
© 2000-2018 by Power Auctions LLC.				

Any unread message is highlighted in green. In order to read a message, you will need to click on the relevant <u>View entire announcement</u> » or <u>View entire conversation / Respond</u> » link.

After an unread announcement or conversation has been opened, the number next to the <u>Messages</u> link will decrease accordingly. The number will not decrease until the <u>View entire announcement »</u> or <u>View</u> <u>entire conversation / Respond »</u> link has been clicked for the unread message. The notifications at the top of the screen will disappear once all unread messages have been opened.

Whenever you see an indication that a message is unread, go to the Messages screen and click on the relevant <u>View entire announcement »</u> or <u>View entire conversation / Respond »</u> link.

At the top right-hand side of the screen, a filter allows you to find messages containing particular words. You can view all of your messages by clicking on the <u>All Messages</u> link at the top right, above the filter. This page can then be printed using the browser's print function.

6.1. Announcements from the FCC

Announcements contain important bidder information, such as changes in the bidding schedule or the suspension of bidding due to unforeseen circumstances. The Messages screen will only show the top portion of an announcement. To view the entire text of an announcement you must open the announcement by clicking on the <u>View entire announcement »</u> link for the announcement you wish to read, as shown in Figure 12.

Figure 12: View entire announcement link

🕑 Posted Results	Announcements	
👎 Messages (1)	To: All Participants	Announcement
🛗 Auction Schedule	From: Abigail Anderson, FCC Sent: October 22 2018, 9:59:58 AM ET	Welcome to the Sample Auction Announcements. We strongly encourage the bidder to read new
🖶 Downloads		auction announcement
Auction Info		View entire announcement »
	My Conversations	View entire announcement »
	You have no conversations at this time. You may use t	he "Compose New Message" button to send a message to the Auction Administrator.

Clicking on the <u>View entire announcement »</u> link loads an Announcement screen which displays the full text of the announcement as shown in Figure 13. To close the announcement and return to the Messages screen, click the <u>« Back to Messages</u> link.

Figure 13: An open announcement

Auction 1 Sample Auction		Bidder Three	Stage 1 [80%]	^{Waivers} 3↓	Withdrawals 2	Round 1 begins in: 0:02	09:59 AM ET 10/22/2018			
\$ Place Bids	Announcement									
-/- Activity	To: All Participants	Announcement				<u>Pr</u>	inter-friendly View			
🖾 Round Summary	From: Abigail Anderson, FCC	Announcement								
Posted Results	Sent: October 22 2018, 9:59:58 AM ET Welcome to the Sample Auction Announcements. We strongly encourage the bidder to read new auction announcements in their entirety by clicking on the View entire announcement >> link.									
👎 Messages		auction announcemen	ts in their entire	ty by click	ing on the vie	w entire announcement >>	IIIIK.			
🛗 Auction Schedule		<u>« Back to</u>	<u>Messages</u>							
🕹 Downloads										
🚔 Auction Info										
Logged in as:										
Ima Bidder										
Lock Screen										
Logout										
© 2000-2018 by <u>Power Auctions LLC.</u>										

6.2. Conversations with the FCC

You can communicate with the FCC through ABS. A message from a user is associated with a bidder's FRN and the authorized bidder who sent the message. Only authorized bidders for a bidder can see such messages.

For time-sensitive issues, users should call the Auction Bidder Line telephone number provided with your registration materials.

To compose a new message to the FCC, click Compose New Message » in the My Conversations section of the Messages screen, as shown in Figure 11 above.

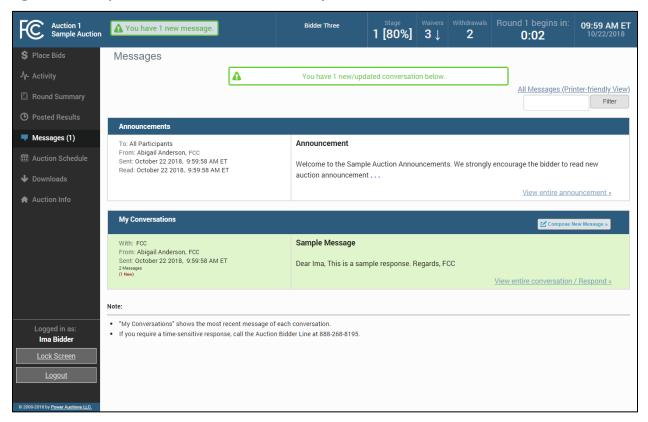
To compose a message, enter the subject and content of the message in the relevant fields as shown in Figure 14 below. When cutting and pasting a message it is necessary to insert a space somewhere on the page before being able to send the message. Click Send to send the message. To cancel an unsent message, click on the <u>« Back to Messages</u> link and return to the Messages screen.

Figure 14: Compose a message

FC Auction 1 Sample Auction			Bidder Three	Stage 1 [80%]	^{Waivers} 3↓	Withdrawals 2	Round 1 begins in: 0:02	09:59 AM ET 10/22/2018
\$ Place Bids	Compose New Me	ssage						
-\/- Activity			If you require a time					
Round Summary			call the Auction Bidde	r Line at 888-268-8	195.			
O Posted Results	То:	FCC						
두 Messages	Subject:	Sample Message						
🛗 Auction Schedule	Dear FCC							
🔸 Downloads	This is a sample message.							
🚔 Auction Info	Regards,							
	Ima Bidder							
	« Back to Messages							Send
Logged in as:								
Ima Bidder								
Lock Screen								
Logout								
© 2000-2018 by Power Auctions LLC.								

A sent message will appear as a new conversation in the My Conversations section of the Messages screen. The FCC may reply by sending an electronic message or by calling the contact person on the phone. If there is an electronic reply from the FCC, the reply will be added to that conversation, as demonstrated in Figure 15.

As with announcements, new messages are highlighted in green on the Messages screen until they are read. Only the most recent message of a conversation is shown on the Messages screen, as illustrated in Figure 15. To view the complete message and all messages in a conversation, click on the <u>View entire</u> <u>conversation / Respond »</u> link for that conversation. Click on the <u>« Back to Messages</u> link to return to the messages, or click on the <u>Respond To This Conversation</u> button to add a further message to the same conversation.





View all announcements received and all communications with the auction administrator on a single page by clicking on <u>All Messages (Printer-friendly View)</u>. This page can then be printed using the browser's print function.

If you are in the middle of writing a message as the round ends and the screen greys out, click on the <u>Close without refreshing</u> button on the pop-up to finish writing and sending the message without losing it.

7. Bidding Functions

7.1. Basic Layout and Functionality of the Place Bids Screen

Users conduct all bidding activities through the Place Bids screen, which is accessed from the navigation bar on the left. The basic layout of the Place Bids screen is broken into four sections (Figure 16).

- Commitment and Activity Status
- Action Buttons
- Filters
- Licenses bidder is qualified to bid on

Bidder Three Round 1 ends in 10:10 AM ET ÷C. Auction 1 Sample Auction 1 1 [80%] 3↓ 50:00 S Place Bids Place Bids Commitment Requirement Commitment Activity Eligibility and Activity \$5,000 5,000 8,000 10,000 A Confirmation (Print) Satus will be applied. <u>Reduce eligibility</u> **Action Buttons Bidding Units** Market Block **PW Bidde** Place Bid Item Description Messages Filters filter filter filte filter filter filte All WW-GEN001 Alahama 1 50,000 1 A No Bid (Insufficient Eligibility) Downloads WW-GEN002 25,000 2 B No Bid (Insufficient Eligibility) Alaska 1 Auction Info WW-GEN003 3 A No Bid (Insufficient Eligibility) Arizona 1 15,000 Items bidder is WW-GEN004 4 B <u>\$5,000</u> Arkansas 1 5,000 eligible to bid on WW-GEN005 California 1 10.000 5 A No Bid (Insufficient Eligibility) WW-GEN006 Colorado 1 20,000 6 B No Bid (Insufficient Eligibility) Ima Bidder WW-GEN007 No Bid (Insufficient Eligibility) Florida 1 25,000 7 A Note: • 😌 = PW Bidder information is not available. You will be able to see the PW Bidder designation for your company once Bound 1 has been posted.

Figure 16: Layout of Place Bids screen

The commitment and activity status bar is located at the top of the Place Bids screen (Figure 17). This status bar provides a summary about your bidding status including:

- Requirement The minimum number of bidding units you must be active on in the round to meet the activity requirement. If you fail to satisfy your required activity, ABS will apply an automatic waiver on your behalf if you have any waivers remaining; otherwise, it will permanently reduce your eligibility, possibly curtailing or eliminating your ability to place additional bids in the auction.
- Activity The total number of bidding units of your active bids (new bids placed in the current round and provisionally winning bids from the previous round).

- Eligibility The maximum number of bidding units on with you are permitted to bid and hold provisionally winning bids on during the round. The initial value of your eligibility is determined by the amount of upfront payment you submitted, but it will not exceed the sum of bidding units associated with the total number of licenses selected on your FCC Form 175 application. Note that initial eligibility is calculated differently for qualified bidders that have previously been in default on a Commission license or delinquent on a non-tax debt owed to a Federal agency.
- Commitment/Net Commitment Whenever you successfully submit bids in the system, the system updates your requested commitment and submitted activity numbers on the screen. If a bidder has claimed bidding credit eligibility, the commitment reflects the net commitment (taking bidding credits into account) rather than the gross commitment. If the bidder's bidding credit discount has been capped, further information about the cap can be displayed by clicking on the <u>Capped Discount</u> link that appears (see also Sections 9.2.1 and 10.2). The activity bar changes color as bids are placed to provide a visual cue about the status of bids in relation to the activity requirement.

FC Auction 1 Sample Auction			Bidding Company	Round Stage 3 1 [80		Round 3 end 50:00	s in: 02:10 PM ET 10/22/2018
	lace Bids						
•My Items •Outbid [0] •PWB [2] •FCC Held [5]	Net Commitment \$344,000	Activity 100,000	I	Eligibility 100,000	Submit Bids Confirmation (Print)		
Create Watchlist Upload Bids	Capped Discount	You	r activity requirement is r	net. You will maintain yo	ur eligibility in the next r	ound.	
Proactive Waive							ts
A- Activity Net Commit ■ Round Sur \$344,0		Activity 100,000			Requirement 80,000		ligibility 00,000
Posted Re <u>Capped D</u> Messages	<u>Discount</u>	Your ac	tivity requirement is	met. You will main	tain your eligibility	in the next round.	
Auction S	EN002	Alaska 1	25,00	1		No Rid (Incu	fficient Eligibility)
✓ Download Discount	ed	Arizona 1	15.000	Bidding Summary			fficient Eligibility)
Auction Into					*		
	WW-GEN004	Arkansas 1	5,000	4 B	×	<u>No Bid (Insu</u>	<u>fficient Eligibility)</u>
0	WW-GEN005	California 1	10,000	5 A	FCC	<u>No Bid (Insu</u>	fficient Eligibility)
Logged in as: Hesa Bidder	WW-GEN006	Colorado 1	20,000	6 B	FCC	<u>No Bid (Insu</u>	fficient Eligibility)
Lock Screen	WW-GEN007	Florida 1	25,000	7 A	*	<u>No Bid (Insu</u>	fficient Eligibility)
Logout							
© 2000-2018 by Power Auctions LLC.	*' = PW Bidder informatio	on for other bidders is i	not available.				

Figure 17: Commitment and activity status bar

The actions you can take on the Place Bids screen are highlighted in Figure 18 below.

- Create and manage watchlists
- Upload bids This menu option allows you to upload a bid file rather than entering and submitting bids through the user interface (see Section 7.5).

- Apply a proactive waiver
- View waiver status or <u>Reduce eligibility</u>
- Apply bidding actions (Place minimum bid, Remove bids, Clear unsubmitted bids)
- Submit Bids The Submit Bids button allows you to submit the bids you entered through the user interface.

Figure 18 : Action buttons

Auction 1 Sample Auction Place Bids Vy Items Create Watchlist Upload Bids Proactive Waiver Ar Activity	Pla Create and manage watchlists here	Click red (or us	Round Stage 1 1 [809 er status he uce eligibili e waiver). 8,00 ver will be applied. Rec	ere. bid h	Eligibility 10,000 Eligibility 10,000 Confirmation (Print)
 Round Summary Posted Results 	Add to watchlist Remove from watchlis		Place Market Block	PW Bidder	Place Bid
Click to apply a proactive	Enter bids via upload file here	er filter 50,000	filter 1 A	Apply bidd	ling actions here
waiver	инностоод назка 1	25,000	2 B	-	No Bid (Insufficient Eligibility)
	WW-GEN003 Arizona 1	15,000	3 A	-	<u>No Bid (Insufficient Eligibility)</u>
	WW-GEN004 Arkansas 1	5,000	4 B		<u>No Bid</u>
	WW-GEN005 California 1	10,000	5 A		<u>No Bid</u>
Logged in as: Ima Bidder	WW-GEN006 Colorado 1	20,000	6 B		<u>No Bid (Insufficient Eligibility)</u>
Lock Screen	WW-GEN007 Florida 1	25,000	7 A	-	<u>No Bid (Insufficient Eligibility)</u>
© 2000-2018 by <u>Power Auctions LLC.</u>	Note: • ♀ = PW Bidder information is not available. You will	be able to see the PW Bid	der designation for you	r company once Round 1 has	; been posted.

The Place Bids screen displays all licenses a bidder is qualified to bid on based on the licenses selected on the bidder's FCC Form 175.

Auction 1 Sample Auction				Bidder Three	Round	Stage 1 [80			l ends in: 1:00	10:10 AM
💲 Place Bids	Plac	e Bids								
•My Items Create Watchlist Upload Bids Proactive Waiver	-	ommitment O	Activity O	Requirement 8,000			Eligibility 10,000		t Bids nation (Print)	
-∕γ- Activity				An automatic	waiver will b	e applied. <u>Re</u>	educe eligibility			
Round Summary	Add	to watchlist	Remove from wat	chlist		Plac	e minimum bid	Remove bids	Clear unsub	mitted bids
O Posted Results		Item	Description	Bidding Units	Market	Block	PW Bidder	Place E	id	
🛡 Messages		filter	filter	filter	ter	filter	filter	All		
🛗 Auction Schedule		WW-GEN001	Alabama 1	50,000	1	А		<u>No Bic</u>	(Insufficient	<u>Eligibility)</u>
 Downloads Auction Info 		WW-GEN002	Alaska 1	25,000	2	В	-	No Bio	(Insufficient	<u>Eligibility)</u>
Auction mile		WW-GEN003	Arizona 1	15,000	3	A	-	<u>No Bic</u>	(Insufficient	<u>Eligibility)</u>
		WW-GEN004	Arkansas 1	5,000	4	В	-	No Bio	l	
		WW-GEN005	California 1	10,000	5	А	-	<u>No Bic</u>		
Logged in as: Ima Bidder		WW-GEN006	Colorado 1	20,000	6	В	-	No Bio	(Insufficient	<u>Eligibility)</u>
Lock Screen		WW-GEN007	Florida 1	25,000	7	А	-	No Bio	(Insufficient	<u>Eligibility)</u>
<u>Logout</u>	Note:									
Logout	• V=P			u will be able to see the PW	Bidder desig	nation for yo	ur company once Rou	und 1 has been posted.		

Figure 19: Licenses a bidder is qualified to bid on

To filter the list of licenses, as shown in Figure 20, use the filter box under the column header to enter filter criteria. Licenses matching your filter criteria are displayed. To filter the Place Bid column, click <u>All</u> in the filter row and select an option from the drop-down menu.

Figure 20: Filters

Auction 1 Sample Auction			Bidder Three	Round Stage	Waivers Withdraw 3↓ 2	Round 1 ends in: 10:10 AM ET 50:00 10/22/2018
💲 Place Bids	Place Bids					
•My Items Create Watchlist Upload Bids Proactive Waiver	Commitment \$0	Activity O	Requirement			Eligibility Submit Bids
-/\- Activity		F	ilter columns	bere pplied. <u>Red</u>	<u>uce eligibility</u>	filter Place
Round Summary	Add to watchlist	Remove fro.			minimum bid	Bids column here
Posted Results	🔲 Item	Description	Bidding Units 🕴	Market Block	PW Bidder	Place or
Messages	filter	filter	filter	filter	filter	All
🛗 Auction Schedule	WW-GEN001	Alabama 1	50,000	1 A	-	All No bid
DownloadsAuction Info	WW-GEN002	Alaska 1 Arizona 1	25,000	Filter opt dropdow		Submitted Unsubmitted Closed Not Closed
	WW-GEN004	Arkansas 1	5,000	4 B		Sort by MAB Ascending Sort by MAB Descending
	WW-GEN005	California 1	10,000	5 A		<u>No Bid</u>
Logged in as: Ima Bidder	WW-GEN006	Colorado 1	20,000	6 B	-	No Bid (Insufficient Eligibility)
Lock Screen	WW-GEN007	Florida 1	25,000	7 A	-	No Bid (Insufficient Eligibility)
Logout	Note:					
© 2000-2018 by <u>Power Auctions LLC.</u>	• '-' = PW Bidder information	on is not available. You	will be able to see the PW	Bidder designation for your	company once Round 1 h	as been posted.

7.2. Selecting Bids

To place a bid on a license, click <u>Place Bids</u> on the navigation bar.

There are several ways to select bids for submission:

- click on <u>No Bid</u> and select the desired bid amount for a license from the drop-down box shown in Figure 21
- choose the license(s) to place bids on by clicking on the box next to the license, followed by clicking Place Minimum Bid
- use watchlist to filter for licenses to bid on as discussed in Section 7.4.5
- use an upload file as explained in Section 7.5

Before you place a bid for a license, the entry in the Place Bid column is <u>No Bid</u>. To select a bid amount on an individual license, click on <u>No Bid</u> to open the drop-down list and click on one of the bid amounts as shown in Figure 21. Each drop-down list will have all available bid amount options, the first of which is the minimum acceptable bid (MAB). If the bidder claimed eligibility for a bidding credit, in addition to the gross bid amount, the [net bid amount] is displayed. Once you have selected your bid amounts, click Submit Bids. After round 1, licenses for which you are the Provisionally Winning (PW) Bidder have the bidder's name in the PW Bidder column and Stay in the Place Bid column, followed by the provisionally winning bid (PWB) amount. Licenses for which another bidder has the PWB have "*" in the PW Bidder column (the bidder name is not displayed in accordance with the limited information procedures for the auction) and "No Bid" in the Place Bid column. Licenses without a PWB read "FCC-Held" and "No Bid" in the respective columns.

Auction 1 Sample Auction				Individual Bidder	Roun 1		Stage [80%]	^{Waivers} 3↓	Withdrawals 2	50	1 ends in:):00 Isubmitted bids!	10:10 AM ET 10/22/2018
 Place Bids My Items Create Watchlist Upload Bids 		et Commitment 80,250*	Activity 75,000*				Requireme 80,000			Eligibility 100,000		i t Bids mation (Print)
Proactive Waiver				An automatic v	waiver will b	e appl	ied.* <u>Reduce</u>	e eligibility				
-Ŋ- Activity	Add	to watchlist	Remove from watc	hlist			Place min	imum bid	Rem	ove bids	Clear unsu	bmitted bids
🖺 Round Summary		Item	Description	Bidding Units	Market	Blo	ck	PW Bidde	r	Place I	Bid	
O Posted Results		WW-GEN002	Alaska 1	25,000	2	в				No Bio	4	
🛡 Messages		WW-GENUUZ	Alaska I	25,000	2	D		-		No Bio		
🛗 Auction Schedule		WW-GEN003	Arizona 1	15,000	3	А		-		\$25,0	- 00 [net: \$18,7 00 [net: \$19,5	
🕹 Downloads		WW-GEN004	Arkansas 1	5,000	4	В		-		\$27,0	00 [net: \$20,2	50]
🖨 Auction Info		WW-GEN005	California 1	10,000	:	Sel	ect bid	amou	unt	\$29,0	00 [net: \$21,0 00 <mark>[net: \$21,7</mark> 00 [net: \$22,8	50]
		WW-GEN006	Colorado 1	20,000	6	В		-		\$31,00 \$32,00	00 [net: \$23,2 00 [net: \$24,0	50] 00]
		WW-GEN007	Florida 1	25,000	7	А		-			00 [net: \$24,7 00 [net: \$24,7	
Langed in any		WW-GEN008	Georgia 1	50,000	8	В		-		<u>\$74,0</u>	<u>00 [net: \$55,5</u>	<u>:00]</u> *
Logged in as: Shesa Bidder		WW-GEN009	Hawaii 1	25,000	9	А		-		<u>No Bi</u>	1	
Lock Screen												
Logout	Note:											
© 2000-2018 by <u>Power Auctions LLC.</u>	• Vep	PW Bidder informat	ion is not available. You	will be able to see the PW	Bidder desi	gnatior	n for your con	npany once I	Round 1 has	been posted.		

Figure 21: Choosing bid options via drop-down menu

In order to place a minimum bid on a group of licenses, choose the licenses by clicking on the box next to the license ID and then click Place Minimum Bid. Click Submit Bids to complete your bid submission as shown in Figure 22.

If an authorized bidder is in the process of placing bids when the round ends and has not clicked the Submit Bids button, those bids will not be submitted. You must click the Submit Bids button before the round ends for that bid to be submitted. Therefore, it is strongly recommended that bids are submitted well in advance of the ending time of the round.

Figure 22: Selecting bids by selection box

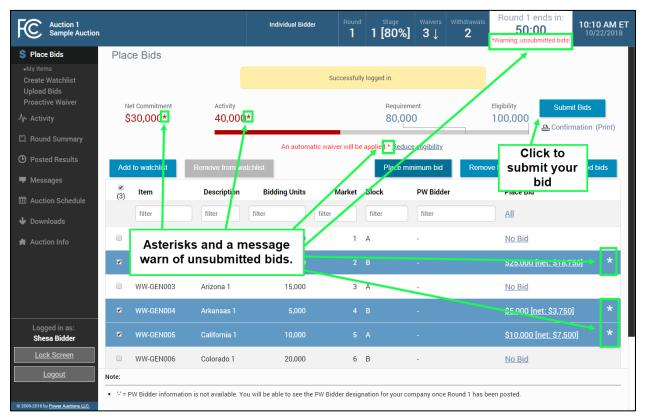
FC Auction 1 Sample Auction			Individual Bidder	Round Stage		rawats 2 Round 1 ends in: 50:00 *Waming: unsubmitted bidst		
S Place Bids •My Items	Place Bids				3	. Click "Submit Bids"		
Create Watchlist Upload Bids Proactive Waiver 小- Activity	Net Commitment \$30,000*	Activity 40,000*	2. Click minimum l	id" button	uirement ,000	Eligibility 100,000		
Round Summary			An automatic w	aiver will be applied.* <u>Re</u>	educe eligibility			
Posted Results	Add to watchlist	Remove from watchlis	it	Plac	e minimum bid	Remove bids Clear unsubmitted bids		
Messages Auction Schedule	(3) Item	Description	Bidding Units	Market Block	PW Bidder	Place Bid		
Downloads	filter	filter	er filte	r filter	filter	All		
🖨 Auction Info	WW-GEN001	Alabama 1	50,000	1 A	-	<u>No Bid</u>		
	WW-GEN002	Alaska 1	25,000			<u>\$25,000 [net: \$18,750]</u> *		
	• ww-0	elect items	15,000	3 A	-	<u>No Bid</u>		
	✓ WW-GI	electitems	5,000	4 B	-	<u>\$5,000 [net: \$3,750]</u> *		
Logged in as: Shesa Bidder	WW-GEN005	California 1	10,000			<u>\$10,000 [net: \$7,500]</u> *		
Lock Screen	WW-GEN006	Colorado 1	20,000	6 B		<u>No Bid</u>		
Logout	Note: • '-' = PW Bidder information	is not available. You will	be able to see the PW F	lidder designation for you	ur company once Round	1 has been posted.		

7.3. Submitting Bids

Once bid amounts have been specified, submit them by clicking Submit Bids. Only bids that have been submitted will be processed by the system.

While bids are still unsubmitted, there is a warning under the countdown timer: *Warning: unsubmitted Bids! An asterisk "*" appears to the right of the Place Bid column, and a red asterisk "*" appears to the right of the Net Commitment and Activity values in the commitment and activity status bar, indicating that all numbers are provisional and subject to the selected bids being submitted. Leaving the Place Bids screen without submitting selected bids will prompt a pop-up warning that bids have not been submitted. If you then choose to leave the screen, any bids that you entered but did not submit will remain as unsubmitted bids and will not be lost. You will still need to submit them if you want them to be processed by the system.

Figure 23: Unsubmitted bid warnings



After bids are submitted, the system automatically updates the commitment and activity status bar to reflect the number of bidding units (Activity) and dollar amount (Commitment/Net Commitment) associated with your bids.

Bids that would cause your activity to exceed your eligibility cannot be submitted.

A pop-up message confirms bidder actions when the Submit Bids button is clicked as shown in Figure 24.

Figure 24: Confirmation pop-up

Auction 1 Sample Auction	1	Bidder Three	Round Stage 2 1 [80%]	$\begin{array}{c} \text{Waivers} \\ \textbf{3} \downarrow \\ \end{array} \begin{array}{c} \text{Withdrawals} \\ \textbf{2} \downarrow \\ \end{array}$	Round 2 ends in: 12:10 PM ET 50:00 10/22/2018
S Place Bids •My Items •Outbid [0] •PWB [1]					Eligibility Submit Bids
•FCC Held [5] •New Watchlist 1 X •New Watchlist 2 X Create Watchlist					ve bids Clear unsubmitted bids
Upload Bids Proactive Waiver -∕γ- Activity	Item Description	Bidding Units	Market Block	PW Bidder	Place Bid
Round Summary	Submitted 1 bid.	Withdrew 1 bid.	s. You may view a summary	of your bidding actions	No Bid (Insufficient Eligibility)
Posted ResultsMessages		, mary. A bid withdrawal pay		Close	<u>\$7,400</u> Withdraw (Insufficient Eligibility)
Auction ScheduleDownloads	WW-GEN006 Colorado 1	20,000	6 B	FCC	No Bid (Insufficient Eligibility)
🕐 Auction Info	WW-GEN007 Florida 1	25,000	7 A	*	
Logged in as: Ima Bidder	WW-GEN009 Hawaii 1		9 A		
Lock Screen Logout	Note:				
© 2000-2018 by <u>Power Auctions LLC.</u>	• ** = PW Bidder information for other bidder	s is not available.			

7.4. Watchlist

A watchlist is a grouping of licenses that are available for you to view and bid on. Watchlists are useful ways for you, as a bidder, to divide the licenses into small, easy to manage groups, making it easier to navigate a long list of licenses. Licenses can appear in multiple watchlists, allowing you to group them together in ways that best meet your needs.

ABS automatically sets up a default watchlist of all of your licenses, and you can set up additional watchlists of licenses of your own choosing. The system also provides a number of system-created watchlists after Round 1.

You may create and view custom watchlists via the Place Bids screen as soon as ABS is available. Once you have created a watchlist, you can add licenses to it, remove licenses from it or delete the watchlist entirely. While each authorized bidder may create a watchlist, all watchlists are shared amongst the authorized bidders for a bidder. Additionally, there is a limit of 25 custom watchlists that can exist at one time for a bidder.

To use a watchlist for bidding, click on the name of the desired watchlist in the left-hand navigation bar under Place Bids. This will cause the Place Bids screen to display only the licenses in that watchlist.

7.4.1. Create Watchlist

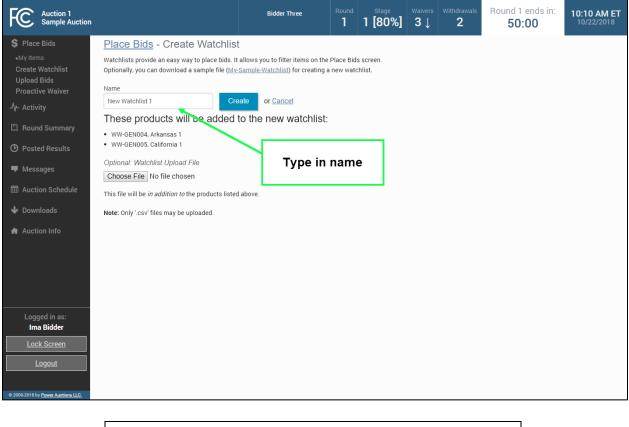
From the Place Bids screen, you may create a new custom watchlist. Select the checkbox next to the licenses that you would like to be part of the custom watchlist. Next, click on <u>Create Watchlist</u> as shown in Figure 25.

Figure 25: Create watchlist

Auction 1 Sample Auction				Bidder Three	Round	Stage 1 [805	Waivers Withdr	Round 1 e	TU.TU AIVI ET
\$ Place Bids My Items Create Watchlist ↓ Upload Bids Proactive Waiver Ar Activity	Plac	e Bids 2. Click wate		An automati	ic waiver will be	Requi	Eligibility Submit Bids 10,000 Confirmation (Print)		
Round Summary	Add	to watchlist	Remove from watch	_				Remove bids	Clear unsubmitted bids
O Posted Results	(2)	ltem	Description	Bidding Units	Market	Block	PW Bidder	Place Bid	
Messages		filter	filter fi	Iter	filter	filter	filter	All	
Auction Schedule		WW-GEN001	Alabama 1	50.000	1	А	-	No Bid (Ir	nsufficient Eligibility)
 Downloads Auction Info 		WW-GEN002	۸ 1. Se	lect items	2	В	-	No Bid (Ir	nsufficient Eligibility)
		WW-GEN003	Arizona 1	15,000	3	A	-	<u>No Bid (Ir</u>	nsufficient Eligibility)
	Z	WW-GEN004	Arkansas 1	5,000	4	В		<u>No Bid</u>	
	×	WW-GEN005	California 1	10,000				<u>No Bid</u>	
Logged in as: Ima Bidder		WW-GEN006	Colorado 1	20,000	6	В	-	<u>No Bid (Ir</u>	nsufficient Eligibility)
Lock Screen		WW-GEN007	Florida 1	25,000	7	А	-	No Bid (Ir	nsufficient Eligibility)
Logout	Note:								
© 2000-2018 by Power Auctions LLC.	• V = P	PW Bidder informatio	on is not available. You w	ill be able to see the P	W Bidder desig	nation for you	company once Round	1 has been posted.	

A screen appears that requires you to type a name into the name field and click **Create** as shown in Figure 26. Each custom watchlist must have a unique name. At any point, you may click <u>Cancel</u> to return to the Place Bids screen without creating a new custom watchlist.

Figure 26: Name watchlist



Watchlist names may only contain letters, numbers and spaces.

7.4.2. Add Licenses to an Existing Watchlist

Working with existing watchlists you can easily add licenses to another watchlist. To do this, select the licenses to be included in the watchlist by clicking the box next to them and then click Add to watchlist. You must now specify the watchlist using the watchlist pop-up as shown in Figure 27. If the watchlist already exists, select its name from the drop-down. If the watchlist does not yet exist, type in the name in the New Watchlist Name field. Then click Add to watchlist.

Figure 27: Watchlist pop-up

Which watchlist would you lik	e to put the selections in?	
	New Watchlist 1 -	or
	New Watchlist 1	
New Watchlist Name	New Watchlist 2	
Select watchl	ist	
		Add to watchlist Cancel

7.4.3. Create Watchlist by File Upload

Another way to create a custom watchlist is by using the file upload function. This allows you to download a sample watchlist file, modify it to include the licenses you want in the watchlist, and upload it into the system.

First, click <u>Create Watchlist</u> on the navigation bar. You may download a sample .csv file from the screen, modify it to include the desired licenses, and save it to your computer. Then click on the <u>Choose File</u> button, select your file, and click <u>Open</u>. After uploading the watchlist, type a name into the name field and click the <u>Create</u> button.

FC Auction 1 Sample Auction		Bidder Three	Round	^{Stage} 1 [80%]	^{Waivers} 3↓	Withdrawals 2	Round 1 ends in: 50:00	10:10 AM ET 10/22/2018
 \$ Place Bids My Items New Watchlist 1 × New Watchlist 2 × Create Watchlist 2 × Create Watchlist 2 Proactive Waiver Activity Posted Results Messages Auction Schedule Downloads Auction Info 	Place Bids - Create Watchlist Watchlists provide an easy way to place bids. It a Optionally, you can download a sample file (My-S Name New Watchlist 1 Creat These products will be added to • WW-GEN003, Arizona 1 Optional: Watchlist Upload File Choose File No file chosen This file will be <i>in addition to</i> the products listed Note: Only'.csv' files may be uploaded.	allows you to filter items on the sample-Watchlist) for creating a or <u>Cancel</u> o the new watchlist: Choose Watchli	DC	hiist. Dwnload name d click	sam	ple file]	
Logged in as: Ima Bidder Lock Screen Logout								

Figure 28: Upload watchlist

7.4.3.1. File Structure — Sample Watchlist Upload File

The sample watchlist .csv file, which bidders can download and edit to create a watchlist upload file, uses the file format specified below, and it will contain only the licenses that the bidder is qualified to bid on based on the licenses it selected on its FCC Form 175. Note that the item field is required. The item_description field and any other fields the bidder adds are optional and will be ignored during the upload process.

Column (no column headings)	Description	DataType	Examples/Notes
item	Unique ID for the license	String {9}	C06029-L1
item_description	Description of the license	String {150}	"Kern, CA"
			Optional field, ignored during upload

7.4.4. Viewing and Editing Watchlists

When you return to the Place Bids page, your watchlist will be listed on the navigation bar on the left side of the page. To view a watchlist, click on the watchlist name under Place Bids on the navigation bar (see Figure 29). This filters for licenses in that watchlist to display on the Place Bids screen and makes it more convenient for placing bids on a subset of licenses.

Licenses may be added to a watchlist by following the procedure outlined above in Section 7.4.2. Remove licenses from a watchlist by selecting them and clicking Remove from watchlist. A pop-up confirms the removal.

To delete a watchlist entirely, click the [x] next to the name of the watchlist you wish to delete. A popup message appears to confirm that you wish to delete the watchlist. Click Remove watchlist to confirm.

A bidder can edit or delete only the watchlists it created. Bidders cannot edit or delete system-defined watchlists, which are described below in Table 2.



Figure 29: Viewing and editing watchlists

7.4.5. Filtering by Watchlist

Starting with Round 2, the system creates dynamic watchlists that are helpful for selecting the licenses you want to bid on in later rounds. Similar to the custom watchlists, the dynamic watchlists group licenses and can be used to filter for that group. Numbers in parentheses on the navigation bar show how many licenses are in each dynamic watchlist.

Table 2: System-defined watchlists

Watchlists	Descriptions
My Licenses	All licenses the bidder is qualified to bid on based on the licenses it selected on its FCC Form 175
Outbid	Licenses for which the bidder submitted a bid in the previous round, but for which another bidder holds the PWB
PWB	Licenses for which the bidder holds the PWB
FCC Held	Licenses for which there is no PWB

By default, the system displays the system-defined "My Licenses" watchlist on the Place Bids screen. If you want to select a different watchlist, click on the desired watchlist on the navigation bar.

Figure 30: Place Bids — filtering by watchlist

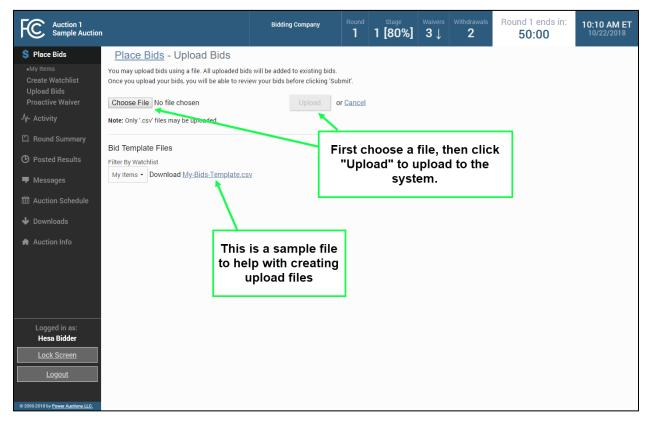
Auction 1 Sample Auction		Bidder Three	Round 2	Stage 1 [80%]	Waivers 3	Withdrawals 2	Round 2 50:		12:10 PM ET 10/22/2018
Place Bids My Items Outbid OUtbid PWB [1] +FCC Held [5]	Dynamic Watchlists			Requireme 8,000			Eligibility 10,000		it Bids nation (Print)
New Watchlist 1 X New Watchlist 2 X Create Watchlist	you Custom Watchlists	ur activity requirement is met.	You will n	naintain your elig Place min		_	ve bids	Clear unsul	pmitted bids
Upload Bids 🛛 🗆 🕞 Proactive Waiver	Item Description	Bidding Units N	Market	Block	PW Bidd	er	Place Bid		

7.5. Upload Bids

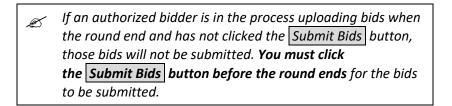
The Upload Bids function provides an alternative to selecting licenses and bid amounts manually through the user interface. This allows you to download a sample file, modify it to reflect your desired bids, and upload it into the system.

To access the Upload Bids page, select Upload Bids on the navigation bar.

Figure 31: Upload Bids



Download a sample .csv file (see Section 7.5.2), modify it to include your bid selections, and save the file. Then click Choose File, select your upload file, and click Upload. After the file has been uploaded, you must return to the Place Bids screen to review and submit your bids.



If the system has found no errors in the upload file, it will show an Upload Bids Summary screen, as shown in Figure 32. This page displays a summary of the type of bids that were uploaded.

Figure 32: Upload Bids Summary

Auction 1 Sample Auction		Bidding Company	Round	Stage 1 [80%]	^{Waivers} 3↓	Withdrawals 2	Round 1 ends in: 50:00 *Warning: unsubmitted bids!	10:10 AM ET 10/22/2018
💲 Place Bids	<u>Place Bids</u> - Upload Bids Sur	nmary						
•My Items Create Watchlist Upload Bids Proactive Waiver		You You must return to t		en uploaded. s screen to subm	iit these bid	ls.		
Activity	Breakdown of New Bids:							
Jy- Activity	Minimum Acceptable Bids:		2			Follow	either link to	1
🖾 Round Summary	Bids above the Minimum Acceptable Amou No Bids:	int:	0					
	Withdrawn Bids:		0				k to the Place	
⑦ Posted Results	Mindrawn Blas.		Ū		_ I		een to submit	
🗭 Messages	Commitment		\$75,000*			У	our bid	
🛱 Auction Schedule	Net Commitment		\$63,750*					_
	Return to Place Bids screen to submit your I	bids						
Logged in as: Hesa Bidder Lock Screen Logout								
© 2000-2018 by Power Auctions LLC.								

If a file contains errors, the system shows an error message listing the lines that contained errors. The upload file will need to be corrected and uploaded again.

Figure 33: Error messages for invalid upload

Place Bids - Upload Bids	
Your bid was not valid.	
Line 4: WW-GEN003,no_bid	
Invalid action: [no_bid] is not a valid option when a bid inde	ex is submitted.
You may upload bids using a file. All uploaded bids will be a Once you upload your bids, you will be able to review your b	5
Choose File No file chosen	Upload or <u>Cancel</u>

A bidder may upload and submit bids using multiple files during a round. For example, a bidder may wish to upload separate files for different watchlists. If a bidder uploads and submits multiple files, they are additive; the bids from a subsequent file do not replace all of the bids from a previous file (unless all of the bids are for the same licenses).

7.5.1. File Structure — Upload File

An upload file must be a comma-separated-values (.csv) file. The file requires three fields, and each row contains a bid for a license. Bidders may create their own files or download and edit bid template files

from the bidding system. Note that this section details the required fields, which must be the first three fields in the file. Any additional fields are ignored when the file is uploaded. The bid template files available in the bidding system, which are described in the following section, provide additional columns of data for informational purposes only.

Field	Description	DataType	Examples/Notes
item	Unique ID for the license	String {9}	C06029-L1
bid_type	bid_type Type of bid	String [bid no_bid stay]	bid = a bid as defined by the bid_index
		withdraw]	no_bid = no bid for the license, or remove a bid that you already placed in the round
			stay = no new bid on your PWB (<i>i.e.,</i> not raising your own bid)
			withdraw = withdraw a PWB
			You may include in a bid upload file all licenses for which you are qualified to bid, but you only need to include those for which you are specifying a change
			Omitting from the file a license for which you have the provisionally winning bid is effectively a stay bid
			Omitting from the file a license for which you already placed a bid in the round does not remove that bid
bid_index	Bid option index	Integer	0 = Revert back to what the status was at the start of the round
		[0, 1-9]	1 = Minimum acceptable bid
			2 = Second allowable price
			9 = Ninth allowable price
			Null when bid_type = no_bid, stay, or withdraw

7.5.3. File Structure — My Bids Template File

File name: My-Bids-Template.csv

Field	Description	DataType	Examples/Notes
item	Unique ID for the license	String {9}	C06029-L1
bid_type	Type of bid	String [bid no_bid stay]	bid = a bid as defined by the bid_index
		withdraw]	no_bid = no bid for the license, or remove a bid that you already placed in the round
			stay = no new bid on your PWB (<i>i.e.,</i> not raising your own bid)
			withdraw = withdraw a PWB
			You may include in a bid upload file all licenses for which you are qualified to bid, but you only need to include those for which you are specifying a change
			Omitting from the file a license for which you have the provisionally winning bid is effectively a stay bid
			Omitting from the file a license for which you already placed a bid in the round does not remove that bid
bid_index	Bid option index	Integer	0 = Revert back to what the status was at the start of the round
		[0, 1-9]	1 = Minimum acceptable bid
			2 = Second allowable price
			9 = Ninth allowable price
			Null when bid_type = no_bid, stay, or withdraw
The following field convenience of bid		pid upload file, but the	ey are included in the template for the
item_description	Description of the license	String {150}	"Kern, CA"
round	Round that prices pertain to	Integer	13
mab	MAB price	Dollar	Minimum acceptable bid amount

Field	Description	DataType	Examples/Notes
price2	2 nd bid amount price	Dollar	First additional bid amount above the MAB
price3	3 rd bid amount price	Dollar	Next additional bid amount
price4	4 th bid amount price	Dollar	Next additional bid amount
price5	5 th bid amount price	Dollar	Next additional bid amount
price6	6 th bid amount price	Dollar	Next additional bid amount
price7	7 th bid amount price	Dollar	Next additional bid amount
price8	8 th bid amount price	Dollar	Next additional bid amount
price9	9 th bid amount price	Dollar	Next additional bid amount
pwb_stay_price	Indicates the price for bid_type = stay	Dollar	PWB price for bid_type= stay; null if not PWB
withdraw_optio	Indicates whether	String	option
n	bid_type = withdraw is valid	[option]	Contains "option" if the bidder has a PWB for the license that it may withdraw
			Null if the bidder does not have the PWB for the license or does not have any withdrawal rounds left

Note that Microsoft Excel may replace large numbers with an abbreviated form (such as '1.55E+6'). You may wish to convert these back to "normal" notation (by selecting a number format of 0 decimal places) before saving the file to upload.

7.6. Revising Bids and Removing Bids

As long as the round is open, a bidder may revise or remove its bid selections placed in that round.

To revise a bid, click on the bid amount and change the selection to No Bid or a different bid amount and then click Submit Bids. To remove submitted bids, click the box next to the license, followed by Remove bids and then Submit Bids. Alternatively, use the filter function of the Place Bids column to access submitted bids, followed by clicking Remove bids and then Submit Bids.

Figure 34: Filter Place Bid column

FC Auction 1 Sample Auction				Bidder Three	Round 1	Stage 1 [809		Adrawals Round 1 ends 50:00	in: 10:10 AM E 10/22/2018
\$ Place Bids	Plac	e Bids							
•My Items •New Watchlist 1 X •New Watchlist 2 X Create Watchlist Upload Bids Proactive Waiver		mmitment 18,000	Activity 10,000 Your	activity requirement i	s met. You will	8,0		10,000 ≞ 0	Submit Bids
-∕γ- Activity	Add	to watchlist	Remove from watch	list		Place	minimum bid	Remove bids Clear	unsubmitted bids
Round Summary	(9)	Item	Description	Bidding Units	Market	Block	PW Bidder	Place Bid	
O Posted Results	(-7	filter	filter	ilter	filter	filter	filter	All	
🛡 Messages		WW-GEN001	Alabama 1	50,000	1	A	-	All No bid	
🛗 Auction Schedule								Submitted	
🕹 Downloads	×	WW-GEN002	Alaska 1	25,000				Unsubmitted Closed	
Auction Info		WW-GEN003	Arizona 1	15,000				Not Closed	and the second
	×	WW-GEN004	Arkansas 1	5,000				Sort by MAB A Sort by MAB D	
	×	WW-GEN005	California 1	10,000				<u>\$18,000</u>	
Logged in as: Ima Bidder	~	WW-GEN006	Colorado 1	20,000					icient Eligibility)
Lock Screen		WW-GEN007	Florida 1	25,000					icient Eligibility)
<u>Logout</u>	Note:								
2000-2018 by Power Auctions LLC.	• V = P	W Bidder informatio	on is not available. You v	vill be able to see the P	W Bidder desig	nation for you	r company once Rour	nd 1 has been posted.	

To delete unsubmitted bids, use the filter in the Place Bids column drop-down to select Unsubmitted to view only your unsubmitted bids. Then click the checkbox next to the license, and then click Clear unsubmitted bids to remove the bids.

7.7. Withdraw Bids

Each bidder is allowed a specified number of rounds in which it may withdraw any or all of its current provisionally winning bids. The rounds in which a bidder makes withdrawals are at the bidder's discretion, and a bidder may withdraw as many bids as it wishes during the round.

Licenses for which you are the provisionally winning bidder will have Withdraw as one of the bidding options in the drop-down menu of the Place Bids column. To withdraw one or more bids, choose this option and click Submit Bids.

Figure 35: Withdraw option in drop-down menu

<u>Stay \$18,000</u>	
Stay \$18,000	
\$21,000	
\$22,000	
\$23,000	
\$24,000	
\$25,000	
\$26,000	
\$27,000	
\$28,000	
\$29,000	
Withdraw	

After submission, withdrawals will be indicated on the blue bar at the top of the screen as pending with a downward arrow next to the number of withdrawal rounds remaining.

Withdrawals may be revised or removed during the round in which the withdrawal was placed. As soon as the round has ended, withdrawals are permanent. Withdrawals may be subject to bid withdrawal payments, as detailed in the public notice announcing the procedures for the auction.

Figure 36: Withdrawal count on the blue bar



If a provisionally winning bid is withdrawn, then the minimum acceptable bid in the next round will be the second highest bid submitted for that license. That amount may be less than or, in the case of tie bids, equal to the amount of the withdrawn bid. The FCC will serve as a placeholder provisionally winning bidder on the license until a new bid is submitted for that license.

7.8. Waivers

Each bidder is required to be active on a specific percentage of its current eligibility in each round of the auction. This percentage may change during the auction. If the new bids from the current round plus your provisionally winning bids satisfy the activity requirement, the activity bar goes beyond the Requirement tick mark. The note under the commitment and activity bar confirms your activity requirement has been met as shown in Figure 37.

Figure 37: Activity requirement is met

Auction 1 Sample Auction		Bidder	Three Round	Stage 1 [80%]	Waivers 3	Withdrawals 2	Round 2 (50:0		12:10 PM ET 10/22/2018
Place Bids My Items Outbid PWB [1]	Commitment \$18,000	Activity 10,000		Requireme	nt		Eligibility 10,000		it Bids nation (Print)
•FWD [1] •FCC Held [5] •New Watchlist 1 X •New Watchlist 2 X			irement is met. You will n			_			
Create Watchlist	Add to watchlist Ren	nove from watchlist		Place min	imum bid	Remov	re bids	Clear unsub	omitted bids

If you are below the required activity for the round, then the options are to place new bids, reduce eligibility, or use an activity rule waiver, if any are remaining. All decisions are reversible during the round but become permanent once the round has ended.

If a bidder fails to meet its activity requirement, then ABS places a waiver automatically, if any are remaining for the bidder. In this case, the bidder's eligibility will stay the same in the following round. The note below the activity bar reads: "An automatic waiver will be applied."

Figure 38: Automatic waiver

Commitment	Activity	Requirement	Eligibility	Submit Bids
\$5,000	5,000	8,000	10,000	🖴 Confirmation (Print)
		An automatic waiver will be applied. <u>Reduce eligibility</u>		

If the bidder is using a waiver in the current round, then the waiver count in the upper blue bar shows a downward arrow to indicate that the count will be reduced by one in the next round.

Figure 39: Waiver count change for next round shown on the blue bar



If no waivers remain and the activity requirement is not satisfied, then ABS will permanently reduce the bidder's eligibility based on the current activity at the close of the round.

Automatic waivers do not keep the auction open in the absence of bids, withdrawals, or proactive waivers.

7.8.1. Proactive Waiver

A bidder can submit a waiver proactively in order to avoid having to meet the activity requirement in a given round. A proactive waiver will keep the auction open if no new bids or withdrawals are submitted in a round.

As mentioned above, each bidder is limited in the total number of waivers (proactive and automatic) it may use during the auction. Be advised that once you submit a proactive waiver, you will not be able to place bids, withdraw provisionally winning bids, or reduce your eligibility for the rest of the round unless you remove the proactive waiver and then place new bids, withdrawals or reduce your eligibility.

To submit a proactive waiver, click <u>Proactive Waiver</u> on the navigation bar. On the pop-up screen click <u>Apply Proactive Waiver</u> to confirm the decision or click <u>Cancel</u> to return to the place bids page. If a bidder is unable to apply a proactive waiver, a pop-up message will provide the reasons why a proactive waiver may not be applied.

Figure 40: Apply proactive waiver

FC Auction 1 Sample Auction	1		Indiv	vidual Bidder	Round	Stage 1 [80%	^{Waivers}] 2↓	Withdrawals 2	Round 2 er 50:0		12:10 PM ET 10/22/2018	
Place Bids •My items •Outbid 01 •PWB •FCC Held	Place Bi	1. Click	here to app tive waiver	ly s					etttuitta.			
Create Watchlist Unback Bide Proactive Waiver A Activity Round Summary Posted Results 2. Click he confirm	WW	Confirm Applying a proact are placed (if appl in the next round. If you use a proac	proactive ive waiver will keep th icable) in a round. A p tive waiver, you will n	ne auction open v proactive waiver ot be able to plac	Requirement 80,000 Landowski and a submitted or withdrawa ctive waiver enables you to maintain your current eligibilit e able to place bids, withdraw bids (if applicable), or reduc a proactive waiver at any time before the end of the round					Place Bid		
cancel deci	sion ww		Apply Proa	active Waiver			Waiver	Cancel	<u>No Bid</u>			
	WW-	3ENUU3 Arizo	ona I	15,000	3	А	FCC		<u>No Bid</u>			
		GEN004 Arka			4	В						
			ornia 1		5	A	*					
Lock Screen					6	В						
Logout	Note:											
© 2000-2018 by <u>Power Auctions LLC.</u>	• '*' = PW Bide		r bidders is not availabl	le.								

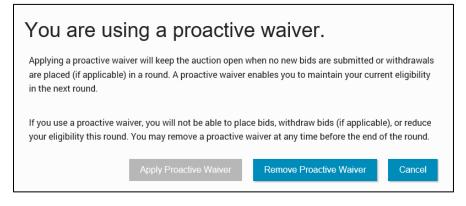
Once a proactive waiver has been applied, the note under the activity bar changes to read, "You are using a proactive waiver."

Figure 41: Activity bar – proactive waiver



To remove the proactive waiver during the current round, click on <u>Remove proactive waiver</u> under the activity bar or click <u>Proactive Waiver</u> on the navigation bar and click <u>Remove Proactive Waiver</u> on the pop-up screen.

Figure 42: Remove proactive waiver



7.9. Reduce Eligibility

If your activity is below your required activity for the round, you may continue to place new bids, reduce your current eligibility, or use a waiver, if any are remaining. If you choose to reduce your eligibility, be advised that this will be a permanent reduction once the round ends.

If you reduce your eligibility, ABS will reduce your eligibility to the amount at which your required activity equals your current activity. (These fields are shown as Activity, Requirement, and Eligibility on the commitment and activity status bar.) In other words, it makes what is required of you equal to what you are currently active on. If you plan to place bids and reduce your eligibility in the same round, be sure to place your bids before reducing your eligibility.

To reduce eligibility, click <u>Reduce eligibility</u> under the activity bar on the Place Bids screen.

Auction 1 Sample Auction		Cı	Pidder Three Irrent bid is	Round below	Stage [80%]	^{Waivers} 3↓	Withdrawals $2\downarrow$	Round 2 ends in: 50:00	12:10 PM E 10/22/2018
\$ Place Bids			tivity requir	rement					_
•My Items	Commitment	Activity			Requireme	ent			omit Bids
•Outbid [0]	\$7,400	5,000		<u> </u>	8,000			10,000 A Con	firmation (Print)
•PWB [1] •FCC Held [5]							L I	<u></u>	
•New Watchlist 1 X			An automatic	waiver will be ap	plied. <u>Reduce</u>	<u>eligibility</u>		Click here	
•New Watchlist 2 X	Add to watchlist		list		Place min		Remo	reduce eligib	ility _{I bids}
Create Watchlist Upload Bids	ltem	Description	Bidding Units	Market Bl	ock	PW Bidde	er	Place Bid	

Figure 43: Reduce eligibility

ABS will display the reduction requested pop-up with a summary of the new activity and eligibility for submitted bids as shown in Figure 44. Check this summary and then either implement the eligibility reduction by clicking Reduce Eligibility or cancel it by clicking Cancel. Either action directs you back to the Place Bids screen.

Figure 44: Reduction Requested summary pop-up

FC Auction 1 Sample Auction						Round 2 ends in: 50:00	
Place Bids •My Items •Outbid [0] •PWB [1] •FCC Held [6] •New Watchlist 1 X •New Watchlist 2 X	Commitment Activity \$7,400 5,000 Reduction R Press "Reduce Eligibility" to		8,00		screen.	Eligibility Subm 10,000 A Confir	mation (Print)
Create Watchlist Upload Bids Proactive Waiver		bility Summary for	submitted b	ds:		Place Bid	
-\- Activity	Commitment:		\$7,400			No Bid (Insufficien	
🖾 Round Summary	Net Commitment:		\$7,400			No Bid (Insufficien	
⑦ Posted Results	Minimum Required Acti WW Activity:	vity:	8,000	bidding units		<u>\$7,400</u>	
- Messages	Below Minimum Require	ed Activity By:	3,000	bidding units		Withdraw (Insuffic	
🛗 Auction Schedule	Current Eligibility:		10,000	bidding units		No Bid (Insufficien	
🖖 Downloads	Eligibility reduction:		3,750	bidding units			
🚔 Auction Info	Eligibility Next Round (a	after reduction):	6,250	bidding units		No Bid (Insufficien	
Logged in as:	□ WW		Reduce I	Eligibility	Cancel	<u>No Bid (Insufficien</u>	
Ima Bidder	WW-SENSOS Handin I	20,000				No Bid (Insufficien	
Lock Screen							
Logout	Note:						
© 2000-2018 by Power Auctions LLC.	• '*' = PW Bidder information for other bidders	is not available.					

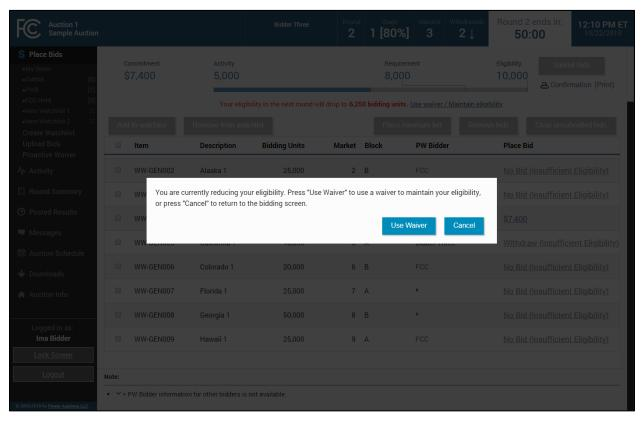
Once the eligibility reduction has taken place, the note under the activity bar shows the status of the eligibility decision as shown in Figure 45.

Figure 45: Eligibility reduction

Commitment	Activity	Requirement	Eligibility	Submit Bids
\$7,400	5,000	8,000	10,000	
	Your eligibility in the next ro	und will drop to 6,250 bidding units . <u>Use waiver / Maintair</u>	<u>n eligibility</u>	

You may undo your eligibility reduction while the round is active by clicking the <u>Use waiver / Maintain</u> <u>eligibility</u> link and then clicking Use Waiver in the pop-up screen.

Figure 46: Use Waiver summary pop-up



8. Activity and Eligibility

The Activity tab may be accessed at any time during the auction to check your activity and eligibility as shown in Figure 47. The table has two parts: one for submitted bids and another for submitted and unsubmitted bids.

Figure 47: Activity and Eligibility Summary

Auction 1 Sample Auction		Individual Bidder	Round 2	^{Stage} 1 [80%]	^{Waivers} 2↓	Withdrawals 2	Round 2 ends in: 50:00 *Warning: unsubmitted bio	12:10 PM ET 10/22/2018
\$ Place Bids	Activity and Eligibility Summary							
-∧ Activity	For submitted bids			For submi	itted bio	ds plus pe	ending* bids	
Round Summary	Commitment Net Commitment		7,000 0,250	Commitment Net Commitm	ent		-	\$132,000 \$99,000
 Posted Results Messages 	Minimum Required Activity Activity Below Minimum Required Activity By	80,000 Bidding 75,000 Bidding 5,000 Bidding	Units	Minimum Req Activity Below Minimu			10),000 Bidding Units),000 Bidding Units N/A
Auction ScheduleDownloads	Current Eligibility Eligibility Reduction Eligibility Next Round	100,000 Bidding 100,000 Bidding	N/A	Current Eligibi Eligibility Red Eligibility Next	uction),000 Bidding Units N/A),000 Bidding Units
Auction Info								
Logged in as: Shesa Bidder Lock Screen Logout								

9. Round Summary

The Round Summary contains two tabs: My Actions and Confirmation. Access this screen by clicking the Round Summary tab on the navigation bar or the <u>Confirmation (Print)</u> link below the Submit Bids button.

A table available on both tabs displays Commitment, Net Commitment, Waivers, Withdrawal Rounds, and Activity and Eligibility information, all of which are based on the current activity this round.

9.1. My Actions

The My Actions screen summarizes all the bidding actions taken by the bidder during the round. Each action is time stamped, and a column denotes which authorized bidder took the action. It is strongly recommended that this screen be saved or printed before the round ends for a record of your bidding actions. In addition to the current round, round summaries for past rounds can be accessed by clicking on the "Filter" drop-down box containing round numbers.

Figure 48: Round Summary screen – My Actions

FC Auction 1 Sample Auction					Individ	ual Bidder	Round	Stage 1 [80%]	^{Waivers} 2↓	Withdrawals 2	Round 2 ends in: 50:00	12:10 PM ET 10/22/2018
\$ Place Bids	Round Summ	ary - My A	Actions									Print
-Ŋ- Activity	My Actions	Confirmation										
Round Summary												
Posted Results	Filter: Round 2 -				(Generated: Monda	/, October	22 2018, 12:09:22 F	'M ET)			
🛡 Messages	Commitment					\$33,0	00					
🛗 Auction Schedule	Net Commitme	ent				\$33,0 \$24,7	50	Minimum Requir	ed Activity		80,000	Bidding Units
🕹 Downloads	Discount - Cap					\$8,2		Activity Below Minimum	Required /	Activity By		Bidding Units Bidding Units
🖨 Auction Info	Discount - Unc Market Discou Market Discou	nt - Capped					\$0 (Current Eligibility		curry by		Bidding Units N/A
	Waivers Withdrawal Ro	unds					2↓ I 2	Eligibility Next R	ound		100,000	Bidding Units
	Item	Description	Bidding Units	Bid Amount	Net Bid Amount	Action				Placed By	Timestamp	
	filter	filter	filter	filter	filter	filter				filter	filter	
Logged in as: Shesa Bidder	WW-GEN007	Florida 1	25,000	\$33,000	\$24,750	entered round	with PW	/B at \$33,000 [ne	t: \$24,750]	Shesa Bido	ler October 22 2018, 1	1:59:58 AM ET
Lock Screen												
<u>Logout</u>												
© 2000-2018 by <u>Power Auctions LLC.</u>												

9.2. Confirmation

The Confirmation screen displays the actions that will be processed by the bidding system at the close of the round. Unlike the My Actions screen, the Confirmation screen does not include any actions that were undone, such as removing a bid. This screen may also be accessed by clicking the <u>Confirmation</u>

(Print) link in the Place Bids screen. In addition to the current round, confirmations for past rounds can be accessed by clicking on the "Filter" drop-down box containing round numbers.

Auction 1 Sample Auction			Individual Bidder	Round	Stage 1 [80%]	^{Waivers} 2↓	Withdrawals 2	50	2 ends in: D:00 nsubmitted bids!	12:10 PM ET 10/22/2018
\$ Place Bids	Round Summary -	Confirmation								Print
-∕γ- Activity	My Actions Confirm	ation								
Round Summary			(2)							
Posted Results	Filter: Round 2 -		(Generated: Wedn	esday, Septi	ember 26 2018, 3:38	5:23 PM ET)				
Messages										
🛗 Auction Schedule	Commitment Net Commitment			07,000 80,250	Minimum Re	ouired Ac	tivity		80 000 F	Bidding Units
🕹 Downloads	Discount - Capped		5	\$26,750	Activity				75,000 E	Bidding Units
Auction Info	Discount - Uncapped Market Discount - Capp	oed	\$	\$26,750 \$0			ired Activity B	у		Bidding Units
	Market Discount - Unca			\$0	Current Eligi Eligibility Re	· ·			100,000 E	Bidding Units N/A
	Waivers			2↓	Eligibility Ne	xt Round			100,000 E	Bidding Units
	Withdrawal Rounds			2						
	Item	Description	Biddir	g Units	Bid	Amount	Net B	id Amount	Bid Type	
	filter	filter	filter		filter		filter		filter	
	WW-GEN007	Florida 1		25,000		\$33,000		\$24,750	stay	
Logged in as: Shesa Bidder	WW-GEN008	Georgia 1		50,000		\$74,000		\$55,500	stay	
Lock Screen										
Logout										
© 2000-2018 by Power Auctions LLC.										

9.2.1. Capped Discounts on Round Summary

There may be a cap on the total discount for all licenses that a bidder that has claimed eligibility for a small business bidding credit (or a rural service provider bidding credit) may receive—an overall small business (or rural service provider) bidding credit cap. In addition, some licenses may be subject to a further market-based small business (or rural service provider) bidding credit cap.

Once bidding credits are capped for a bidder, a <u>Capped Discount</u> link as shown in Figure 50 will be displayed on the Place Bids screen below the Net Commitment amount. Clicking on the link directs the bidder to the Round Summary Confirmation screen.

C Auction 1 Sample Auction		Bidding Company	Round 3	Stage 1 [80%]	Waivers 3	Withdrawals 2	Round 3 (50:0	02:10 PM E 10/22/2018
Place Bids My Items Outbid PWB [0]	Net Commitment \$344,000	Activity 100,000		Requireme 80,000			Eligibility 100,000	nit Bids mation (Print)
•FCC Held [5] Create Watchlist	<u>Capped Discount</u>	Your activity requirement is me	t. You will n	naintain your elig	gibility in th	e next round.		

Figure 50: Capped Discount link on Place Bids screen

Information about whether any discount caps would be reached during the round are found on both Round Summary screens. The hypothetical bidder as shown in Figure 50 and Figure 51 has an overall small business bidding credit that is capped at \$50,000, and some of the licenses it is qualified to bid on are also subject to a market-based small business bidding credit cap of \$25,000. Figure 51 shows the Confirmation screen. The "Discount" entries refer to the overall bidding credit caps, which the bidder has reached. The "Market Discount" entries refer to the market-based discount caps, which the bidder has also reached.

Auction 1 Sample Auction			Bidding Company	Round	Stage 1 [80%]	Waivers 3	Withdrawals 2		3 ends in: 0:00	02:10 PM ET 10/22/2018
\$ Place Bids	Round Sum	nmary - Confirmati	on							Print
-/- Activity	My Actions	Confirmation								
Round Summary			(Generate	d: Monday, Oct	ober 22 2018, 2:09:3	6 PM FT)				
O Posted Results			Net commitment reflects				he bidding			
Messages			credit cap is not reflected	d in the per-iter	m net bid amounts	displayed	on screen.			
🛱 Auction Schedule	Filter: Round 3	3 -								
🕁 Downloads										
🚔 Auction Info	Commitmer Net Commi			\$394,000 \$344,000	Minimum Re	auired Ac	tivity		80.000	Bidding Units
	Discount - 0			\$50,000	Activity		ired Activity By			Bidding Units
	Discount - U Market Disc	Jncapped count - Capped		\$59,100 \$25,000	Current Eligit		ITEU ACTIVITY BY	/	100 000	Bidding Units
	Market Disc	count - Uncapped		\$28,950	Eligibility Re	duction				N/A
	Waivers Withdrawal	Bounds		3 2	Eligibility Ne	xt Round			100,000	Bidding Units
	minururu	noundo		2						
	ltem	Description	Bio	dding Units	Bid	Amount	Net Bi	d Amount	Bid Type	
Logged in as: Hesa Bidder	filter	filter	filter		filter		filter		filter	
Lock Screen	WW-GEN0	01 Alabama 1		50,000	\$	193,000		\$164,050	bid	
Logout	WW-GEN0	08 Georgia 1		50,000	\$	201,000		\$170,850	bid	
© 2000-2018 by Power Auctions LLC.										

Figure 51: Discount information on Round Summary screen

10. Posted Results

When a round ends ABS calculates the results of bidding in the round. To view round results, click on the <u>Posted Results</u> link on the navigation bar. The Posted Results screen has two tabs: My Bid Result and Last Posted Round shown in Figure 52.

10.1. My Bid Result

My Bid Result displays your results from any completed round (Figure 52). The upper portion of the screen shows your status (commitment, waiver, withdrawal, activity and eligibility). The lower table shows the status of the licenses on which you are qualified to bid. Filter options can narrow the data in various ways to show customized information. Filtering by round and watchlist can be done using the "Filters" drop-down boxes. Additional filtering can be done using the filter boxes under the column headers.

PWB amounts for all licenses with a PWB are shown as well as the Net PWB Amount for the licenses for which the bidder is the PW Bidder.

Auction 1 Sample Auction			Bidder Th	ree Round	Stage 1 [80%]	Waivers Withdrawals 3 1	Round 3 ends ir 50:00	02:10 PM ET 10/22/2018
\$ Place Bids	Posted Results	- My Bid Res	ult					Print
-∕γ- Activity	My Bid Result	Last Posted Round						1 mile
E Round Summary								
Posted Results	Filters: Round 2 •	My Items -		ilter by ro	und	8 PM ET)		
🛡 Messages	Tintera. Hound 2	My Items	ar	nd/or watc	hlist			
🛗 Auction Schedule	_				Minimum Rec	quired Activity		Bidding Units
🕹 Downloads	Total PWB Amou Total Net PWB A			\$7,400 \$7,400	Activity Below Minim	um Required Activity By		Bidding Units Bidding Units
Auction Info	Waivers Remaini	-		3	Current Eligib			Bidding Units
	Withdrawal Roun	ids Remaining		Filter col	Eligibility Red	und		Bidding Units Bidding Units
	Items			Filler Col	umns ner	e		
	Item	Description	Bidding Units	My Bid Result	PW Bidder	PWB Amount	Net PWB Amount	MAB (R3)
	filter	filter	filter	filter	filter	filter		filter
Logged in as:	WW-GEN001	Alabama 1	50,000	no bid	*	\$117,000	*	\$137,000
Ima Bidder	WW-GEN002	Alaska 1	25,000	no bid	FCC			\$25,000
Lock Screen	WW-GEN003	Arizona 1	15,000	no bid	FCC			\$15,000
Logout	WW-GEN004	Arkansas 1	5,000	PWB	Bidder Three	\$7,400	\$7,400	\$8,500
	WW-GEN005	California 1	10,000	Withdrawn	FCC			\$10,000
	WW-GEN006	Colorado 1	20.000	no bid	FCC			\$20,000

Figure 52: My Bid Result tab

10.2. Capped Discounts on Posted Results

After processing and posting the round, the same table with updated information is shown on the Posted Results screen. In the example below, the bidder was outbid for one license for which it has a bidding credit. Note that the caps are not reached.

Auction 1 Sample Auction			Bidding Corr	npany Round	Stage 1 [80%]	Waivers 3	Withdrawals 2	Round 3 ends i 50:00	in: 02:10 PM ET 10/22/2018
\$ Place Bids	Posted Results	- My Bid Resu	ılt						Print
-\- Activity	My Bid Result	Last Posted Round							
Round Summary									
Posted Results	Filters: Round 2 •	My Items •	(Gener	rated: Wednesday, Sept	ember 26 2018, 4:18:	37 PM ET)			
🛡 Messages									
🛗 Auction Schedule	Total PWB Amou Total Net PWB Ar			\$238,000 \$202,300	Minimum Rec	uired Acti	vity	80.00	00 Bidding Units
🕹 Downloads	Discount - Cappe	d		\$35,700	Activity				00 Bidding Units
🖨 Auction Info	Discount - Uncap Market Discount -			\$35,700 \$17,550	Below Minimu Current Eligib		ed Activity By	100.00	N/A 00 Bidding Units
	Market Discount			\$17,550	Eligibility Red	uction			N/A
	Waivers Remainir Withdrawal Roun	-		3 2	Eligibility Nex	t Round		100,00	00 Bidding Units
	Items	,							
	Iterns							Net PWB	
	Item	Description	Bidding Units	My Bid Result	PW Bidder		PWB Amount	Amount	MAB (R3)
Logged in as: Hesa Bidder	filter	filter	filter	filter	filter	filt	er	filter	filter
Lock Screen	WW-GEN001	Alabama 1	50,000	PWB	Bidding Comp	any	\$117,000	\$99,450	\$137,000
Logout	WW-GEN002	Alaska 1	25,000	no bid	FCC				\$25,000
Logoar	WW-GEN003	Arizona 1	15,000	no bid	FCC				\$15,000
© 2000-2018 by Power Auctions LLC.	WW-GEN004	Arkansas 1	5,000	no bid	*		\$7,400	*	\$8,500



10.3. Last Posted Round

Last Posted Round gives the status of the auction after the last posted round as shown in Figure 54. The top portion of the screen shows the total of all PWB amounts for the round, the dollar and percentage changes, the stage transition percentage, the number of new bids, withdrawals, proactive waivers, the number of licenses with PWBs, and the number of FCC-held licenses.

The lower portion of the screen breaks the information down according to licenses. This screen also shows whether any PWBs were withdrawn for a given license.

Figure 54: Last Posted Round tab

Auction 101 Auction 1			Bidding Com	ipany Round 3		aivers Withdrawals	Round 3 ends in 50:00	n: 11:01 AM 10/22/201
\$ Place Bids	Posted Result	s - Last Posted	Round					Print
-∕γ- Activity	My Bid Result	Last Posted Round						
🖾 Round Summary								
Posted Results	l ———		(Ger	nerated: Thursday, Octob	er 25 2018, 11:57:34 AM	ET)		
Messages	Auction Total P Dollar change	3		\$80,000 (\$5,000)	New Bids Withdrawals Proactive Waivers	3		1 Bid 1 Bid Yes
Auction Schedule	Percent chan	·		-5.88%	Items with PWBs			3
Downloads	Stage Transition	n Percentage		2.22%	FCC-held Items			6
	Licenses	Description	Bidding Units	Withdrawn Bids	PW Bidder	PWB Amount	Net PWB Amount	MAB (R3)
	filter	filter	filter	filter	filter	filter	filter	filter
	WW-GEN001	Alabama 1						Titter
	ILL OF LEVEL	Alabama I	50,000	Ν	FCC			\$50,000
	WW-GEN002	Alaska 1		N N	FCC FCC	•	-	
			,			•	-	\$50,000
Logged in as:	WW-GEN002	Alaska 1	25,000 15,000	N	FCC	- - \$5,000	- - - *	\$50,000 \$25,000
Hesa Bidder	WW-GEN002 WW-GEN003	Alaska 1 Arizona 1	25,000 15,000	N N N	FCC FCC	- - \$5,000 -		\$50,000 \$25,000 \$15,000
	WW-GEN002 WW-GEN003 WW-GEN004	Alaska 1 Arizona 1 Arkansas 1	25,000 15,000 5,000	N N N Y	FCC FCC *	- - \$5,000 -	*	\$50,000 \$25,000 \$15,000 \$5,800
Hesa Bidder	WW-GEN002 WW-GEN003 WW-GEN004 WW-GEN005	Alaska 1 Arizona 1 Arkansas 1 California 1	25,000 15,000 5,000 10,000	N N N Y N	FCC FCC * FCC	- - \$5,000 - - \$25,000	*	\$50,000 \$25,000 \$15,000 \$5,800 \$10,000
Hesa Bidder	WW-GEN002 WW-GEN003 WW-GEN004 WW-GEN005 WW-GEN006	Alaska 1 Arizona 1 Arkansas 1 California 1 Colorado 1	25,000 15,000 5,000 10,000 20,000	N N N Y N	FCC FCC * FCC FCC	-	* - -	\$50,000 \$25,000 \$15,000 \$5,800 \$10,000 \$20,000

11. Downloads

The Downloads screen has four tabs, as illustrated in Figure 55.

Figure 55: Download tabs

Auction 101 Auction 1		Individual Bidder	Round 31	Stage [80%]	Waivers ┨↓	Withdrawals 2	Round 3 ends in: 50:00	11:01 AM ET 10/22/2018
\$ Place Bids	Downloads - My Bids/Status							
-\- Activity	My Bids/Status Current Prices All	Posted Bids/Status Oth	er 🗸	Do	wnload	tabs		
🖾 Round Summary	Filters: Round 1 - Filter b	by round						
O Posted Results	There is a second secon	Jy Tounu						
🛡 Messages								
🛗 Auction Schedule	i 🦲 🔜 « My Bids							
Downloads	💼 💼 « My New Bids							
Auction Info	📄 📄 « My Withdrawn Bids							
	🧓 📄 « My Bid Results							
	a 🦲 💩 « My Provisionally Winnin	ng Bids						
	💼 📄 « My Item Status							
	idder Status 👜 🤹 🦓							
Logged in as: Shesa Bidder	💼 📠 « My Actions (Audit Log)							
Lock Screen	Note:							
Logout	 To download a file, click on one of the icons al CSV icon a to download a comma-separated w 				eadsheet s	oftware, click or	the XLS icon <u></u> . Otherwise	e, click on the
© 2000-2018 by Power Auctions LLC.								

The My Bids/Status and All Posted Bids/Status tab files can be filtered by round.

The table below shows the files that are available on each tab during the auction.⁵

Table 3: Downloads screen tabs and files

My Bids/Status	Current Prices	All Posted Bids/Status	Other
My Bids	Current Minimum Acceptable Bids	All New Bids	Auction Summary
My New Bids	My Bids Upload (with current prices)	All Withdrawn Bids	Round Summary
My Withdrawn Bids		All Provisionally Winning Bids	Items Info
My Bid Results		All Item Status	Pricing Formulas
My Provisionally Winning Bids			
My Item Status			
My Bidder Status			
My Actions (Audit Log)			

⁵ Additional files will be available once the FCC publishes the results of the auction.

Each report is available in comma-separated-values (.csv) format and in Excel (.xls) format. The first row of each file is a header that contains the field names. To download a particular file, click on the corresponding icon and follow the instructions in your browser.

The download files contain information that is consistent with the information policy of the auction. For example, you will be able to see a list of all bids placed in a round by downloading the All New Bids file after that round has been posted. However, you will not be able to see the identity of other bidders who placed bids. Bids pertaining to other bidders will be denoted by an asterisk (*) for fields that are strings and null for fields that are numeric (e.g., integer or dollar).⁶

⁶ The files will contain the identity of other bidders once the FCC publishes the results of the auction.

11.1. My Bids/Status Tab

11.1.1. My Bids

The My Bids report lists all the bids you submitted for the selected round. Note that not all examples in the specifications below are relevant for the My Bids file, as the specifications also apply to other files (My New Bids, My Withdrawn Bids, All New Bids, All Withdrawn Bids). In the following table and in the tables for other downloads, multiple examples are provided for some fields (e.g., the bidder field in all files, and the new_bids and tied_bids fields in the My Item Status file). *Notes about a field are italicized*.

File name: My-Bids-r###.csv

Field	Description	Data Type	Your Bids ⁷	Other Bidders' Bids ⁸
auction_id	FCC identifier for this auction	String {120}	101	(same)
round	Round number	Integer	11	(same)
bidder	Name of qualified bidder	String {150}	Bidding Company	*
			"Service Provider, Inc"	
frn	FCC Registration Number of this bidder	String [09] {10}	"0123456789"	*
item	Unique ID for the license	String {9}	C06029-L1	(same)
item_description	Description of the license	String {150}	"Kern, CA"	(same)
bidding_units	Unit of measure associated with the licenses being auctioned, related to activity and eligibility	Integer	35700	(same)

⁷ Applies to My Bids, My New Bids, My Withdrawn Bids, All New Bids, and All Withdrawn Bids for bids placed by you.

⁸ Applies to All New Bids and All Withdrawn Bids for bids placed by other bidders.

Field	Description	Data Type	Your Bids ⁷	Other Bidders' Bids ⁸
bid_type	Type of bid	String [bid stay withdraw]	bid = a new bid stay = no new bid on your PWB (<i>i.e., not raising your own bid</i>) withdraw = withdraw a PWB	bid = a new bid withdraw = withdraw a PWB
bid_amount	The dollar amount entered for the license	Dollar	55000 If withdrawal, gross amount of withdrawn bid	(same)
bidding_credit	Bidding credit percentage	Integer	0 (no credit), 15 (15%), 25 (25%)	Null
net_bid_amount	Net Price of Bid (applying bidding credit, not taking bidding credit caps into account)	Dollar	46750 If withdrawal, net price of withdrawn bid	Null
increments_of_bid	Option number for the bid	Integer	1 = minimum acceptable bid for a round	1 = minimum acceptable bid for a round
			2-9 = Additional bid amounts higher than the minimum acceptable bid	2-9 = Additional bid amounts higher than the minimum acceptable bid
			Null for bid_type = stay or withdraw	Null for bid_type = withdraw
bid_round	Round number that the bid was entered	Integer	12 Will be the original round that the bid was entered for bid_type = stay or withdraw	12 Will be the original round that the bid was entered for bid_type = withdraw

Field	Description	Data Type	Your Bids ⁷	Other Bidders' Bids ⁸
selection_number	Random number for tie- breaking purposes. A number between 0 and 1 with 15 digits accuracy, represented as a string in the downloads to preserve trailing 0s	String {17}	"0.123456789012345" Null for bid_type = stay or withdraw Selection number is not available for bids pertaining to an active round	"0.123456789012345" Null for bid_type = withdraw Selection number is not available for bids pertaining to an active round
block	Identifies the frequency block of the license	String {2}	L1	(same)
population	Population of the geographic area of the license	Integer	839631	(same)
bandwidth	The amount of spectrum of the license in megahertz	String	425 MHz	(same)
market	Identifies the geographic area of the license	String {6}	C06029	(same)
market_based_smal l_business_bidding_ credit_cap	Indicates whether the license is subject to the market-based small business bidding credit cap	String [Y N]	Y = yes N = no	(same)
market_based_rural _bidding_credit_cap	Indicates whether the license is subject to the market-based rural bidding credit cap	String [Y N]	Y = yes N = no	(same)

11.1.2. My New Bids

This is a subset of the My Bids file displaying only the new bids placed by the bidder each round. The fields are the same as for the My Bids file.

File name: My-New-Bids-r###.csv

(### = round number — e.g., My-New-Bids-r003.csv)

11.1.3. My Withdrawn Bids

This is a subset of the My Bids file displaying only the withdrawn bids placed by the bidder during the round. The fields are the same as for the My Bids file. Not available in all auctions.

File name: My-Withdrawn-Bids-r###.csv
(### = round number — e.g., My-Withdrawn-Bids-r003.csv)

11.1.4. My Bid Results

This download lists the results of all your bids from a given round (including stay bids and withdrawals). This report is available after round results have been processed and posted. Note that not all examples in the specifications below are relevant for the My Bid Results file, as the specifications also apply to other files (My Provisionally Winning Bid, All Provisionally Winning Bids).

File name: My-Bid-Results-r###.csv

(### = round number — e.g., My-Bid-Results-r003.csv)

Field	Description	Data Type	Your Bid Results ⁹	Other Bidders' Bid Results ¹⁰
auction_id	FCC identifier for this auction	String {120}	101	(same)
round	Round number for which this file was generated	Integer	11	(same)
item	Unique ID for the license	String {9}	C06029-L1	(same)
item_description	Description of the license	String {150}	"Kern, CA"	(same)
bidding_units	Unit of measure associated with the licenses being auctioned, related to activity and eligibility	Integer	35700	(same)

⁹ Applies to My Bid Results, My Provisionally Winning Bids, and All Provisionally Winning Bids for bids placed by you.

¹⁰ Applies to All Provisionally Winning Bids for bids placed by other bidders.

Field	Description	Data Type	Your Bid Results ⁹	Other Bidders' Bid Results ¹⁰
bidder	Name of qualified bidder	String {150}	Bidding Company	*
			"Service Provider, Inc"	
frn	FCC Registration Number of this bidder	String [09] {10}	"0123456789"	*
bid_round	Round number that the bid was	Integer	12	12
	entered		The original round that the bid was entered for bid_type = withdraw or stay	The original round that the bid was entered for bid_type = stay
bid_result	Result of the bid	String [PWB outbid withd	PWB = new or stay bid was the provisionally winning bid	PWB = new or stay bid was the provisionally winning bid
		rawn]	outbid = for a new or stay bid, another bidder became the PW bidder	
			withdrawn = the PWB was withdrawn	
bid_amount	The dollar amount entered for	Dollar	55000	55000
	the license		lf withdrawal, gross amount of withdrawn bid	
bidding_credit	Bidding credit percentage	Integer	0 (no credit), 15 (15%), 25 (25%)	Null
net_bid_amount	Net price of bid (applying bidding credit, not taking bidding credit caps into account)	Dollar	46750	Null
net_pwb_amount	Amount of PWB after bidding credit is applied, taking into account bidding credit caps	Dollar	48002 Null when bid_result = outbid, withdrawn, or tied- not PWB	Null

Field	Description	Data Type	Your Bid Results ⁹	Other Bidders' Bid Results ¹⁰
effective_pwb_bid ding_credit	The actual bidding credit percentage after taking into account bidding credit caps Calculated as (1- (net_pwb_amount/bid_amoun t)*100)	Decimal	12.72 Calculated to 2 decimal places	Null
block	Identifies the frequency block of the license	String {2}	L1	(same)
population	Population of the geographic area of the license	Integer	839631	(same)
bandwidth	The amount of spectrum of the license in megahertz	String	425 MHz	(same)
market	Identifies the geographic area of the license	String {6}	C06029	(same)
market_based_sma II_business_bidding _credit_cap	Indicates whether the license is subject to the market-based small business bidding credit cap	String [Y N]	Y = yes N = no	(same)
market_based_rur al_bidding_credit_c ap	Indicates whether the license is subject to the market-based rural bidding credit cap	String [Y N]	Y = yes N = no	(same)

11.1.5. My Provisionally Winning Bids

This is a subset of the My Bid Results file, showing only your provisionally winning bids. The fields are the same as for the My Bid Results file.

File name: My-Provisionally-Winning-Bids-r###.csv

(### = round number — e.g., My-Provisionally-Winning-Bids-r003.csv)

11.1.6. My Item Status

The My Item Status download provides details about license status, including the minimum acceptable bid, provisionally winning bid, provisionally winning bidder, and number of bids. Note that not all examples in the specifications below are relevant for the My Item Status file, as the specifications also apply to another file (All Item Status).

File name: My-Item-Status-r###.csv

(### = round number — e.g., My-Item-Status-r003.csv)

Field	Description	Data Type	You are PW Bidder	Another Bidder is PW Bidder	FCC is PW Bidder
auction_id	FCC identifier for this auction	String {120}	101	(same)	(same)
round	Auction round number	Integer	11	(same)	(same)
item	Unique ID for the license	String {9}	C06029-L1	(same)	(same)
item_description	Description of the license	String {150}	"Kern, CA"	(same)	(same)
bidding_units	Unit of measure associated with the licenses being auctioned, related to activity and eligibility	Integer	35700	(same)	(same)
new_bids	Number of new bids submitted by the bidder in the current round	Integer	0 4	0 5	0
tied_bids	Number of tied bids at the highest price	Integer	0 6	0 3	Null
pw_bidder	Provisionally winning bidder Name	String {150}	Bidding Company "Service Provider, Inc"	*	FCC
pw_bidder_frn	FCC Registration Number of the provisionally winning bidder	String [09] {10}	"0123456789"	*	"9999999999"

Field	Description	Data Type	You are PW Bidder	Another Bidder is PW Bidder	FCC is PW Bidder
pwb_amount	Amount of the PWB before any bidding credit is applied	Dollar	878000	878000	0
bidding_credit	Bidding credit percentage	Integer	0 (no credit), 15 (15%), 25 (25%)	Null	Null
net_pwb_amount	Amount of the PWB after applying the bidding credit, if any, taking into account bidding credit caps	Dollar	800000	Null	0
round_of_pwb	Round in which the PWB was placed	Integer	3	3	0 if the license has never received a bid
					9 if the license was withdrawn in round 9 and FCC-held because of the withdrawal
increments_of_pwb	Number of bid increments selected by the bidder	Integer	1 = minimum acceptable bid for a round	1 = minimum acceptable bid for a round	Null
			2-9 = additional bid amount (<i>higher</i> <i>than minimum</i> <i>acceptable bid</i>)	2-9 = additional bid amount (higher than minimum acceptable bid)	
date_of_pwb	Date the PWB was placed	Date	yyyy-mm-dd	yyyy-mm-dd	yyyy-mm-dd if FCC-held because of a withdrawal Null if the license never received a bid

Field	Description	Data Type	You are PW Bidder	Another Bidder is PW Bidder	FCC is PW Bidder
previous_pw_bidde r	Bidder name of previous provisional winning bidder	String {150}	* = another bidder was the previous PW bidder FCC = license was FCC-held because of a withdrawal Your bidder name (e.g. "Service Provider, Inc") if you were the PW bidder and you increased your bid and are still the PW bidder Null if no previous PW bidder	* = another bidder was the previous PW bidder FCC = license was FCC-held because of a withdrawal Your bidder name (e.g. "Service Provider, Inc") if you were the PW bidder Null if no previous PW bidder	* = another bidder was the previous PW bidder Your bidder name (e.g. "Service Provider, Inc") if you were the PW bidder and you withdrew the PWB Null if no previous PW bidder

Field	Description	Data Type	You are PW Bidder	Another Bidder is PW Bidder	FCC is PW Bidder
previous_pw_bidde r_frn	FRN of previous provisionally winning bidder	String [09] {10}	* = another bidder was the previous PW bidder	* = another bidder was the previous PW bidder	* = another bidder was the previous PW bidder
			"99999999999" if it was FCC-held because of a withdrawal Your FRN ("0123456789") if you were the PW bidder and you increased your bid and are still the PW bidder Null if no previous PW bidder	"99999999999" if it was FCC-held because of a withdrawal Your FRN ("0123456789") if you were the PW bidder Null if no previous PW bidder	Your FRN ("0123456789") if you were the PW bidder and you withdrew the PWB Null if no previous PW bidder
previous_pwb_amo unt	Amount of the previous PWB before any bidding credit is applied	Dollar	878000 0 if it was FCC-held because of a withdrawal	878000 0 if it was FCC-held because of a withdrawal	878000 Null if no previous PW bidder
			Null if no previous PW bidder	Null if no previous PW bidder	

Field	Description	Data Type	You are PW Bidder	Another Bidder is PW Bidder	FCC is PW Bidder
previous_pwb_biddi ng_credit	Previous provisionally winning bidder's bidding credit percentage for this license, not taking into account bidding credit caps	Integer	0 (no credit), 15 (15%), 25 (25%) if you were the PW bidder and you increased your bid and are still the PW bidder Null if another bidder was the previous PW bidder Null if it was FCC-held because of a withdrawal Null if no previous PW bidder	0 (no credit), 15 (15%), 25 (25%) if you were the PW bidder Null if another bidder was the previous PW bidder Null if it was FCC-held because of a withdrawal Null if no previous PW bidder	0 (no credit), 15 (15%), 25 (25%) if you were the previous PW bidder and you withdrew the PWB Null if another bidder was the previous PW bidder and withdrew the PWB Null if no previous PW bidder

Field	Description	Data Type	You are PW Bidder	Another Bidder is PW Bidder	FCC is PW Bidder
previous_net_pwb_ amount	Amount of the previous PWB after applying the bidding credit, if any, taking into account bidding credit caps	Dollar	860000 Amount of the previous PWB after applying the bidding credit, if any, taking into account bidding credit caps, if you were the PW bidder and you increased your bid Null if another bidder was the previous PW bidder 0 if the license was FCC-held because of a withdrawal Null if no previous PW bidder	860000 Amount of the previous PWB after applying the bidding credit, if any, taking into account bidding credit caps, if you were the previous PW bidder Null if another bidder was the previous PW bidder 0 if the license was FCC-held because of a withdrawal Null if no previous PW bidder	860000 Amount of the previous PWB after applying the bidding credit, if any, taking into account bidding credit caps, if you were the previous PW bidder and withdrew the PWB Null if another bidder was the previous PW bidder and withdrew the PWB Null if no previous PW bidder
round_of _previous_pwb	Round number that the previous PWB was placed as a new bid (does not include stay bids)	Integer	2 Null if no previous PW bidder	(same)	(same)

Field	Description	Data Type	You are PW Bidder	Another Bidder is PW Bidder	FCC is PW Bidder
item_closed	Indicates whether bidding has closed for the license	String [Y N]	Y = bidding for the license has closed	N	N
			N = bidding for the license has not closed		
			The value for all licenses will be "N" until bidding in the auction concludes		
			At end of auction, the value for all licenses will be "Y" even if FCC held		
block	Identifies the frequency block of the license	String {2}	L1	(same)	(same)
population	Population of the geographic area of the license	Integer	839631	(same)	(same)
bandwidth	The bandwidth of the license in megahertz	String	425 MHz	(same)	(same)
market	Identifies the geographic area of the license	String {6}	C06029	(same)	(same)
market_based_smal l_business_bidding_ credit_cap	Indicates whether the license is subject to the market-based small business bidding credit cap	String [Y N]	Y N	(same)	(same)
market_based_rural _bidding_credit_cap	Indicates whether the license is subject to the market-based rural bidding credit cap	String [Y N]	Y N	(same)	(same)

11.1.7. My Bidder Status

This download provides details about your current status, including activity, waiver and withdrawal counts, and total bid amounts.

File name: My-Bidder-Status-r###.csv

(### = round number — e.g., My-Bidder-Status-r003.csv)

Field	Description	Data Type	Examples/Notes
auction_id	FCC identifier for this auction	String {120}	101
round	Auction round number	Integer	11
bidder	Name of qualified bidder	String {120}	Bidding Company
			"Service Provider, Inc"
frn	FCC Registration Number of the bidder	String [09] {10}	"0123456789"
bidding_credit_type	Indicates the type of bidding credit the bidder claimed eligibility for, if any	String [Rural Small Business] {014}	<i>If "Rural" or "Small Business" a bidding credit cap and a market-based cap applies</i>
			Null if bidder has no bidding credit
eligibility	The bidder's eligibility in bidding units, which is the maximum number of bidding units on which a bidder may submit bids	Integer	800000
required_activity	Minimum number of bidding units the bidder must be active on in the current round to meet its activity requirement	Integer	760000
activity	The sum of the bidding units associated with licenses covered by the bidder's new bids in the round plus its provisionally winning bids from the previous round	Integer	3434000
below_required_activity	If activity is < required_activity, then below_required_activity = required_activity minus activity; otherwise zero	Integer	4166000 0

Field	Description	Data Type	Examples/Notes
new_bids	Number of new bids submitted by the bidder in the round	Integer	1
stay_bids	Number of stay bids submitted by the bidder in the current round	Integer	7
withdrawn_bids	Number of PWBs withdrawn by the bidder in the round	Integer	0
commitment	Total dollar amount of new bids and PWBs, less any PWBs that are withdrawn in the round	Dollar	40983539
net_commitment	Calculated as commitment – commitment_discount (taking into account bidding credit caps)	Dollar	40968979
commitment_discount	The smaller of the bidding credit discount cap for this type of bidder (bidding_credit_type) and the bidding credit discount for all of the bidder's new bids and PWBs	Dollar	14560 Null if bidder has no bidding credit
commitment_discount_un capped	The total bidding credit discount without any bidding credit cap applied; sum of (bid_amount * bidding credit) for (1) new bids that are not withdrawals and (2) stay bids	Dollar	18882 Null if bidder has no bidding credit

Field	Description	Data Type	Examples/Notes
commitment_market_disc ount	The smaller of the market-based bidding credit discount cap for this type of bidder (bidding_credit_type) and the bidding credit discount for all of the bidder's new bids and PWBs for licenses that are subject to the market-based cap The licenses that are subject to the market- based cap are defined by small_business_market_bidding_credit_cap or rural_market_bidding_credit_cap	Dollar	10000 Null if bidder has no bidding credit
	The market-based bidding credit discount is calculated as follows: sum of (bid_amount * bidding credit) for (1) new bids that are not withdrawals and (2) stay bids		
commitment_market_disc ount_uncapped	The bidding credit discount for all licenses that are subject to the market-based cap The licenses that are subject to the market- based cap are defined by small_business_market_bidding_credit_cap or rural_market_bidding_credit_cap The market-based bidding credit discount is calculated as follows:	Dollar	11000 Null if bidder has no bidding credit
	sum of (bid_amount * bidding credit) for (1) new bids that are not withdrawals and (2) stay bids		

Field	Description	Data Type	Examples/Notes
eligibility_result	Indicates whether the bidder met the activity requirement or what type of waiver or eligibility reduction was used	String [auto waiver proactive waiver requirement met reduce eligibility auto reduce]	auto waiver proactive waiver requirement met reduce eligibility auto reduce
eligibility_reduction	Calculated as eligibility_next_round – eligibility	Integer	0
eligibility_next_round	Eligibility next round	Integer	8000000
number_pwbs	Number of licenses for which the bidder has PWBs	Integer	23
total_pwb_amount	Total dollar amount of the bidder's PWBs, not taking into account any bidding credit	Dollar	23456000
total_net_pwb_amount	Total net dollar amount of the bidder's PWBs taking into account any bidding credit and bidding credit caps	Dollar	21567800
effective_pwb_bidding_cr edit	The actual bidding credit discount percentage after taking into account bidding credit caps Calculated as (1 – (total_net_pwb_amount / total_pwb_amount)) * 100	Decimal	21.05 0 if bidder has no bidding credit Calculated to 2 decimal places
total_pwb_amount_discou nt	The smaller of the bidding credit discount cap for this type of bidder (bidding_credit_type) and the bidding credit discount for all of the bidder's PWBs	Dollar	22000000 Null if bidder has no bidding credit
total_pwb_amount_discou nt_uncapped	The total bidding credit discount without any bidding credit cap applied; sum of (bid_amount * bidding credit) for the bidder's provisionally winning bids	Dollar	22100000 Null if bidder has no bidding credit

Field	Description	Data Type	Examples/Notes
total_pwb_amount_marke t_discount	The smaller of the market-based bidding credit discount cap for this type of bidder (bidding_credit_type) and the bidding credit discount for all of the bidder's PWBs for licenses subject to the market-based cap	Dollar	18882 Null if bidder has no bidding credit
	The licenses that are subject to the market- based cap are defined by small_business_market_bidding_credit_cap or rural_market_bidding_credit_cap		
total_pwb_amount_marke t_discount_uncapped	The bidding credit discount for all PWBs that are subject to the market-based cap The licenses that are subject to the market- based cap are defined by small_business_market_bidding_credit_cap or rural_market_bidding_credit_cap	Dollar	11000 Null if bidder has no bidding credit
pwb_bidding_units	Total number of bidding units associated with the bidder's PWBs	Integer	13400
waivers_remaining	Number of waivers remaining for the bidder	Integer	3
withdrawals_remaining	Number of withdrawal rounds remaining for the bidder	Integer	1

11.1.8. My Actions

This is a detailed account of the bidder's auction activity.

File name: My-Actions-r###.csv

(### = round number — e.g., My-Actions-r003.csv)

Field	Description	Data Type	Examples/Notes
auction_id	FCC identifier for this auction	String	101
round	Round number	Integer	11
bidder	Name of qualified bidder	String	Bidding Company
			"Service Provider, Inc"
frn	FCC Registration Number of the bidder	String [09] {10}	"0123456789"
item	Unique ID for the license	String {9}	C06029-L1
item_description	Description of the license	String {150}	"Kern, CA"
bidding_units	Unit of measure associated with the licenses being auctioned, related to activity and eligibility	Integer	35700
bid_amount	The dollar amount entered for the license	Dollar	55000 If withdrawal, gross amount of withdrawn bid
net_bid_amount	Amount of bid after applying the bidding credit, if any, not taking into account bidding credit caps	Dollar	46750
action	Descriptive text of bidding-related action	String	"placed a new bid for \$5,000"
			changed waiver count to 3 from 2
placed_by	Name of the user performing the action	String	Joe Smith
timestamp	Date and time the action was taken	Date/Time	2014-10-11 04:49:13
			yyyy-mm-dd hh:mm:ss

11.2. Current Prices Tab

11.2.1. Current Minimum Acceptable Bids

This file shows the minimum acceptable bid amounts for all licenses for a round. It is available from when the round is announced until the round is posted.

File name: Current-Minimum-Acceptable-Bids.csv

Field	Description	Data Type	Examples/Notes
auction_id	FCC identifier for this auction	String {120}	101
round	Auction round number	Integer	33
item	Unique ID for the license	String {9}	C06029-L1
item_description	Description of the license	String {150}	"Kern, CA"
bidding_units	Unit of measure associated with the licenses being auctioned, related to activity and eligibility	Integer	35700
previous_round_pwb_amount	Previous round's PWB amount	Dollar	12000 Null for Round 1, as there was no previous PWB Null if no bids have been entered for the license to date
previous_round_new_bids	Number of new bids for the license in the previous round	Integer	2 Does not include stay bids Null for Round 1, as there was no previous round

Field	Description	Data Type	Examples/ <i>Notes</i>
mab	Minimum acceptable bid for this round	Dollar	50000 For Round 1 this is the minimum opening bid (MOB)
mab_increment	Dollar increase over last round's PWB Calculated as <i>MAB</i> (this round) – PWB (last round)	Dollar	1500 <i>0 if there is no previous PWB</i>
mab_increment_percentage	Percentage increase over last round's PWB Calculated as MAB (this round) – PWB (last round)/PWB (last round)	Decimal	12.34
mab_source	Source of MAB	String [F O C]	 F = Calculated using formula O = Auction-Administrator override for MAB C = Capped
mab_rule	Type of price formula	String [S]	S = Smoothing formula
mab_floor	Minimum percentage increment when computing MAB (Floor)	Decimal	15, 15.25 Used with smoothing price formula
mab_ceiling	Maximum percentage increment when computing MAB (Ceiling)	Decimal	35, 35.25 Used with smoothing price formulas;
activity_weight	Weighting factor for activity used when computing MAB	Decimal [01]	0.55 Used with smoothing price formula
mab_percentage_without_ceilin g	Uncapped percentage that was used during calculation of this round's MAB using the following portion of the smoothing price formula: (1 + Ai) * N	Decimal	12.34
mab_formula_constant_percent age	Percentage used with constant percentage MAB	Decimal	Null

Field	Description	Data Type	Examples/Notes
mab_cap	A dollar cap on the amount by which the MAB may increase over PWB amount	Dollar	1000000 Null if not used
additional_increment_amount	Additional increment amount used to determine the additional bid amounts	Dollar	9000
additional_increment_formula_p ercentage	Percentage adopted by the FCC for calculating additional increments	Decimal	5
additional_increment_source	Source of the additional bid increment amount	String [F C]	F = Calculated using formula C = Capped
additional_increment_cap	A dollar cap on the result of the formula for calculating the additional increment amount	Dollar	1000000 Null if not used
number_additional_increments	Number of additional bid amounts	Integer	8 Does not include the MAB

11.2.2. My Bids Upload (with current prices)

This file has the same format as the My Bids Template file (Section7.5.2).

File name: My-Bids-Upload.csv

11.3. All Posted Bids/Status Tab

11.3.1. All New Bids

The file structure is the same as for the New Bids file described in Section11.1.2. The file contains all new bids placed during the round for all bidders in the auction, subject to the information disclosure policy in place for the auction.

File name: All-New-Bids-r###.csv
(### = round number — e.g., All-New-Bids-r003.csv)

11.3.2. All Withdrawn Bids

The file structure is the same as for the Withdrawn Bids file described in Section11.1.3. The file contains all withdrawn bids placed during the round for all bidders in the auction, subject to the information disclosure policy in place for the auction.

File name: All-Withdrawn-Bids-r###.csv
(### = round number — e.g., All-Withdrawn-Bids-r003.csv)

11.3.3. All Provisionally Winning Bids

The file structure is the same as for the Provisionally Winning Bids file described in Section 11.1.5. The file contains all provisionally winning bids placed during the round for all bidders in the auction, subject to the information disclosure policy in place for the auction.

File name: All-Provisionally-Winning-Bids-r###.csv (### = round number — e.g., All-Provisionally-Winning-Bids-r003.csv)

11.3.4. All Item Status

The file structure is the same as for the Item Status file described in Section 11.1.6.

File name: All-Item-Status-r###.csv
(### = round number — e.g., All-Item-Status-r003.csv)

11.4. Other Tab

11.4.1. Auction Summary

This report offers high-level summary of the auction.

File name: Auction-Summary.csv

Field	Description	Data Type	Examples/Notes
auction_id	FCC identifier for this auction	String {120}	101
auction_description	Name of the auction	String {130}	28 GHz
rounds	Number of rounds completed	Integer	123
date_opened	Date the auction commenced	Date	yyyy-mm-dd
date_closed	Date the auction concluded	Date	yyyy-mm-dd; if the auction is closed
			Null if the auction is open
bidding_days	Number of days with bidding rounds to date	Integer	63 days
total_pwb_amount	Total dollar amount of PWBs, not taking into account any bidding credits	Dollar	206300000
total_net_pwb_amount	Total of net provisionally winning bid amounts, taking into account bidding credits and bidding credit caps	Dollar	Null
pw_bidders	Number of winning bidders	Integer	Null
qualified_bidders	Number of bidders that qualified to participate in the auction	Integer	100
items_with_pwbs	Number of licenses with provisionally winning bids	Integer	405
fcc_held_items	Number of licenses without provisionally winning bids	Integer	3
total_items	Number of licenses in the auction	Integer	408

Field	Description	Data Type	Examples/Notes
item_type	Type of items offered for bid during the auction	String {130}	License
small_business_bidding_cr edit_cap_amount	A dollar cap on the bidding credits for small business bidders	Dollar	2500000
rural_bidding_credit_cap_a mount	A dollar cap on the bidding credits for rural bidders	Dollar	1000000
small_business_bidding_cr edit_market_cap_amount	A dollar cap on the bidding credits for small business bidders in specific markets	Dollar	1000000
rural_bidding_credit_mark et_cap_amount	A dollar cap on the bidding credits for rural bidders in specific markets	Dollar	Null Because the rural service provider bidding credit cap is equal to the market-based rural service provider bidding credit cap, this value is set to null.

11.4.2. Round Summary

The round summary file offers a high-level summary of each round, and it is only available after the round has been posted.

File name: Round-Summary.csv

Field	Description	Data Type	Examples/Notes
auction_id	FCC identifier for this auction	String {120}	101
round	Auction round number	Integer	11
round_start_time	Date and time the round started	Date/Time	2014-10-27 14:16:53
			yyyy-mm-dd hh:mm:ss
round_stop_time	Date and time the round ended	Date/Time	2014-10-27 14:16:53
			yyyy-mm-dd hh:mm:ss
total_pwb_amount	Total dollar amount of PWBs, not taking into account any bidding credits	Dollar	2063000000

Field	Description	Data Type	Examples/ <i>Notes</i>
dollar_change_in_total_pw b_amount	total_pwb_amount minus total_pwb_amount of previous round	Dollar	61890000
percent_change_in_total_ pwb_amount	dollar_change_in_total_pwb_amount divided by total_pwb_amount of previous round	Decimal	12.34 (12.34%); -1.56 (-1.56%) Null for Round 1
total_net_pwb_amount	Total of net provisionally winning bid amounts taking into account bidding credits and bidding credit caps	Dollar	Null
dollar_change_in_total_ne t_pwb_amount	<pre>total_net_pwb_amount minus total_net_pwb_amount of previous round</pre>	Dollar	Null
percent_change_in_total_ net_pwb_amount	dollar_change_in_total_net_pwb_amount divided by total_net_pwb_amount of previous round	Decimal	Null
pw_bidders	Number of provisionally winning bidders	Integer	Null
eligible_bidders	Number of bidders with eligibility > 0 at the start of the round	Integer	Null
eligibility_ratio	(sum of current eligibility of all bidders) / (sum of all the bidding units of the licenses)	Decimal	Null
eligibility_ratio_less_fcc_h eld	(sum of current eligibility of all bidders) / (sum of all the bidding units of licenses with PWBs)	Decimal	Null
proactive_waiver_flag	Displays "Y" if at least one bidder submitted a proactive waiver	String [Y N]	Y N
proactive_waiver_bidders	Count of bidders where eligibility_result = proactive waiver	Integer	Null
auto_waiver_bidders	Count of bidders where eligibility_result = auto waiver	Integer	Null
requirement_met_bidders	Count of bidders where eligibility_result = requirement met	Integer	Null

Field	Description	Data Type	Examples/Notes
reduced_eligibility_bidders	Count of bidders where eligibility_result = reduce eligibility	Integer	Null
auto_reduced_bidders	Count of bidders where eligibility_result = auto reduce	Integer	Null
withdraw_bidders	The number of bidders that withdrew PWBs in a round; count of bidders where withdrawn_bids > 0	Integer	Null
withdraw_status	Indicates if any withdrawals took place during a round	String [Y N]	Y = yes N = no
withdrawn_bids	The number of bids withdrawn in a round	Integer	2
items_with_pwbs	Number of licenses with provisionally winning bids	Integer	405
fcc_held_items	Number of licenses held by the FCC after the round is posted	Integer	3
stage	Identifies the stage of the auction	String {120}	1
stage_transition_percentag e	(sum of bidding units of licenses with new bids) / (sum of bidding units of all licenses)	Decimal	12.34
stage_transition_percentag e_less_fcc_held	(sum of bidding units of licenses with new bids) / (sum of bidding units of all licenses with PWBs)	Decimal	15.99

11.4.3. Items Info

The contents of the file reflect the way the auction was configured.

File name: Items-Info.csv

Field	Description	Data Type	Examples/Notes
auction_id	FCC identifier for this auction	String {120}	101
item	Unique ID for the license	String {9}	C06029-L1
item_description	Description of the license	String {150}	"Kern, CA"
bidding_units	Unit of measure associated with the licenses being auctioned, related to activity and eligibility	Integer	35700
mob	Minimum amount required to place the first bid on the license	Dollar	567000
block	Identifies the frequency block of the license	String {2}	L1
population	Population of the geographic area of the license	Integer	839631
bandwidth	The amount of spectrum of the license in megahertz	String {110}	425 MHz
market	Identifies the geographic area of the license	String {6}	C06029
market_based_small_business_bidding_credit_cap	Indicates whether the license is subject to the market-based small business bidding credit cap	String [Y N]	Y = yes N = no

Field	Description	Data Type	Examples/Notes
market_based_rural_bidding_credit_cap	Indicates whether the license is subject to the market-based rural bidding credit cap	String [Y N]	Y = yes N = no

11.4.4. Pricing Formulas

This file defines the pricing formulas for the minimum acceptable bid (MAB) amounts and the increment for the additional bid amounts.

File name: Pricing-Formulas.csv

Field	Description	DataType	Examples/Notes
auction_id	FCC identifier for this auction	String {120}	101
effective_round	The round where the pricing formula will take effect	Integer	1
mab_rule	Type of formula	String [S]	S = Smoothing formula
mab_floor	Minimum percentage increment when computing MAB (Floor)	Decimal	10
mab_ceiling	Maximum percentage increment when computing MAB (Ceiling)	Decimal	20
activity_weight	Weighting factor for activity used when computing MAB	Decimal [0-1]	0.5
mab_formula_constant_pe rcentage	Percentage used with constant percentage MAB	Decimal	Null
mab_cap	A dollar cap on the amount by which the MAB may increase over PWB amount	Dollar	Null if not used
additional_increment_for mula_percentage	Percentage for calculating additional increments	Decimal	5

Field	Description	DataType	Examples/Notes
additional_increment_cap	A dollar cap on the result of the formula for calculating the additional increment amount	Dollar	Null if not used
number_additional_increm ents	Number of additional bid amounts	Integer [08]	8 (does not include the MAB)

11.4.5. My Bidder Items

This file lists the licenses the bidder selected on its FCC Form 175 and the bidding credit for which the bidder claimed eligibility, if any.

File name: My-Bidder-Items.csv

Field	Description	DataType	Examples/Notes
auction_id	FCC identifier for this auction	String {120}	101
bidder	Name of qualified bidder	String {150}	Bidding Company "Service Provider, Inc"
frn	FCC Registration Number of this bidder	String [09] {10}	"0123456789"
item	Unique ID for the license	String {9}	C06029-L1
bidding_credit	Bidding credit percentage	Integer	0 (no credit), 15 (15%), 25 (25%)

12. Final Results

After the final round of the auction has been posted, the timer on all screens will be replaced by Auction Concluded as shown in Figure 56.

The final auction results are available on the Final Results screen (Figure 56). The Final Results screen replaces the Place Bids screen, and the screen title <u>Final Results</u> is located where <u>Place Bids</u> was while the auction was active.

Figure 56: Final Results screen

FC Auction 1 Sample Auction					Bidder Three	_{Stage} 1 [80%]	Auction Concluded	05:09 PM ET 10/23/2018
\$ Final Results	Final Result	S						Print
-∕γ- Activity			You are the provisi		of 1 item, subject to official	notification of		
🖾 Round Summary				auction results l	by public notice.			
() Posted Results	Total PWB Amount \$7,400	Total Net PWB Amo \$7,400	unt					
Messages	ltem	Description		Bidding Units		PWB Amount		Net PWB Amount
🛗 Auction Schedule	filter	filter		filter	filter		filter	
🕁 Downloads						A7.400		Á7.400
Auction Info	WW-GEN004	Arkansas 1		5,000		\$7,400		\$7,400
Logged in as:								
Ima Bidder								
Lock Screen								
Logout								
© 2000-2018 by Power Auctions LLC.								

This screen shows all licenses for which the bidder is the PW Bidder. All results are subject to verification by the Commission.

12.1. Posted Results

A more comprehensive summary of the bidder's results and general auction results is shown on the Posted Results Screen (Figure 57). Information about the final auction status can be obtained on the public sites.

Figure 57: Fina	l results shown	on Posted	Results screen
-----------------	-----------------	-----------	-----------------------

Auction 1 Sample Auction					Bidder Three	Stage 1 [80%]	Auctio Conclud		9 PM E 23/2018
Final Results	Posted Results	- My Bid Result							Print
r Activity	My Bid Result	Last Posted Round							
Bound Summary			(Generated: N	Ionday, October	22 2018, 5:08:45 PM ET)				
Posted Results	Filters: Round 4 •	My Items •							
Messages		in y items							
Auction Schedule					Minimum Required Ac	tivity		5,000 Bidding Un	
Downloads	Total PWB Amoun Total Net PWB Am				Activity Below Minimum Requ	ired Activity By	!	5,000 Bidding Un N	iits I/A
Auction Info Waivers Remaining Withdrawal Rounds				3 Current Eligibility 1 Eligibility Reduction			6,250 Bidding Units N/A		
Auction Info		5		1	5 ,				I/A
ł Auction Info	Withdrawal Round	s Remaining		1	Eligibility Reduction Eligibility Next Round			6,250 Bidding Un	I/A iits
Auction Info	Withdrawal Round	5	Bidding Units	1 My Bid Rese	Eligibility Reduction Eligibility Next Round			N 6,250 Bidding Un Net PWB Amc	I/A iits
Auction Info	Withdrawal Round	s Remaining	Bidding Units	1	Eligibility Reduction Eligibility Next Round	filte	PWB Amount	6,250 Bidding Un	I/A iits
Auction Info	Withdrawal Round	s Remaining Description		1 My Bid Rese	Eligibility Reduction Eligibility Next Round ult PW Bidder	filte	PWB Amount	N 6,250 Bidding Un Net PWB Amc	I/A iits
Logged in as:	Withdrawal Round	s Remaining Description filter	filter	1 My Bid Resu filter	Eligibility Reduction Eligibility Next Round ult PW Bidder filter	filte	PWB Amount	N 6,250 Bidding Un Net PWB Amc	I/A iits
Logged in as: Ima Bidder	Withdrawal Round	s Remaining Description filter Alabama 1	filter 50,000	1 My Bid Resu filter no bid	Eligibility Reduction Eligibility Next Round ult PW Bidder filter *	filte	PWB Amount	N 6,250 Bidding Un Net PWB Amc	I/A iits
Logged in as: Ima Bidder Lock Screen	Withdrawal Round	s Remaining Description filter Alabama 1 Alaska 1 Arizona 1 Arkansas 1	filter 50,000 25,000 15,000 5,000	1 My Bid Result filter no bid no bid PWB	Eligibility Reduction Eligibility Next Round ult PW Bidder filter * FCC FCC Bidder Three		PWB Amount	N 6,250 Bidding Un Net PWB Amo	I/A iits
Logged in as: Ima Bidder	Withdrawal Round	s Remaining Description filter Alabama 1 Alaska 1 Arizona 1	filter 50,000 25,000 15,000	1 My Bid Resu filter no bid no bid	Eligibility Reduction Eligibility Next Round ult PW Bidder filter * FCC FCC		PWB Amount r \$193,000	N 6,250 Bidding Un Net PWB Amo	I/A iits

The top part of this screen displays discount information for bidders with bidding credits. After the auction has concluded, the bidding credit for each license is recalculated, taking into consideration the bidding credit cap.

Auction 1 Sample Auction				Bio	lding Company	^{Stage} 1 [80%]	Auctior Conclude			
\$ Final Results	Posted Results	- My Bid Result						Print		
Ŋ∽ Activity	My Bid Result	Last Posted Round								
🗐 Round Summary										
 Posted Results Messages 	Filters: Round 4 •	My Items •	(Generated	I: Monday, Octobe	22 2018, 5:08:45 PM ET)				
Auction Schedule	Total PWB Amoun Total Net PWB Am			394,000 344,000 M	inimum Required Ac	tivity	80	000 Ridding Units		
🕹 Downloads	Discount - Capped	1		\$50,000 Activity			80,000 Bidding Units 100,000 Bidding Units N/A			
Auction Info	Discount - Uncapp Market Discount -			\$55,100						
	Market Discount -				urrent Eligibility igibility Reduction		100,	000 Bidding Units N/A		
	Waivers Remainin Withdrawal Round			3 E	igibility Next Round		100,	000 Bidding Units		
	Item	Description	Bidding Units	My Bid Result	PW Bidder		PWB Amount	Net PWB Amount		
		Description	,	, 214 11004				Herr the Amount		
Loggedin oo:	filter	filter	filter	filter	filter	filter	•	filter		
Logged in as: Hesa Bidder	filter WW-GEN001						\$193,000			
		filter	filter	filter	filter			filter		
Hesa Bidder	WW-GEN001	filter Alabama 1	filter 50,000	filter PWB	filter Bidding Cor			filter		
Hesa Bidder Lock Screen	WW-GEN001 WW-GEN002	filter Alabama 1 Alaska 1	filter 50,000 25,000	filter PWB no bid	filter Bidding Con FCC			filter		

Figure 58: Final results shown on Posted Results screen for bidder with bidding credits

Appendix 1: System Troubleshooting

If you continue to experience problems after following the troubleshooting instructions, please call Technical Support at (877) 480-3201, option 9; (202) 414-1250; or (202) 414-1255 (TTY) (8:00 AM – 6:00 PM ET on business days).

Situation 1: Page cannot be displayed error message on first access

Figure 59: Internet Explorer connection error message

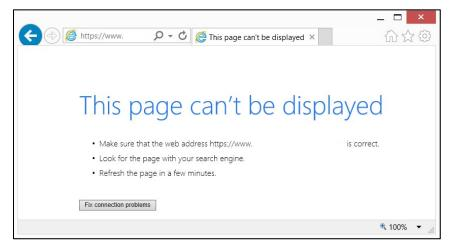


Figure 60: Internet Explorer error message when TLS 1.2 is disabled

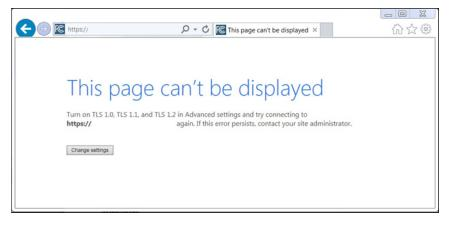


Figure 61: Edge connection error message

🖻 🖷 You're not connected X + V		-		×
\leftarrow \rightarrow \circlearrowright \bigtriangleup \checkmark www		h	Ê	
\bigotimes	You're not connected And the web just isn't the same without you. Let's get you back online • Check that your network cables are plugged in. • Make sure you're not in airplane mode. • See if your wireless switch is turned on. • Restart your router.			

Figure 62: Google Chrome connection error message

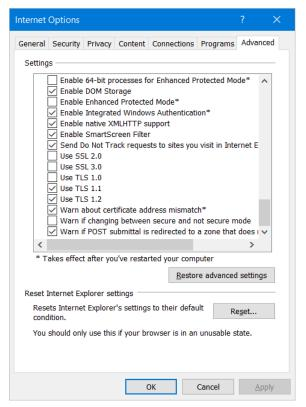
http://fcc.gov/ is not available	X	*	-		×
← → C D fcc.gov				\$	Ξ
				~	-
	e				
	There is no Internet connection				
	You can try to diagnose the problem by taking the following steps:				
	Go to Start > Control Panel > Network and Internet > Network and Sharing Center >				
	Troubleshoot Problems (at the bottom) > Internet Connections.				
	Try: • Checking the network cable or router				
	Resetting the modem or router				
	Reconnecting to Wi-Fi				
	ERR_INTERNET_DISCONNECTED				
					-

If any of the screens shown above appear, complete the following steps:

- Confirm that the computer has external internet access. Try to access a common site on the internet such as <u>www.google.com</u>. If this is unsuccessful, the computer does not have external internet access.
- Confirm that the URL for ABS is correct.
- Confirm that your organization has not blocked access to the site. Your organization may only allow you to access certain external web sites. Check with your IT department.
- You may not have selected the "OK" button when the message appeared stating that you are about to enter a secure site. Re-start the browser and try again ensuring you click on the "OK" button.

- Confirm that you are using the correct browser version (see system requirements in Section 2.1) by performing the following steps:
 - Internet Explorer: First, click on the tools icon 💮 (which can be found in the top righthand corner of your browser). Then click "About Internet Explorer."
 - Edge: First, click on the tools icon ... (which can be found in the top right-hand corner of your browser). Then click "Settings" and scroll down to "About this app." Make note of the version number.
 - Chrome: First, click on the tools icon : (which can be found in the top right-hand corner of your browser). Then click "Help" followed by "About Google Chrome."
- Confirm that TLS has been enabled on your browser.
 - Internet Explorer: this is done by clicking on the "Tools" menu and then "Internet Options" and then clicking on the "Advanced" tab. The following options must be ticked: Use TLS 1.2. This is shown in Figure 63.
 - Edge and Chrome support TLS 1.2 by default. No changes are required.
- Confirm that your corporate firewall accepts TLS.

Figure 63: TLS settings for Internet Explorer



Situation 2: Cookies must be enabled error message

ABS requires that cookies are enabled on your browser. If cookies are disabled, you will see a message stating that cookies should be enabled.

To enable cookies in Internet Explorer, complete the following steps:

- Click on the tools icon 🔯 in the top right-hand corner of your browser, "Internet Options."
 - o Click on the "Privacy" tab of the "Internet Options" box that appears; and
 - Change privacy setting to "Medium High" or lower, as shown in Figure 64. Click on "OK."
 - Restart your browser.

Figure 64: Enabling cookies in Internet Explorer

			Internet	Options		? >
General	Security	Privacy	Content	Connections	Programs	Advanced
Setting	s					
Select a	a setting fo	r the Inte	rnet zone			
- 1	Medi	um High	i i			
-		cks third acv policy		ies that do not	have a com	pact
	- Blo	cks third	party cook	ies that save ir		
-	- Blo	cks first-	party cooki	without your ex es that save in	formation th	nat can
	be u	sed to co	ntact you	without your in	plicit conser	nt
	Sites	Im	port	Advanced	De	fault
Locatio	n					
	er allow we		request yo	our	Clea	r Sites
	sical locatio					
	Blocker -					
	n on Pop-up	Blocker			Se	ttings
InPriva			anaiana wa	en TeDrivate P	coursing star	te
l ∎ Disa	ible tooldar	s and ext	ensions wh	ien InPrivate B	rowsing star	US .
			OK	Ca Ca	ancel	Apply

To enable cookies in Edge, complete the following steps:

- Click on the tools icon ... in the top right-hand corner of your browser.
 - o Click on "Settings" and "View advanced settings".
 - Under "Cookies" choose "Don't block cookies" as shown in Figure 65.
 - Restart your browser.

Figure 65: Enabling cookies in Edge

≪ Advanced settings -⊐
Search in the address bar with Bing
Change search engine
Show search and site suggestions as I type
On On
Show search history
On
Clear Bing search history
Optimize taskbar web search results for screen readers
Off Off
Show sites I frequently visit in Top sites
On
Cookies
Don't block cookies \checkmark
Let sites save protected media licenses on my device
• Off
Use page prediction to speed up browsing, improve reading, and make my overall experience better
On On
Help protect me from malicious sites and downloads with Windows Defender SmartScreen
On On

To enable cookies in Chrome, complete the following steps:

- Click on the tools icon in the top right-hand corner of your browser
 - Click on "Settings" followed by the "Show advanced settings" link at the bottom of the "Settings" tab that appears.
 - In the "Privacy" section, click on the "Content Settings..." button to display a screen similar to that shown in Figure 66.
 - Select the radio box "Allow local data to be set (recommended)" as shown in Figure 66.
 - Click on "Done" to save the settings, and close the "Settings" tab.

← ⇒ C	Chrome:// settings /content		☆ =
Chrome _{History}	Settings Content Settings	Canvels rationgs	
Extensions	Cookies	<u>^</u>	
Settings	Allow local data to be set (recommended)		
Help	 Keep local data only until I quit my browser Block sites from setting any data Block third-party cookies and site data Manage exceptions All cookies and site data 		
	Images Show all images (recommended)		
	Do not show any images Manage exceptions		
	JavaScript		
	 Allow all sites to run JavaScript (recommended) Do not allow any site to run JavaScript Manage exceptions 		
	Handlers	~	
		Done	
	Network		

Figure 66: Enabling cookies and JavaScript in Chrome

Situation 3: JavaScript must be enabled error message

The auction bidding system requires that JavaScript is enabled on the browser used. If JavaScript is disabled, there will be a message stating that "JavaScript in this browser is not enabled or is not working."

Troubleshooting instructions are given below only for Internet Explorer and Chrome because JavaScript is enabled by default in Edge and cannot be changed.

To enable JavaScript in Internet Explorer, either set the computer security level to its default or manually enable "Active Scripting" as described below.

• Click on the tools icon 💮 in the top right-hand corner of your browser. Click on the "Security" tab of the "Internet Options" box that appears.

- Either click on the "Default Level" button (which will return your security settings to "Mediumhigh" as shown in Figure 67) or click on the "Custom Level ..." button and click on "Enable" for "Active Scripting' as shown in Figure 67.
- Click on "OK," and "OK" again if necessary.

Figure 67: Enabling JavaScript in Internet Explorer

Internet Options ? ×	Security Settings - Internet Zone
General Security Privacy Content Connections Programs Advanced	Settings
Select a zone to view or change security settings.	Scripting Active scripting Disable Prompt Active scripting Sc
Internet Sites This zone is for Internet websites, except those listed in trusted and restricted zones.	Disable Enable Prompt Since Allow status bar updates via script
Security level for this zone Allowed levels for this zone: Medium to High	Oisable Disable Disable Disable Disable Disable Disable Disable Enable Crable Crable Starter Star
Enable Protected Mode (requires restarting Internet Explorer) Custom level Default level	* Takes effect after you've restarted your computer Reset custom settings Reset to: Medium-high (default) v Reset
Reset all zones to default level	OK Cancel
OK Cancel Apply	

To enable JavaScript in Chrome, carry out the following steps:

- Click on the tools icon in the top right-hand corner of your browser, then "Settings," and then "Show advanced settings" which appears as a link at the bottom of the "Settings" tab.
- In the "Privacy" section, click on the "Content Settings..." button.
- Select the radio-box "Allow all sites to run JavaScript (recommended)" (see Figure 66). Click on "Done" to save the settings, and close the "Settings" tab. Click "OK."

Situation 4: Page cannot be displayed error message when navigating to new screen

If you have been using ABS successfully and "page cannot be displayed" appears when you click on a link or a button, then complete the following steps:

- Click on the Refresh/Reload button to reload the page.
 - If that is successful, please verify any actions that you were taking when the message was displayed. If you were in the middle of placing a bid, those changes will have been lost, and you will need to select and resubmit that bid. All submitted bids that had the green check mark will remain unaffected.
- Re-navigate to ABS URL and, if prompted, log in again.
- If that is successful, please verify any actions that you were taking, as discussed above.

- Your internet connection may have gone down. Confirm that your computer has external internet access. Try to access a common site on the internet such as <u>www.google.com</u>. If this is unsuccessful, the computer does not have external internet access.
- ABS may be down. To confirm whether ABS is down, first confirm that you have internet access and then attempt to access the home page (see Section 2.2). If you are unable to view this page, or the page states that ABS is unavailable, then ABS may be down. Check to see whether you have received an email from the FCC indicating that the system is unavailable. The FCC will inform you when ABS is expected to be available again.

Situation 5: Page has expired error message when back button is clicked

Do not use the browser's back button to access a previous screen. To move between screens, use the links and buttons in ABS.

Situation 6: Security settings do not allow you to download error message

If Internet Explorer does not allow a file to be downloaded from ABS and displays the message shown in Figure 68, it is because downloads have been disabled in your browser.

Figure 68: Security message in Internet Explorer

	Security Alert	×
1	Your current security settings do not allow this file to be downloaded.	
	ОК	

To re-enable downloads in Internet Explorer:

- Click on the tools icon 🔯 in the top right-hand corner of your browser and click on the "Security" tab of the "Internet Options" box that appears.
- There are two ways to proceed:
 - Click on the "Default level" button (which will return your security settings to "Mediumhigh") as shown in Figure 67 above, or
 - Click on the "Custom level..." button and click on "Enable" for "File Download" as shown in Figure 69.
- Click on "OK," and "OK" again if necessary.

If you cannot change these settings in your browser, please check with your IT department or systems administrator. User access to these settings may have been disabled for security purposes, in which case you will need to have these settings changed.

Figure 69: Enabling downloads in Internet Explorer

🛃 Downloads				~
📑 🛃 File download				
 Disable 				
Enable				
唑 Font download				
ODisable				
Enable				
O Prompt				
Enable .NET Framework setup)			
 Disable Enable 				
Miscellaneous				
Access data sources acros	es domains			
Disable	ss domains			
Enable				
O Promot				×
<			>	
* Takes effect after you've restart	ed your comput	er		
eset custom settings				
-				
eset to: Medium-high (default)		¥	Reset	

Situation 7: Computer or web browser crashes

If the browser crashes or the computer freezes, it is recommended that you reboot the machine (or use a different machine) to access ABS.

<u>Please review any actions that you were taking when the computer crashed.</u> If you were in the middle of submitting a bid, those changes will have been lost, and you will need to select and resubmit that bid. All submitted bids that had the green check mark will remain unaffected.

If the computer crashes while you are using ABS, you may access ABS using a different computer. When a user logs in to a second computer, whether the user has logged out of the first computer or not, the second login will automatically cause the user to be logged out of the first computer.

Situation 8: Certificate error message

If you access ABS and see a security message similar to that shown in Figure 70 (for Internet Explorer) or Figure 71 (for Edge) or Figure 72 (for Google Chrome), you should not proceed. Please call Technical Support.

Figure 70: Certificate security error message in Internet Explorer

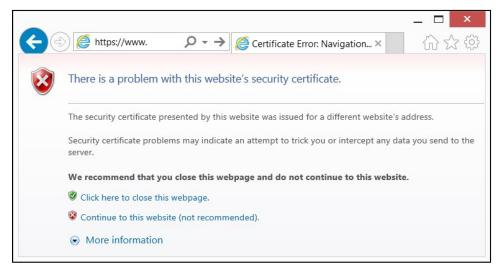


Figure 71: Certificate security error message in Edge

Cetificate error. Navigar × +			-	٥	×
\leftarrow \rightarrow O specific backscom	□ ☆	=	- 2	٨	
There's a problem with this website's security certificate					
This might mean that someone's trying to fool you or steal any info					
the implicit mean trans time that and a submetting to gradient of the state of the					
🗖 Go to my homepage instead					
 Continue to this webpage (not recommended) 					

Privacy error × ← → C ↑ Exps://wvw.	_ □ <mark>_×</mark> ☆E
Your connection is not	t private
Attackers might be trying to steal yo wvw. messages, or credit cards).	our information from (for example, passwords,
Advanced	Back to safety

Figure 72: Certificate security error message in Chrome

Appendix 2: Data Type Definitions

The following is a guide to interpreting data types defined in this document. This guide is based on regular expressions used in XML standards.

Valid Data Types Used in This Document

Character: A character is a single standard ASCII character. The following list has examples of valid ASCII characters:

- a
- D
- 3
- %

String: A string contains one or more characters and can contain whitespace. The following list has examples of valid strings:

- BEA001
- 005
- 588.3-593.3 MHz + 628.3-633.3 MHz
- "Huntsville-Decatur-Florence, AL"

Quotation marks are required for strings containing a comma. In the above example, "Huntsville-Decatur-Florence, AL" would be the correct format for the string in a .csv file; Huntsville-Decatur-Florence, AL without the quotation marks would be incorrect. Files produced by the bidding system will include quotation marks around string data elements where necessary. Additionally, FRN and selection number values will always have quotation marks around them.

Numeric: Numeric is a generic data type that covers a number of different underlying data types. As a result, anything defined as numeric could be any of the following:

- Decimal
- Integer
- Long

Integer: The integer data type is used to specify a numeric value without a fractional component.

- It's assumed that any Integers defined in this document are unsigned and never include a (+) plus or (-) minus sign. Any signed Integers containing a + or are considered invalid.
- If the Integer is of defined length, then curly brackets should be used. E.g., {3} indicates the integer should be exactly 3 numbers long.

The following list has examples of valid Integers:

- 009
- 9
- 2147483647

The following list has examples of *invalid* Integers:

- -009
- +009

Dollar(\$): Dollar values are integers that optionally contain a leading dollar sign (\$) and comma formatting separators.

The following list has example of valid dollar amounts:

- 0
- \$1
- \$5,432
- 56565656
- 88,212

The following list has examples of invalid dollar amounts:

- -33,123
- \$44.00
- \$55,66,77
- 5675675.

Date/Time: Used for timestamps.

This data type is typically used in reports and the format can include one of the following:

- yyyy-mm-dd: 2014-10-12
- yyyy-mm-dd hh:mm:ss (24-hour clock): 2014-10-11 04:49:13

Restricting Values for a Data Type

Restrictions are used to define acceptable values for any given data type. The following lexicon is used when defining data types:

- Square brackets define the *pattern*.
 - o e.g., [A-L] means only the uppercase letters A through L are allowed.
 - o e.g., [U|D] means only the uppercase letters U or D are allowed.
 - o e.g., [0-9] means only the numbers 0 through 9 are allowed

- Curly brackets define the *length* including whitespace.
 - e.g., {3} means the value has to be exactly 3 characters long.
 - e.g., {1,3} or {1..3} means the value has to be a minimum of 1 character and a maximum of 3 characters.
 - e.g., {0,50} or {0..50} means the value has to be a minimum of 0 characters and a maximum of 50 characters.

Examples for Valid Data Types:

Example 1:

The data type is defined as follows:

Integer {3}

The curly brackets mean only a 3-digit integer is allowed.

Valid values for example 1:

- 009
- 056
- 102

Invalid values for example 1:

- 09
- 3502
- 1
- +12
- -35

Example 2:

The data type is defined as follows:

String [A..L]{1}

The square brackets mean only the uppercase letters A through L are allowed and the curly brackets mean it must be exactly 1 character long.

Valid values for example 2:

• B

• L

Invalid values for example 2:

- a
- M
- 6

Example 3:

The data type is defined as follows:

String [0..9] {3}

The square brackets mean only the numbers 0 through 9 are allowed and the curly brackets mean it must be 3 characters long.

Valid values for example 3:

- 001
- 023
- 358

Invalid values for example 3:

- 2
- 01
- 2026

Example 4:

The data type is defined as follows:

String [0..9] {1,2}

The square brackets mean only the numbers 0 through 9 are allowed and the curly brackets mean it must be a minimum of 1 character long and a maximum of 2 characters long.

Valid values for example 4:

- 4
- 04

• 41

Invalid values for example 4:

- 123
- Blank or null value

Example 5:

The data type is defined as follows:

String [US|CA|MX] {2}

The square brackets mean the pattern must be either US, CA or MX. The curly brackets mean it must be exactly 2 characters long.

Valid values for example 5:

- US
- CA

Invalid values for example 5:

- C
- USA

Example 6:

The data type is defined as follows:

String (["BEA"] [0..9] [0..9] [0..9]) {6}

The square brackets inside the round brackets mean the pattern must be a concatenation of the text "BEA" followed by three single numbers, with each number ranging from 0 through 9. The curly brackets mean it must be exactly 6 characters long.

Valid values for example 6:

- BEA002
- BEA356

Invalid values for example 6:

• BEA0001

- BEA-005
- BEA-05
- BEA-0512
- BEA-2

Example 7:

The data type is defined as follows:

String {0..50}

The absence of square brackets means there are no restrictions to the characters in this string. The curly brackets mean it must be a minimum of 0 characters long (i.e., can be blank/null) and a maximum of 50 characters long.

Valid values for example 7:

- 588.3-593.3 MHz + 628.3-633.3 MHz
- Albuquerque-Santa Fe, NM

Invalid values for example 7:

• Greenville-Spartanburg, SC-Asheville, NC-Anderson, SC

This is an invalid string which is longer than 50 characters including spaces.