

Integrated Spectrum Auction System

Applicant/Bidder Access

FRN
Password
LOG IN
Public Access
<u>Auction Applications</u>
Auction Information GO
ULS License Search

Log In Information

The pages you are trying to access are protected. Please type your FCC Registration Number (FRN) and its associated password.

- Forgot your Password? <u>FRN hotline information</u>
- Need an FRN? <u>Register with the FCC</u>
- Not sure if you have an FRN? Search the FCC Registration System database to determine if you have been assigned an FRN.



Integrated Spectrum Auction System



Log In Information

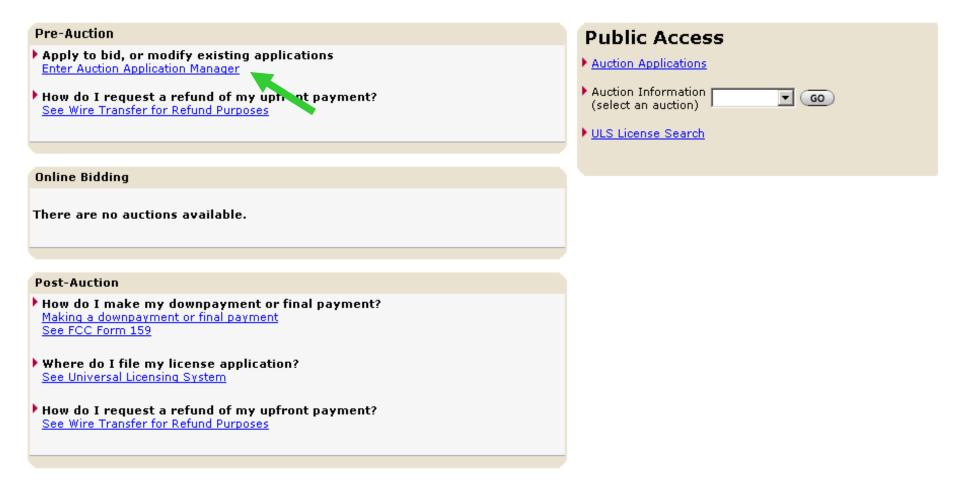
The pages you are trying to access are protected. Please type your FCC Registration Number (FRN) and its associated password.

Forgot your Password? <u>FRN hotline information</u>

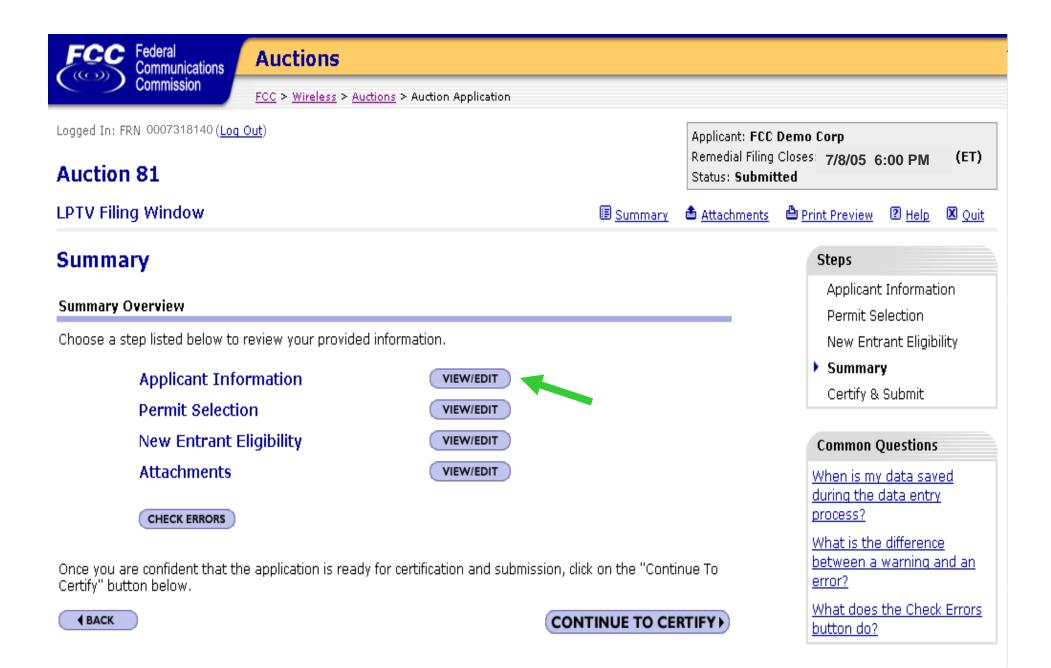
- Need an FRN? <u>Register with the FCC</u>
- Not sure if you have an FRN? <u>Search the FCC Registration System database to</u> <u>determine if you have been assigned an FRN.</u>

My Auctions Page

Logged In: FRN 0007318140 (<u>Lo</u>



Curron	Federal Communications	Auctions						
	Commission	FCC > Wireless >	<u>Auctions</u> > Auction App	plication				
Logged In: FRM	0007318140 (<u>Loq</u>	Out)						2 <u>Help</u>
Create or F	Application Review Auction						Approved by OMB 3060-0600 (<u>Notice to A</u>	pplicants)
Create New	Application							
No new aucti	ons							
Review or M	odify Existing App	plications						
Auction	Applicant Na	me	Application Status	s Last	Modified	Last Submitte	ed	
<mark>81</mark> Remeutar all'r	FCC Demo C		Submitted	8/3/	2000, 2:58 PM	8/3/2000, 2:5	59 PM	320
💲 - Upfront P	Payment Calculator	and Form 159 [- Refund Form 🛛 📝	- Edit Application	瞑 - Withdraw App	plication 🛛 🤉 - Searc	ch	
Documentati	ion							
Auction: 3-1	PCS Narrowband Re	gion	T GO					



FCC Federal Communications	Auctions			
Commission	FCC > <u>Wireless</u> > <u>Auctions</u> > Auction Application			
Logged In: FRN 0007318140 Log	Dut)		Applicant: FCC I Remedial Filing (Status: Submitt	Closes: 07/08/05 6:00 PM (ET)
LPTV Filing Window		🗉 Summary	📤 Attachments	Print Preview 2 Help 🛛 Quit
Applicant Informati				Steps Applicant Information
	ng information for Applicant Information. Please review you are confident that the information is correct, click (Permit Selection New Entrant Eligibility Summary
Applicant Name		Ec	dit - 🕜	Certify & Submit
Entity Name: Jurisdiction of Formation:	FCC Demo Corp			Common Questions When is my data saved
Applicant Legal Classification	and Status			during the data entry
Legal Classification: Applicant Status:	Corporation			process? What is the difference between a warning and an
Applicant Address				error?
Address Line 1: Address Line 2: City: State: Zip Code:	123 Auction Ave Washington DC 20554			
Responsible Party				
Name: Title: Telephone Number : Email Address:	John Doe President (202) 418-0000 fccdemocorp@fcc.gov			
Contact Information				
Name: Telephone Number: Fax Number: Email Address: Address Line 1: Address Line 2: City: State: Zip Code:	John Doe (202) 418-0000 (202) 418-9999 fccdemocorp@fcc.gov 123 Auction Ave Washington DC 20554			
Authorized Bidders				
Bidder 1: Bidding Option:	John Doe			



FCC Federal Communications	Auctions			
Commission	<u>FCC</u> > <u>Wireless</u> > <u>Auctions</u> > Auction Applicatio	n		
Logged In: FRN 0007318140	og Out)		Applicant: FCC	Demo Corp
Auction 81			Remedial Filing Status: Submit	
			SUBMITTED	es have been saved but NOT). In order for your changes to take must Certify & Submit your application.
LPTV Filing Window		🗉 <u>Summary</u>	📤 <u>Attachments</u>	🖴 <u>Print Preview</u> 🕐 <u>Help</u> 🛛 <u>Quit</u>
Applicant Informa	ation			Steps
				Applicant Information
Applicant Name				Permit Selection
Dlease provide the following	information. The name entered Fireweed Cor	omunications Corn will be use	ad ac	New Entrant Eligibility
the Bidder Name during the		innunications corp win be use	54 45	Summary
Entity Name:	FCC Demo Corp			Certify & Submit
Jurisdiction of Formation:	·			
	· · · · ·			Common Questions
Applicant Address (PO Boxe	s are not permitted)			When is my data saved
Address Line 1:	123 Auction Ave			during the data entry process?
Address Line 2:				What is the difference
City:	Washington			<u>between a warning and an</u> <u>error?</u>
State:	District of Columbia			What is a Jurisdiction of
Zip Code:	20554			Formation?
		4		<u>Why are P.O. boxes not</u> permitted?
♦ BACK			O DETAIL	What is a suffix?

FCC Federal Communications	Auctions				
Commission	FCC > <u>Wireless</u> > <u>Auctions</u> > Auction Application				
Logged In: FRN (0007318140 <u>Log</u> Auction 81		Applicant: FCC Demo Corp Remedial Filing Closes: 07/08/05 6:00 F Status: Submitted Your changes have been saved but No SUBMITTED. In order for your changes effect, you must Certify & Submit you			
LPTV Filing Window		🖪 <u>Summary</u>	📤 <u>Attachments</u>	🐣 Print Preview 🛛 Help 🛛 Quit	
Applicant Informat	ion			Steps	
party, and its bidding eligibility will be used as the bidder nan Applicant Legal Classification	-	espondence. The applica		 Applicant Information Permit Selection New Entrant Eligibility Summary Certify & Submit 	
C Consortium	onnation required by the FCC please provide yo	ur Legal Classification.		Certify & Subline	
 Consolition Corporation 				Common Questions	
O General Partnership O Individual				When is my data saved during the data entry process?	
C Limited Liability CompanyC Limited Liability Partnershi	p			What is the difference between a warning and an error?	
O Limited Partnership O Trust				What if my Legal Classification is not listed?	
O Unincorporated Association Description of Legal				Why is the FCC requesting a Applicant Status?	

O Other:

BACK

Applicant Status (not required)

What is your status? Check all that apply.

- 🔲 Minority Owned Business
- 🔲 Rural Telephone Company
- 🔲 Woman Owned Business

CONTINUE RETURN TO DETAIL

What does the Quit link do?

FCC Federal Communications	Auctions					
Commission	FCC > <u>Wireless</u> > <u>Auctions</u> > Auction Application					
Logged In: FRN 0007318140 <u>La</u> Auction 81	og Out)		Applicant: FCC Demo Corp Remedial Filing Closes: 07/08/05 6:00 PM (E Status: Submitted			
				es have been saved but NOT). In order for your changes to take must Certify & Submit your application.		
LPTV Filing Window		🗉 <u>Summary</u>	📤 <u>Attachments</u>	🖴 <u>Print Preview</u> 😢 <u>Help</u> 🛛 <u>Quit</u>		
Applicant Informa	ation			Steps		
Responsible Party - Corpor				 Applicant Information Permit Selection 		
Identify an individual as the Firs	responsible party for the Corporation st MI Last Suffix			New Entrant Eligibility		
Name:				Summary Certify & Submit		
Title:	a Ext.			Common Questions		
Telephone Number:				When is my data saved during the data entry		
Email Address:				process?		
BACK	ABACK CONTINUE RETURN TO DETAIL					
	<u>What is a suffix?</u>					
	Do I have to fill in the Telephone Number and Email Address for our responsible party?					
	Who is considered to be a Responsible Party?					

FCC Federal Communicatio	ns Auctions					
Commission	FCC > <u>Wireless</u> > <u>Auctions</u> > Auction Application					
Logged In: FRN 0007318140 Auction 81	<u>Log Out</u>)		Applicant: FCC Demo Corp Remedial Filing Closes: 07/08/05 6:00 PM (E Status: Submitted Your changes have been saved but NOT SUBMITTED. In order for your changes to take effect, you must Certify & Submit your applications			
LPTV Filing Window		🗉 <u>Summary</u>	📤 <u>Attachments</u>	🚔 <u>Print Preview</u> 😰 <u>Help</u> 🛛 <u>Quit</u>		
Applicant Inform	nation			Steps		
Contact Information				Applicant Information Permit Selection		
Identify an official contact	to receive all auction correspondence.			New Entrant Eligibility		
Name:	First MI Last Suffix John Doe			Summary Certify & Submit		
Telephone Number:	Area Ext. 202 418 - 0000			Common Questions		
Fax Number:	Area 202 418 - 9999			When is my data saved		
Email Address:	fccdemocorp@fcc.gov			during the data entry process?		
Contact Address (PO Box	es are not permitted)			What is the difference between a warning and an error?		
COPY APPLICANT ADDRESS)			What is a suffix?		
Address Line 1:	123 Auction Ave			What is the contact information used for?		
Address Line 2:				Our official contact would rather communicate via		
City:	Washington			phone or fax. Do I need to enter their email address?		
State:	District of Columbia			Why are P.O. boxes not		
Zip Code:	20554			permitted?		
	CONTINU		ODETAIL			

FCC Federal Communications	Auctions						
Commission	FCC > <u>Wireless</u> > <u>Auctions</u> > Auction Application						
Logged In: FRN 0007318140 Log	Demo Corp Closes: 07/08/05 6:00 PM (ET) ted						
			es have been saved but NOT . In order for your changes to take must Certify & Submit your application.				
LPTV Filing Window	E Summa	γ 🌢 <u>Attachments</u>	🖴 <u>Print Preview</u> 🕐 <u>Help</u> 🗵 <u>Quit</u>				
Applicant Informat	ion		Steps				
	ore than three authorized bidders. Only individuals listed here will be nt. The authorized bidders may be changed during the auction. Last Suffix Doe	authorized	 Applicant Information Permit Selection New Entrant Eligibility Summary Certify & Submit 				
2.			Common Questions				
3	ing Options		When is my data saved during the data entry process?				
Qualified bidders are permitted your primary means of placing	t to bid electronically or telephonically. Select the option you anticipat bids in the auction.	e using as	<u>What is the difference</u> <u>between a warning and an</u> <u>error?</u>				
© Electronic O Telepho		N TO DETAIL					

FCC Federal Communications	Auctions				
Commission	FCC > <u>Wireless</u> > <u>A</u>	uctions > Auction Application			
Logged In: FRN 0007318140 Log	<u>Out</u>)			Applicant: FCC I Remedial Filing (Closes: 07/08/05 6:00 PM (ET)
Auction 81				Status: Submit	ted
					es have been saved but NOT In order for your changes to take must Certify & Submit your application.
LPTV Filing Window			🗉 <u>Summary</u>	📤 <u>Attachments</u>	Print Preview 🕐 Help 🛛 Quit
Permit Selection					Steps
Select Permits					Applicant Information
					Permit Selection
Permit selection identifies the p	permits on which the	e applicant wishes to be eligible to bi	d.		New Entrant Eligibility
Eligible Permits		Selected Permits			Summary Certify & Submit
TX-MX001 Texas-01		TX-MX157 KASILOF-SEWARD, AK			Cordify & Cobinic
TX-MX004 Montana-01 TX-MX005 Minnesota-01		TX-MX240 FAIRBANKS, AK			Common Questions
TX-MX007 S.Dakota-01					When is my data saved
TX-MX012 Texas-02 TX-MX013 Colorado-01					during the data entry process?
TX-MX020 Montana-02 TX-MX021 Texas-03					What is the difference
TX-MX022 California-01 TX-MX025 Mississippi-01	-				between a warning and an error?
					How can I select more than one item?
					Can I later change my license selections?
A BACK		CON			<u>Do I have to bid on all the</u> licenses I select?
					What does Apply Filters mean?

FCC Federal Communication	Auctions				
Commission	FCC > Wireless > Auction	<u>ns</u> > Auction Application			
Logged In: FRN 0007318140 <u>Log Out</u>) Auction 81				Applicant: FCC Remedial Filing Status: Submit	Closes: 07/08/05 6:00 PM I (ET)
LPTV Filing Window			🗉 <u>Summary</u>	📤 <u>Attachments</u>	🚔 <u>Print Preview</u> 😢 <u>Help</u> 🛛 Quit
Permit Selection View/Edit Permit Sele These are your selected pe					Steps Applicant Information Permit Selection New Entrant Eligibility
Selected Permits 2 Selected Permits out of 1	13 Available Permits		View St	election - 📝	Summary Certify & Submit
Permits 1-2 (of 2)					Common Questions
	Ρ	Page: 1			When is my data saved during the data entry process?
Name	Description				What is the difference
1 TX-MX157 2 TX-MX240	KASILOF-SEWARD, AK FAIRBANKS, AK				between a warning and an error?
	P	Page: 1			
ВАСК			(

FCC Federal Communications	Auctions							
Commission FCC > Wireless > Auctions > Auction Application								
Logged In: FRN 0007318140 <u>, Log</u>	<u>Out</u>)		Applicant: FCC	Demo (Corp			
			Remedial Filing Status: Submit		07/08/0	5 6:00 PN	/	
LPTV Filing Window		🗉 <u>Summary</u>	Attachments	🖨 <u>Prir</u>	nt Preview	2 <u>Help</u>	🗵 <u>Quit</u>	
New Entrant Eligibility						Steps		
New Entrant Eligibility						Applicant Information Permit Selection		
	apply for a New Entrant bidding credit. Only one bidding cr		be	•	New Entrant Eligibility			
Selected. There is no opportur	ity to apply or modify this information after the Initial Filing ant bidding credit) window.			Summary			
Seeking New Entrant biddi	ng credit - 35%				Certify & Submit			
To obtain a 35 percent New Entrant bidding credit, the applicant, or any individual or entity with an attributable interest in the applicant, may not have an attributable interest in any other media of mass communications.,					Common Questions			
Seeking New Entrant bidding credit - 25% To obtain a 25 percent New Entrant bidding credit, the applicant, or any individual or entity with an attribute bla interact in the complement of a second base of a s				<u>d</u>	<u>When is my</u> during the d process?		_	
communications.,					<u>What is the</u>	difference	e	
4 BACK		COM			<u>etween a v</u> error?	<u>warning a</u>	and an	

Bidding Credit Sample Attachment

Applicant Winning Bidder, Inc. qualifies for a 25% new entrant bidding credit in Auction No. 81.

Applicant Winning Bidder, Inc. hereby certifies that neither Winning Bidder, Inc., nor any individual or entity with an attributable interest in Winning Bidder, Inc., has an attributable interest in more than three mass media facilities, as defined in 47 C.F.R. § 73.5008.

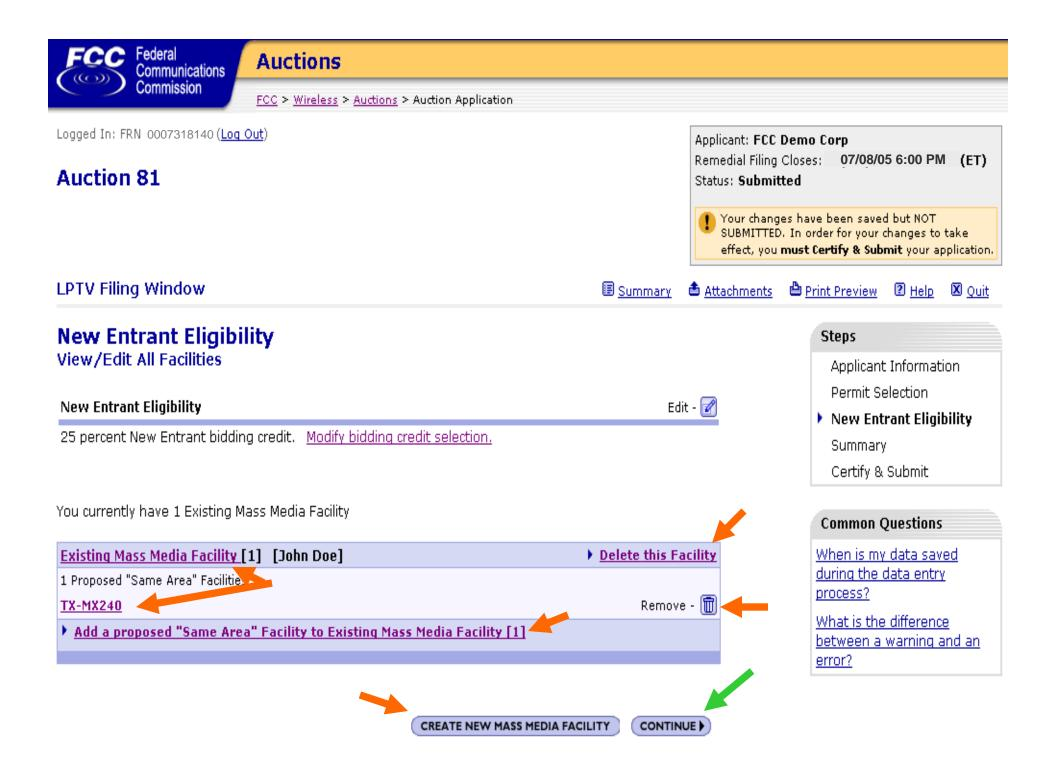
Lucky Guy, the 100% stockholder of Winning Bidder, Inc. has an attributable interest in one FM broadcast station: KXXX (FM) at Cedar Rapids, Iowa, Facility Identification No. 000000.

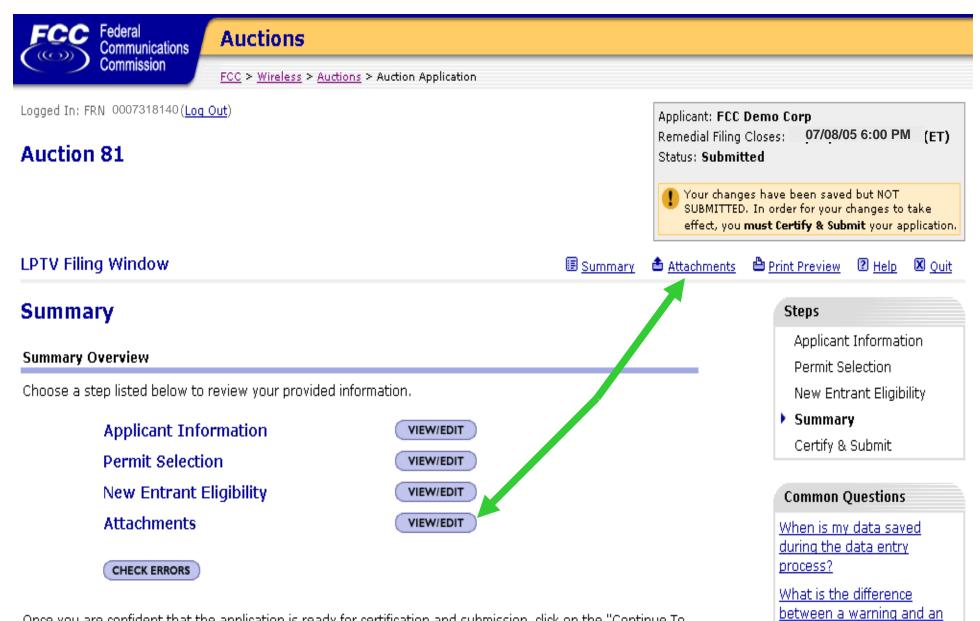
Applicant Winning Bidder, Inc. has applied for 10 construction permits in Auction No. 81. Applicant Winning Bidder, Inc. is eligible for the new entrant bidding credit for 9 of these construction permits, but is not eligible for the new entrant bidding credit in MX Group XXX, Small Town, Iowa, as existing station KXXX (FM) at Cedar Rapids, Iowa, is in the "same area," as the term is defined in 47 C.F.R. § 73.5007(b), as the proposed Small Town facility (Facility Identification No. 999999).

FCC Federal Communications Auctions							
Commission FCC > Wireless > Auction	FCC > <u>Wireless</u> > <u>Auctions</u> > Auction Application						
Logged In: FRN 0007318140 ^[Log Out]			Applicant: FCC Remedial Filing	-			
Auction 81			Status: Submit				
			SUBMITTED	es have been saved but NOT). In order for your changes to take must Certify & Submit your application.			
LPTV Filing Window	🗉 <u>Su</u>	<u>immary</u>	<u>Attachments</u>	🖴 <u>Print Preview</u> 😢 <u>Help</u> 🗵 <u>Quit</u>			
New Entrant Eligibility				Steps			
View/Edit All Facilities				Applicant Information			
New Entrant Eligibility				Permit Selection			
25 percent New Entrant bidding credit.				New Entrant Eligibility Summary			
You currently do not have any Mass Media Facilities.				Certify & Submit			
Tou currency do not have any mass media radiides.							
	CREATE NEW MASS MEDIA FACILITY	CONTIN		Common Questions			
				When is my data saved during the data entry process?			
				What is the difference between a warning and an error?			

FCC Federal Communications	Auctions			
Commission	FCC > <u>Wireless</u> > <u>Auctions</u> > Auction Application			
Logged In: FRN 0007318140 Log	Out)	SUBMITTED	Closes: 07/08/05 6:00 PM (ET)	
LPTV Filing Window	E Sum	mary 🌢 <u>Attachments</u>	🖴 <u>Print Preview</u> 😰 <u>Help</u> 🗵 <u>Quit</u>	
New Entrant Eligibi Add Mass Media Facility 1 To obtain a 25 percent New En interest in the applicant, may r The new entrant bidding credit attributable interest in the win communications in the "same a	StepsApplicant InformationPermit SelectionNew Entrant EligibilitySummaryCertify & Submit			
Identify Mass Media Facility Common Questions Identify and/or describe (1) the existing mass media facility in which the attributable interest is held (2) the individual or entity with the attributable interest (3) the attributable interest in the existing mass media facility and (4) whether any of the proposed broadcast facilities are in the "same area" as existing mass media facility media to the data entry process? What is the difference between a warning and				
	y in which attributable interest held: ility ID Call Sign Name of Communications Medium or 		<u>error?</u>	
C Entity:		ting mass		







Once you are confident that the application is ready for certification and submission, click on the "Continue To Certify" button below.

BACK

CONTINUE TO CERTIFY >

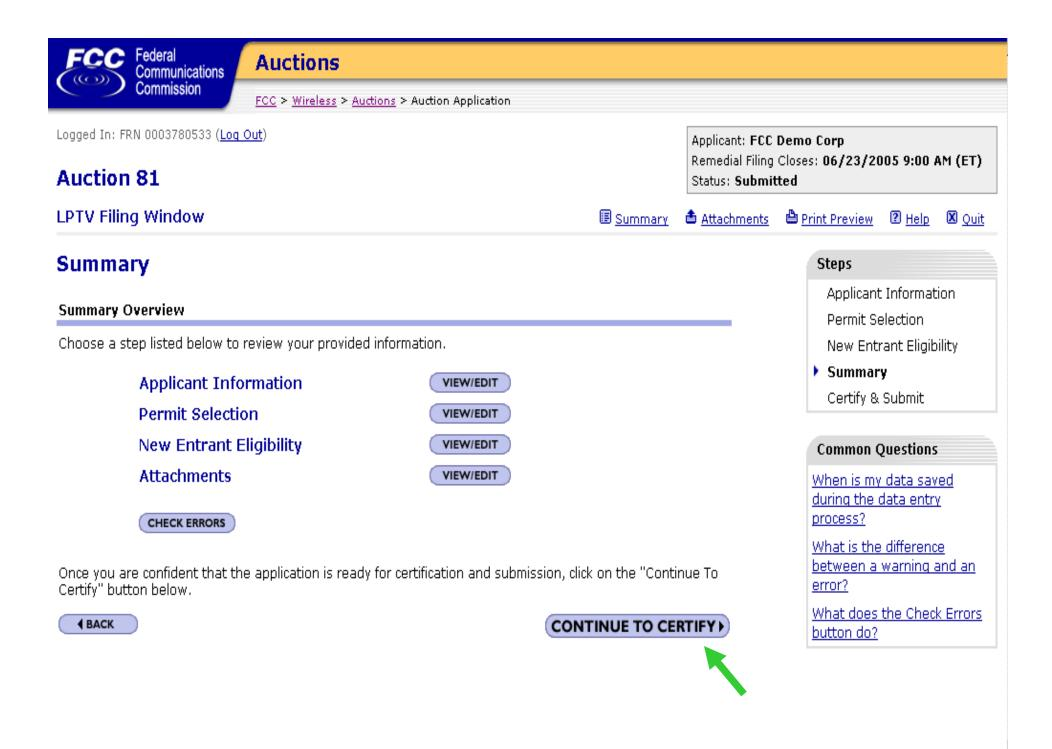
error?

button do?

What does the Check Errors

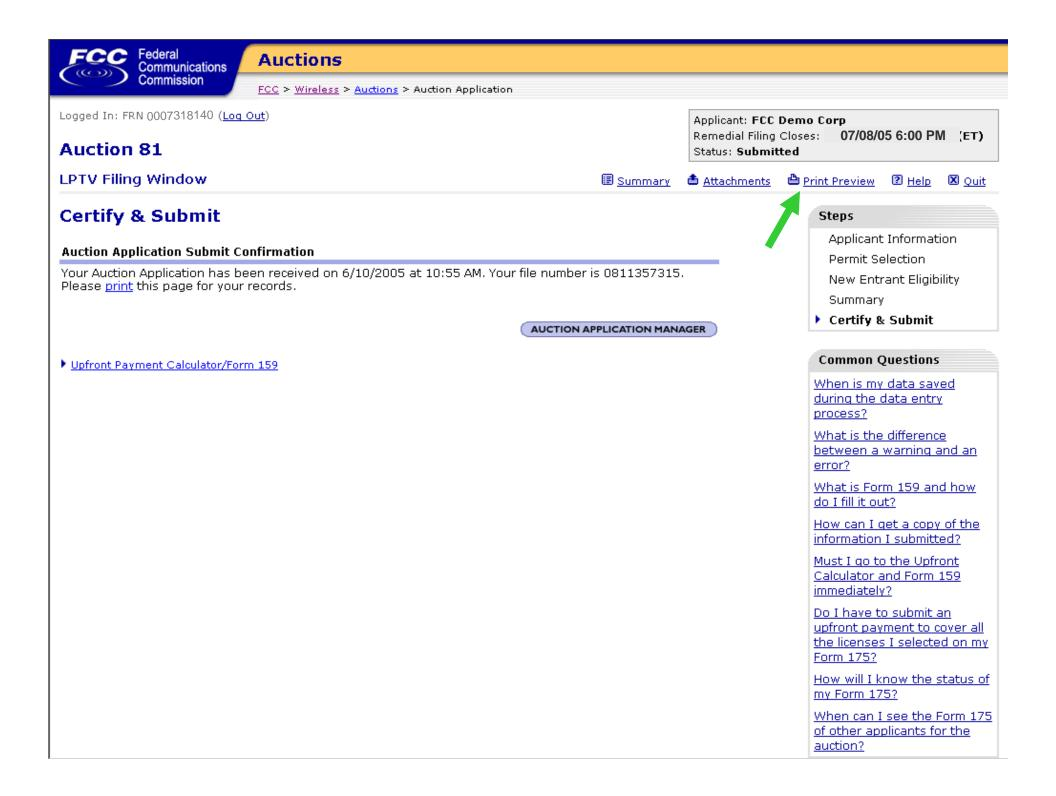
FCC Fede	eral munications	Auctions				
Com Com	mission	FCC > <u>Wireless</u> > <u>Auctions</u> > Au	ction Application			
Logged In: FRN 000	07318140 (<mark>Log (</mark>	<u>Out</u>)			Applicant: FCC	Demo Corp
Auction 81					Remedial Filing Status: Submi t	
						es have been saved but NOT). In order for your changes to take must Certify & Submit your application.
LPTV Filing W	indow			🗉 <u>Summary</u>	📤 <u>Attachments</u>	🖴 <u>Print Preview</u> 🛽 <u>Help</u> 🛛 <u>Quit</u>
Attachmen	its					Steps
View/Edit Att	achments				1	Applicant Information
Attachments				ADD ATTACH	MENT	Permit Selection
You currently ha	ve 1 attachme	nt				New Entrant Eligibility Summary
Туре	Descriptio	חנ	Upload Date			Certify & Submit
Ownership	<u>Ownershi</u>	o report & Bid Credit Info.	8/3/2000, 2:58 PM			
						Common Questions
				RETURN TO SUM	IMARY	When is my data saved during the data entry process?
						<u>What is the difference</u> <u>between a warning and an</u> <u>error?</u>

	unications 💧	Auctions				
Commi	ssion	FCC > <u>Wireless</u> > <u>Auctions</u> >	Auction Application			
Logged In: FRN 00073 Auction 81	318140 (<u>Loq </u>	<u>Out</u>)				Closes: 07/08/05 6:00 PM (ET)
LPTV Filing Win	dow			🗉 <u>Summary</u>	📤 <u>Attachments</u>	🚔 <u>Print Preview</u> 😢 <u>Help</u> 🛛 <u>Quit</u>
Attachments Add Attachment Type: File: Description: * An Attachment may RETURN TO APPLICAT	Other X Drive Revise not be grea	//Revised Ownership ed Ownership ter than 10MB.	Browse	ADD ATTACHM	ENT	Steps Applicant Information Permit Selection New Entrant Eligibility Summary Certify & Submit Certify & Submit Mhen is my data saved during the data entry process?
Current Attachmer		-	Upland Data			<u>What is the difference</u> <u>between a warning and an</u>
Type Ownership	Ownershi	p report & Bid Credit Info.	Upload Date 8/3/2000, 2:58 PM			<u>error?</u> <u>What attachments are</u> <u>required?</u> <u>What are the "Types" of</u> <u>Attachments?</u>



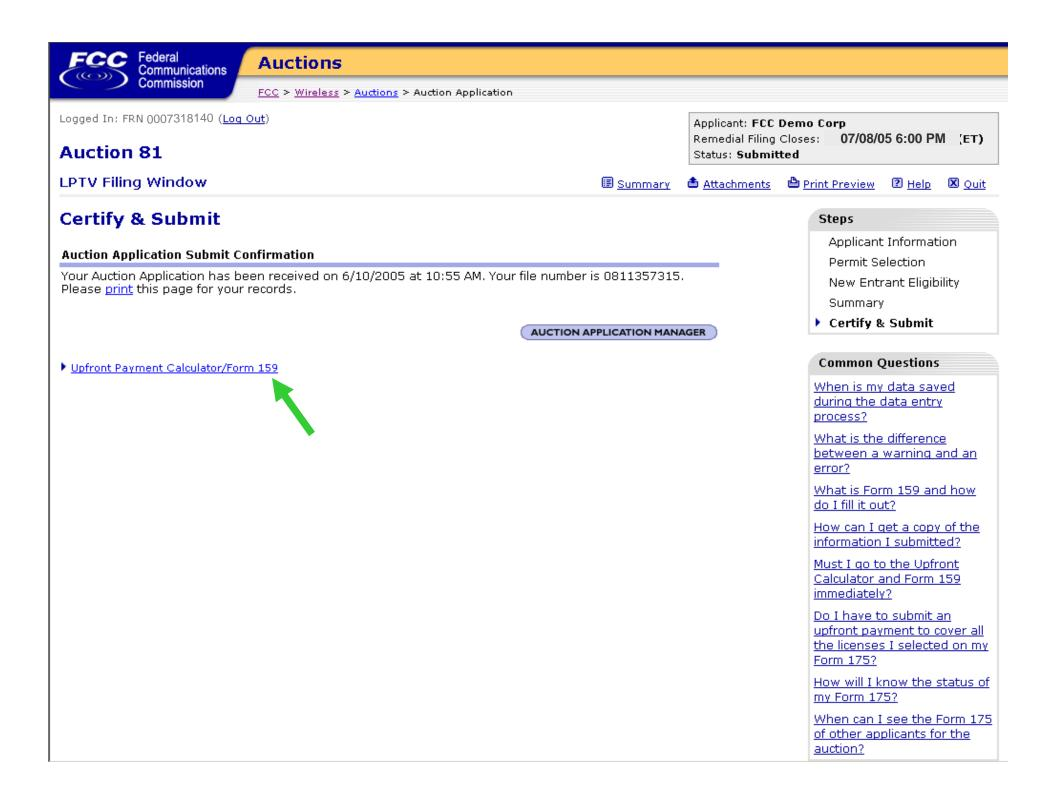
FCC Federal Communications Auctions			
Commission FCC > Wireless > Auctions > Auction App	lication		
Logged In: FRN 0007318140 (<u>Log Out</u>) Auction 81		SUBMITTED	Closes: 07/08/05 6:00 PM (ET)
LPTV Filing Window	🗉 <u>Summary</u>	Attachments	🐣 <u>Print Preview</u> 🛽 <u>Help</u> 🛛 <u>Quit</u>
Certify & Submit			Steps
Former Default, Delinquency Statement By indicating which statement applies and by submitting the applicat	Applicant Information Permit Selection New Entrant Eligibility		
statement under penalty and perjury. An applicant making the secon payment equal to 50 percent more than otherwise would be require	id statement must submit an upfro		Summary
O The applicant, its affiliates, its controlling interests, and the affilia parties are defined by the Commission's rules) have never been	in default on any Commission licen		Certify & Submit
and have never been delinquent on any non-tax debt owed to a			Common Questions
One or more of the applicant, its affiliates, its controlling interest interests (as those parties are defined by the Commission's rule license or have been delinquent on a non-tax debt owed to a Fe	s) have been in default on a Comm	ission	When is my data saved during the data entry process?
▲ BACK	CONTIN	UE	What is the difference between a warning and an error?
			Why must one of the options be selected?
			What if I don't know which of the two options is correct?

FCC Federal Communications	Auctions	
Commission	FCC > <u>Wireless</u> > <u>Auctions</u> > Auction Application	
Logged In: FRN 0007318140 (Log	<u>Out</u>)	Applicant: FCC Demo Corp Remedial Filing Closes: 07/08/05 6:00 PM (ET) Status: Submitted Your changes have been saved but NOT SUBMITTED. In order for your changes to take effect, you must Certify & Submit your application.
LPTV Filing Window		Summary 🖨 Attachments 🗳 Print Preview 😰 Help 🛛 Quit
Certify & Submit		Steps
Certify Auction Application		Applicant Information
By clicking the "Submit" button	below, I certify the following:	Permit Selection New Entrant Eligibility
	, technically, financially, and otherwise qualified pursuant to 30 ommission's Rules and is in compliance with the foreign owner: a Communications Act.	
	al party in interest in this application and that there are no agr ise specified in this application, which provide that someone ot t in the permit.	
	that, if upon Commission inspection, this application is shown ed without further consideration, and certain fees forfeited. Ot	ther penalties <u>What is the difference</u> <u>between a warning and an</u>
not enter into any explicit or im	d in the Commission's Rules, that the applicant has not entere plicit agreements or understandings of any kind with parties n amount to be bid, bidding strategies or the particular permit on r will not bid.	not identified in <u>Is it necessary to read all of</u> the which the <u>these certifications?</u>
(5) that the applicant, or any p to Section 5301 of the Anti-Dru	arty to this application, is not subject to a denial of federal ber Ig Abuse Act of 1988.	Who is authorized to certify? nefits pursuant What if I certify and any of the certifications are false?
	pility is claimed, the applicant is eligible for any special provision able to this auction and consents to audits, as set forth in the (
	II, during the pendency of its application(s), remain in complian oplicable to the permits on which the applicant intends to bid in ations.	
(8) that the applicant is not in on any non-tax debt owed to a	default on any payment for Commission permits and that it is r any federal agency.	hot delinquent <u>After I submit my Form 175</u> automatically submitted to the FCC?
for the permit and/or permits s	erjury, that I am an authorized representative of the above na pecified above, that I have read the instructions and the foreg d things stated in this application, its schedules and attachmer	joing the second s
Signature		
Person Certifying: John	MI Last Suffix	
Signature: John D Doe		
Title: President		
		SUBMIT



FCC Federal			
Communications Auctions			
Commission FCC > Wireless > Auctions	> Auction Application		
Logged In: FRN 0007318140 (<u>Log Out</u>)		Applicant: FCC	Demo Corp
Auction 81		Remedial Filing Status: Submit	
LPTV Filing Window	🗉 <u>Summary</u>	Attachments	🗎 <u>Print Preview</u> 🛛 <u>Help</u> 🖾 <u>Quit</u>
Print Preview			Steps
Print Application	Print Attachments		Applicant Information
Print the data you have added to the Auction	Click on a link below to open a PDF to print.		Permit Selection New Entrant Eligibility
Application by selecting from the list below. Click "Continue" to open a printable page.	Ownership - <u>Ownership report & Bid Credit Ir</u>	<u>ifo.</u>	Summary
Applicant Information			Certify & Submit
Permit Selection			
🗖 New Entrant Eligibility			
🗖 Certify & Submit			
🔲 Attachment List			
SELECT ALL			

File Number:	0811357315 Submitted
Status:	Submitted
Date Received:	6/10/2005, 10:55 AM
Applicant Information	
Applicant Name	
Entity Name:	FCC Demo Corp
Jurisdiction of Formation:	
Applicant Legal Classification and Status	
Legal Classification:	Corporation
Applicant Status:	
Applicant Address	
Address Line 1:	123 Auction Ave
Address Line 2:	
City:	Washington
State:	DC
Zip Code:	20554
Responsible Party	
Name:	John Doe
Title:	President
Telephone Number :	(202) 418-0000
Email Address:	fccdemocorp@fcc.gov
Contact Information	
Name:	John Doe
Telephone Number:	(202) 418-0000
Fax Number:	(202) 418-9999
Email Address:	fccdemocorp@fcc.gov
Address Line 1:	123 Auction Ave
Address Line 2:	
City:	Washington
State:	DC
Zip Code:	20554
Authorized Bidders	
Bidder 1:	John Doe



Auctions Communications

FCC > Wireless > Auctions > Auction Application

Logged In: FRN 0007318140 (Log Out)

Commission

Federal

Help

Auction Application Manager Upfront Payment Calculator

Calculating Your Upfront Payment

Applicants are solely responsible for determining the amount of their upfront payment. In most FCC auctions, the amount of the upfront payment determines initial bidding eligibility. The upfront payment calculator may assist applicants in determining an amount. However, regardless of whether they use the upfront payment calcuator, applicants should check their calculations carefully, as there is no provision for increasing a bidder's eligibility after the upfront payment deadline.

The following table lists all available Permits based on selections in your submitted Auction Application. The upfront payment calculator will help you to determine the appropriate upfront payment amount to submit with your Form 159. Use of the upfront payment calculator is always optional; you can type another amount in the Total Upfront Payment field or Total Bidding Units field, if desired. Please refer to the Auction 81 Procedures public notice for a complete explanation of upfront payments and bidding eligibility.

To calculate the total upfront payment amount to submit with your Form 159, do the following:

1. Select all Permits for which you would like to place bids during the auction. The calculator will automatically calculate the total bidding units (maximum eligibility) and upfront payment amount for those Permits.

2. To save the total upfront payment amount and carry it through to Form 159, click the "Carry to 159" button.

Please note that if you selected 1,000 or more Permits, the calculator will not display the list or keep a running total of bidding units. If you have selected 1.000 or more Permits, simply type in the total number of bidding units for which you want to establish your maximum eligibility. The calculator will then automatically calculate the corresponding upfront payment amount.

Available Permits

Item Number	Location	Bidding Units	Upfront Payments
TX-MX157	Alaska-04	1,000	\$1,000
TX-MX240	Alaska-05	1,000	\$1,000
		Total Bidding Units	Total Upfront Payment
			\$
			CARRY TO 159 CLOSE WINDOW
	Number TX-MX157	NumberLocationTX-MX157Alaska-04	NumberLocationBidding UnitsTX-MX157Alaska-041,000TX-MX240Alaska-051,000

Auctions Communications Commission

FCC > Wireless > Auctions > Auction Application

Logged In: FRN 0007318140 (Log Out)

Federal

Help

Auction Application Manager Upfront Payment Calculator

Calculating Your Upfront Payment

Applicants are solely responsible for determining the amount of their upfront payment. In most FCC auctions, the amount of the upfront payment determines initial bidding eligibility. The upfront payment calculator may assist applicants in determining an amount. However, regardless of whether they use the upfront payment calcuator, applicants should check their calculations carefully, as there is no provision for increasing a bidder's eligibility after the upfront payment deadline.

The following table lists all available Permits based on selections in your submitted Auction Application. The upfront payment calculator will help you to determine the appropriate upfront payment amount to submit with your Form 159. Use of the upfront payment calculator is always optional; you can type another amount in the Total Upfront Payment field or Total Bidding Units field, if desired. Please refer to the Auction 81 Procedures public notice for a complete explanation of upfront payments and bidding eligibility.

To calculate the total upfront payment amount to submit with your Form 159, do the following:

1. Select all Permits for which you would like to place bids during the auction. The calculator will automatically calculate the total bidding units (maximum eligibility) and upfront payment amount for those Permits.

2. To save the total upfront payment amount and carry it through to Form 159, click the "Carry to 159" button.

Please note that if you selected 1,000 or more Permits, the calculator will not display the list or keep a running total of bidding units. If you have selected 1.000 or more Permits, simply type in the total number of bidding units for which you want to establish your maximum eligibility. The calculator will then automatically calculate the corresponding upfront payment amount.

Available Permits

Select (<u>All</u> <u>Clear</u>)	Item Number	Location	Bidding Units	Upfront Payments
	TX-MX157	KASILOF, AK	1,000	\$1,000
	TX-MX240	FAIRBANKS, AK	1,000	\$1,000
			Total Bidding Units	Total Upfront Payment
			2,000	\$2,000
				CARRY TO 159 CLOSE WINDOW



Electronic Form 159

For many filings the Applicant is the Payer. However, if the Payer is a third party, the Payer's FRN will be different from that of the Applicant. Enter the Payer FRN and Password below. If the Payer does not have a valid FRN, you must register online in the <u>FRN Registration System</u> and return to Form 159 to complete payment process.

Please enter your FCC Registration Number (FRN) and Password to continue.

Login				
Payer's FRN:	0007318140			
Password:	•••••			
CONTINUE				

Note: Payer information will be pre-filled from the FRN Registration System database.

To use this Form 159 you must have the Adobe Reader® installed (Version 4.0 or higher). You may download and install the reader now, or learn more from Adobe.



If you have forgotten your FRN or password, call
the FCC help line at (877) 480-3201; TTY (202)
414-1255 for assistance.

Customer Service				
FCC Fees	FCC Web Policies	FCC Home Page		
If you have any questions or concerns please contact your licensing system help desk.				